2011 Media Guide Table of Contents

Contents Table of Contents

2011 Staff Directory	2	Regular Season Individual Records	124
2011 Rochester Rhinos Personnel	3-37	All-Time Vs. Opponents	125-29
Rob Clark	4		
Pat Ercoli	5-6 7	Postseason History	130-153
Bob Lilley	7	1996 Post Season Stats	131
Bill Sedgewick	8	1997 Post Season Stats	132
Billy Andracki	9	1998 Post Season Stats	133
Broadcast Team	10-11	1999 Post Season Stats	134
2011 Numerical Roster	12 13	2000 Post Season Stats	135
2011 Alphabetical Roster Neal Kitson	15	2001 Post Season Stats	136
	14	2002 Post Season Stats	137
Tyler Bellamy	15	2003 Post Season Stats	138
Drew Cost Will Transce	10	2004 Post Season Stats	139
Will Traynor	17	2005 Post Season Stats	140
Alfonso Motagalvan Rich Costanzo	18	2006 Post Season Stats	141
	20	2007 Post Season Stats	142
Anthony Hamilton	20 21	2008 Post Season Stats	143
Tyler Rosenlund	21 22	2009 Post Season Stats	144
Kendall Jagdeosingh Max Ferdinand	22 23	2010 Post Season Stats	145
	25 24	All-Time Postseason Stats	146-50
Frank Alesci	24 25	All-Time Postseason Top 10	151
Troy Roberts Quavas Kirk	23 26	All-Time Postseason Team Records	152
Connor Tobin	20 27	All-Time Postseason Individual Records	153
Kenold Versailles	28		
Brad Stisser	28 29		154 50
Isaac Kissi	29 30	U.S. Open Cup History	154-78
TJ Gore	30	1996 U.S. Open Cup Stats	155
Tony Donatelli	31	1997 U.S. Open Cup Stats	156
Andrew Hoxie	33	1998 U.S. Open Cup Stats	157
Ryan Kenny	34	1999 U.S. Open Cup Stats	158
Michael Tanke	35	2000 U.S. Open Cup Stats	159
JC Banks	36	2001 U.S. Open Cup Stats	160
Joe Marino	37	2002 U.S. Open Cup Stats	161 162
Joe Marino	51	2003 U.S. Open Cup Stats	162
Regular Season History	38-129	2004 U.S. Open Cup Stats 2005 U.S. Open Cup Stats	
1996 Regular Season	39-42	2006 U.S. Open Cup Stats	164 165
1997 Regular Season	43-47	2007 U.S. Open Cup Stats	165
1998 Regular Season	48-53	2008 U.S. Open Cup Stats	167
1999 Regular Season	54-58	2009 U.S. Open Cup Stats	168
2000 Regular Season	59-63	2010 U.S. Open Cup Stats	169
2001 Regular Season	64-68	All-Time U.S. Open Cup Stats	170-75
2002 Regular Season	69-73	All-Time U.S. Open Cup Stats All-Time U.S. Open Cup Top 10	176
2003 Regular Season	74-78	All-Time U.S. Open Cup Records	170
2004 Regular Season	79-83	An-Time 0.5. Open Cup Records	177
2005 Regular Season	84-88	Rhinos Award Winners	179-83
2006 Regular Season	89-93	All-Time Numbers	184
2007 Regular Season	94-98	Attendance Records	185
2008 Regular Season	99-102	Draft History	186
2009 Regular Season	103-107	Media Information	187-89
2010 Regular Season	108-11		107 07
All-Time Regular Season Stats	112-18		
All-Time Regular Season Top 10	119		
Single Season Top 10	120-21		
Regular Season Team Records	122-23		
-			

2011 Rochester Rhinos Staff Directory

Rochester Rhinos Stadium 460 Oak Street - Rochester, NY 14608 Phone: (585) 454-5425 Fax: (585) 454-5453 www.rhinossoccer.com - info@rhinossoccer.com

Owner and CEO President and General Manager Vice President Team Operations Coordinator Finanace

TEAM STAFF

Head Coach Assistant Coach Goalkeeper Coach

COMMUNICATIONS/PUBLIC RELATIONS

Director of Media Relations Director of Video Production Media Relations Assistant Broadcaster Color Analyst Team Photographer

TICKET SALES

Senior Account Executive Account Executive

MARKETING/SPONSORSHIP SALES

Director of Sponsorship Sales & Marketing Sponsorship Services Manager

STADIUM OPERATIONS

Facility Operations

MERCHANDISE

Merchandise Manager

TRAINING STAFF

Head Trainer Medical Staff

Chiropractor

Rhinos Flagship Station Rhinos Television Team Colors Mascot Website Field Dimensions Seating Capacity Visiting Team Hotel

2011 Rochester Raging Rhinos Media Guide

Executive Editor

Rob Clark Pat Ercoli David Cieslinski Shara Chisholm Rosemary Guerra

Bob Lilley Bill Sedgewick Billy Andracki

Eric Trendel John Catalano Greg Stanton Joe Guiliano Mike Kirmse James Kenneth Studios

Rich Randall Sean Maxwell

Christine Ward Jordan Steffan


Carl Palmieri

Valenti Sports

David DiPasquale Dr. John Goldblatt M.D. Dr. Michael Maloney M.D. Dr. Kenneth DeHaven M.D. Dr. Richard Bronstein M.D Dr. Donald Dudley

ESPN 950 AM Time Warner Sports Channel 26 Green, Black, White, Yellow "Rex" the Raging Rhino www.rhinossoccer.com 120x77 yards Rochester Rhinos Stadium 13,500 Strathallan Hotel

Eric Trendel



Rob Clark

Owner/CEO



Entering his fourth season of ownership with the Rhinos, Clark has been instrumental in turning the Rhinos franchise around, both on and off the field. Clark took over one of the most successful soccer franchises in North America on March 20, 2008 on a historic day as Adirondack Sports Club LLC announced their acquisition of the franchise rights for the Greater Rochester Area. In his first year as owner the Rhinos in 2008, the Rhinos fell one game short of the USL-1 Championship game. After a disappointing 2009 season, Clark led a return to prominence during the offseason, beginning with the hiring of Pat Ercoli as the team's third General Manager. Just three weeks later the club announced the hiring of Bob Lilley, one of the USL First Division's most respected managers to lead the club on the field. Those moves resulted in the Rhinos capturing the 2010 Division 2 regular season championship and a trip to the playoffs for the fifteenth consecutive season.

A native of Utica, New York, Clark is responsible for bringing the Rochester Rattlers back to Rochester in 2011. Under Clark's leadership, the Major League Lacrosse franchise will return to action at Sahlen's Stadium this season and will look to regain its status as one of the league's premier teams.

Clark's determination to add events to the schedule at Sahlen's Stadium continued this off-season with the announcement that the Western New York Flash play its home game sin Rochester. The Flash will play in Women's Professional Soccer League (WPS), the premier professional women's league in the world.

Clark is a majority shareholder and board member of Adirondack Bank. Clark has over 15 years of banking experience. He has a Bachelor's Degree in Business Administration and a Master's Degree in Finance from Western New England College. He currently serves as a board member of several charitable organizations, most notably, Camp Ronald McDonald for Special Children, the Mohawk Valley Community College Foundation Board and the Save of The Day Foundation. In addition, Clark owns several commercial real estate properties.

He currently resides in Utica with his wife Kaylee. Clark has two children, Dylan and Olivia Clark.

Pat Ercoli President and General Manager



The Rhinos under Ercoli:A-League Record:139-67-15Playoff Record:24-9-6U.S. Open Cup Record:13-7U.S. Open Cup Qualifying:4-0Can-Am Cup Record:4-1-1

- 1996 A-League Runner-Up
- 1996 U.S. Open Cup Runner-Up
- 1998 Northeast Division Champions
- 1998 Eastern Conference Champions
- 1998 A-League Regular Season Points
- Champions
- 1998 A-League Coach of the Year
- 1998 A-League Champions
- 1999 Northeast Division Champions
- 1999 Eastern Conference Champions
- 1999 A-League Regular Season Points Champions
- 1999 U.S. Open Cup Champions
- 1999 A-League Runner-Up
- 2000 Eastern Conference Champions
- 2000 A-League Champions
- 2001 A-League Champions
- 2002 Northeast Division Champions

After spending the 2010 season in the role of General Manager, Ercoli added the role of team President to his resume. After his hiring in October, 2010 he wasted little time in announcing the hiring of his first Head Coach, Bob Lilley, former skipper in Hershey, Montreal and Vancouver. It was a move that paid immediate dividends, as the club captured the 2010 Division II regular season championship in his first season. In his current position, Ercoli is responsible for the day-to-day operations of the organization is as responsible for helping secure the naming rights for Rochester's multi-use stadium – Sahlen's Stadium.

As Head Coach, Ercoli guided the Rhinos for nine seasons of play. Ercoli, a native of Toronto and no stranger to Rochester soccer fans. Ercoli starred for the Rochester Lancers of the NASL for three seasons (1978-80), where his hard work and tenacious play made him a fan favorite.

As a coach he brought that same philosophy to the Rhinos, and it paid off during the Rhinos' inaugural campaign of **1996**. With the help of Vice President/General Manager Chris Economides, Ercoli assembled an expansion team from scratch. While it took a while for the club to come together, by mid-season the Rhinos were arguably one of the hottest professional teams in North America. Wins over the Tampa Bay Mutiny and the Colorado Rapids of Major League Soccer in the U.S. Open Cup Tournament proved to the soccer world that the Ercoli-led squad was a team to be reckoned with, and trips to both the U.S. Open Cup final and an appearance in the A-League championship game further solidified the Rhinos as a competitive force in only the franchise's first season.

1997, Ercoli's Rhinos shot out of the gates with a 4-0 record and looked poised to continue where they had left off the season before. Fortunes turned, however, and a stream of injuries and roster changes took their toll on Rochester. A highlight of the season for Coach Ercoli was his naming as the Head Coach of the Eastern Conference All-Stars at the A-League All-Star game at Frontier Field on July 15, 1997.

Pat Ercoli

In **1998**, Ercoli's Rhinos began the season 13-0 on their way to a 24-4 regular season record and 6-0 in the playoffs to capture their first A-League championship. Rochester also lead the league in goals scored and goals allowed. A highlight of the season for Coach Ercoli was his being named A-League Coach of the Year. In addition to Ercoli, five Rhinos were honored as All A-League First Team All-Star selections.

The **1999** season saw the Rhinos overcome numerous injuries and a grueling schedule to post a 22-6 regular season record and capture their first U.S. Open Cup championship, as well as a return trip to the A-League finals against Minnesota. In addition, three Rhinos, Mauro Biello, Craig Demmin and Scott Schweitzer were named to the All A-League First Team All-Star squad, while Pat Onstad received second team honors.

Heading into the **2000** season the Rhinos featured what was arguably their best team to date. After beginning the season with a 2-3 record the Rhinos regrouped to post a 17-9-2 record and a second place finish in the Northeast Division. The Rhinos charged through the A-League's second season going 4-0-1 and winning their second A-League championship in three seasons. On their way, the Rhinos placed four players on the A-League's First Team All-Star squad as defenders Scott Schweitzer and Craig Demmin along with midfielder Yari Allnutt and goalkeeper Scott Vallow were selected. Meanwhile midfielders Lenin Steenkamp and Martin Nash earned Second Team honors. In addition, Vallow, a 23-year old first year Rhino led the A-League in goals against average and was named the 2000 A-League goalkeeper of the year.

Rochester finished the **2001** regular season with a 17-6-3 record and 75 points, good for a second place finish in the A-League's Northern Conference. Key midseason acquisitions of midfielder Stoian Mladenov, defender Kalin Bankov and forward Neathan Gibson along with the stellar play of the Rhinos Most Valuable Player Lenin Steenkamp propelled the team through the postseason with a 5-1 record and their third A-League title in four seasons. Ercoli was selected to coach the USL Select Team that toured Portugal during December, 2001.

The **2002** season saw the Rhinos capture their third Northeast Division title with a 17-8-3 record. Two players, Craig Demmin and Lenin Steenkamp earned All A-League honors as Rochester tried for their third straight league title. Rochester knocked off the Montreal Impact in the second round of postseason action, but lost to Richmond in the second leg of the Eastern Conference Finals. They lost in heartbreaking fashion as the Kickers eventually won 9-8 on penalty kicks after the match finished in a scoreless tie.

In **2003** the Rhinos finished with a 15-7-6 mark which was good enough for second place in the Northeast Division. The season saw the return of Doug Miller, the Rhinos all-time leader in scoring, for the first time in three seasons. Miller didn't disappoint, finishing second in the A-League with 38 points and earning team MVP honors. The Rhinos qualifying for the postseason in 2003, for the eighth consecutive season, earning a hard fought win over Montreal in the first round. The Rhinos weren't so lucky however in the next round as they fell in the Eastern Conference Finals for the second year in a row, this time to the Charleston Battery.

In **2004**, Ercoli's last year as Head Coach of the club, the Rhinos finished 15-10-3 in and exited the playoffs in the first round.

Ercoli began his professional soccer career with Toronto Italia (NSL) in 1976 before moving to the Toronto Castors the following season where he won a championship the following season. While playing the next three seasons with the Lancers, Ercoli began playing indoor soccer for the New York Arrows of the MISL; he also spent time playing with Buffalo, Baltimore (where he captured three MISL divisional championships and one league title), and Detroit in the MISL before ending his ten-year professional career with the Cleveland Force.

Since his retirement from the pro game, Ercoli has lived in Rochester with his wife, Karen and his four children (daughters Marybeth and Melissa, sons Ryan and Chris). Prior to joining up with the Rhinos, he ventured into private business and kept active in soccer by coaching youth leagues, and working as an assistant at Finger Lakes Community College and Monroe Community College. He has a USSF "A" Coaching License.

Bob Lilley

Head Coach



Bob Lilley enters his second year as Head Coach of the Rochester Rhinos after leading the club to the Division II regular season championsip in 2010. Prior to Rochester Lilley has made previous stops in Hershey, Montreal and Vancouver where he established himself as one of the top coaches in the league. His first coaching experience was with the Hershey Wildcats in 1997 where he was honored with the Coach of the Year award during his rookie campaign. After experiencing much success, leading the club to the playoffs each year, including a trip to the 2001 USL-1 Championship match, where his Wildcats fell 2-0 to Rochester the club was folded.

On January 23, 2002 he was appointed the new head coach of the Montreal Impact signing on a two year contract. His first season with the Impact, the team finished first in the Northeast Division, and also claimed the Voyageurs Cup. In 2003 he led Montreal to the Eastern Conference title and, the Voyageurs Cup for the second time in a row. And for the second time in his career he wins the A-League Coach of the

Year, becoming the only the third two-time Coach of the Year recipient in league history, following Alan Hinton in 1994, and 1995 and Gavin Wilkinson in 2006 and 2009.

After the 2003 season he left the Impact for personal reasons, eventually signing a two-year deal with the Vancouver Whitecaps on November 1, 2004 becoming the team's first American coach, and the first coach never to have previously played for Vancouver.

He led Vancouver to the playoffs in 2004 but were eliminated in the quarterfinals, but were able to claim the Cascadia Cup. In 2006 he led the Whitecaps to their first North American championship since 1979, when they defeated the Raging Rhinos 3-0 at PAETEC Park becoming the first team in USL First Division history to win the title on the road.

Lilley's tenure as head coach with Vancouver came to an end on September 18, 2007 two days after the Whitecaps were eliminated by the Portland Timbers in the first round of the United Soccer Leagues First Division playoffs^[5]. He was hired by the Detroit Ignition of the Major Indoor Soccer League as their assistant coach afterwards and promoted to head coach on November 6, 2007^[6].

On November 16, 2009 the Rochester Rhinos announced the hiring of Lilley as the club's new head coach.

Billy Sedgewick



Entering his second year as Assistant Coach, Sedgewick;s career in Rochester began as a player when he signed as a free agent on February 24, 1999. Prior to his playing days with the Rhinos the Colorado native played for the Colorado Foxes (1996) and Montreal Impact (1997-98).

After joining Rochester for the 1999 season, Sedgewick would establish himself as one of the fiercest competitors ever to wear the Rhino uniform. In his first season with Rochester, Sedgewick played in 24 games in Rochester's midfield and on defense, helping lead the club to the U.S. Open Cup title that year along with the league finals appearance in Minnesota.

After the loss of Tim Hardy, Sedgewick assumed fulltime starter status on defense, teaming up with Craig Demmin, Scott Schweitzer and Mali Walton to make up one of the league's toughest, and most dominant, back

four's. With Sedgewick helping to anchor a stingy defense the Rhinos would go on to capture the 2000 and 2001 USL-1 Championships. For his efforts he was named to the Rhinos tenth anniversary "Elite Eleven" squad which honored the eleven best players in team history.


His playing career ended in Rochester after the 2005 season. As a Rhino Sedgewick ranks in the top five in games played, starts and minutes played. He retired from the outdoor game in 2006 after a brief stint with the Montreal Impact.

As a player Sedgewick established himself as a leader in the Rochester Community through his charitable work and donations. During his playing career he was honored four times with the club's community service award. In 2004 after befriending a local child who had been stricken with cancer Bill established his "Quarters for Cancer" fund. This fund was a way to raise money by asking people to donate just twenty-five cents each time they attended a Rhinos match. The money raised went directly to benefit children and their families dealing with the challenges of cancer. The "Quarters" fund has gone on to raise thousands of dollars for local families. He also serves on the board of "Alyssa's Angels" an organization that serves to benefit disadvantaged and needy children in the Rochester area.

Upon returning to Rochester in 2010 as an assistant coach, Bill quickly demonstrated his determination to use his celebrity to help others once again. In addition to running "Quarters for Cancer" and organizing the Rhinos community involvement, he has teamed with Heritage Christian Services and the Pieters Family Home to create the G.O.A.L.S (Giving Opportunities to Athletes that Love Soccer) Soccer League. G.O.A.L.S is an opportunity for Rhino players to interact, teach soccer skills and drills, and scrimmage amongst different age groups of developmentally disabled participants. The event includes adults, teens and children of all ages and is followed each time by a casual barbeque at Marina Auto Stadium with friends, family and members of the Rhinos.

Billy Andracki

Goalkeeper Coach



Former Rhino Goalkeeper Billy Andracki returns to the Rhinos for his sixth season as goalkeeper coach. During his tenure as coach, the New Jersey native has worked with one of the top netminders in the league in Scott Vallow while also tutoring some of the most promising young goalkeepers in Tim Melia and Neil Kitson


As a player, Andracki's unselfishness helped push former teammate Pat Onstad who went on to become one of the top goalkeepers in MLS history.

During the Rhinos 1996 inaugural season Andracki's performance against the Tampa Bay Mutiny (MLS) made headlines as the upstart Rhinos shocked the MLS power at Frontier Field.

Andracki, one of the most popular players in franchise history, spent the 1996-2003 seasons between the pipes for the Rhinos. In 2003, Andracki retired as the Rhinos all-time leader in career victories and saves. An "original Rhino", his 55 career wins now rank second all-time behind Scott Vallow, and he also ranks in the team's all-time top ten in games started (103), and minutes played (9,533). In June, 1997 Andracki established a single game mark with 13 saves and also holds the single season record with 151 stops. A member of all-four Rhinos championship teams.

Andracki began his career in 1992 and was named the A-League Goalkeeper of the Year and Rookie of the Year with the Tampa Bay Rowdies. Was also honored with *Soccer Digest*'s 1992 Player of the Year award. He played in the NCAA, A-League and NPSL championships games, all in the span of two years.

Andracki and his wife Kim, reside in Greece, with their son Brandon and daughter Alyssa.



Broadcast Team

JOE GIULIANO Play-by-play Broadcaster



Joe Giuliano enters the 2011 Rhinos soccer season serving in his third year as the "Voice of the Rhinos" taking over play-by-play duties for the Rhinos after having spent the previous eleven seasons as the club's color analyst. In addition, his duties have included hosting the Rhinos pre-game show and nightly postgame call-in show.

During his broadcast career he has also been the host of the "Soccer Report" a weekly call-in show devoted to soccer fans throughout Rochester

In his thirteen previous seasons, Giuliano has been on the broadcast for four USL-1 championship games and one U.S. Open Cup final. Along with his duties as the Rhinos color analyst, he has served as the analyst for the Fox Soccer Channel's USL-1 Game of the Week and in addition has served as the channel's play-by-play voice. The Greece, NY native has also worked as an analyst for

the U.S. Women's National Team. This past off-season also saw him on the call for a pay-perview match between Costa Rica and Argentina.

His broadcast experience took him off the pitch and onto the ice beginning in 2008-09, where he serves as the Rochester Americans (AHL) pre and post game show host as well as intermission host on Time Warner Sports Channel 26.

Giuliano has a bachelor's degree in communications from SUNY Oswego and both a bachelors and masters degree in physical education from SUNY Brockport. He his wife Kristin reside in Greece with their three sons Giorgio, Joey and Jack.

Broadcast Team

MIKE KIRMSE Color Analyst



Entering his second year in the broadcast booth is former Rhino midfielder and defender Mike Kirmse. As a member of the Rhinos from 1997-2001 "Kirmsey" appeared in 102 games for the Green and Gold, scoring six goals and 24 points. Known for his acrobatic "flip throws," his twelve career assists with Rochester still ranks ninth alltime in team history.

During the 1999 season, the Long Island native played an instrumental role in helping the Rhinos to the 1999 U.S. Open Cup championship. During the quarterfinals against the Dallas Burn (MLS) at Frontier Field, Kirmse scored the game-winner in overtime, advancing the club to the semifinal round. In the tournament finals against the Colorado Rapids (MLS) Kirmse's header set up Yari Allnutt's game sealing goal in the 90th minute.

After his career with the Rhinos ended in 2001, he spent two more seasons playing with Syracuse and Virginia Beach.

In addition to his career in the USL, Kirmse also has playing experience in Germany. In 2005 he was inducted into the Clarkson University Sports Hall of Fame.

Numerical Roster

NO	NAME	POS	HGT	WGT	DOB	AGE	LAST CLUB
1	KITSON, Neal	GK	6-1	185	1/6/86	25	ROCHESTER (USSF D2)
2	BELLAMY, Tyler	D	6-2	185	5/17/88	22	ROCHESTER (USSF D2)
3	COST, Drew	М	6-0	170	1/31/89	22	Penn State (NCAA)
4	TRAYNOR, Will	D	6-2	184	2/24/89	22	South Carolina (NCAA)
5	MOTAGALVAN, Alfonso	М	5-11	170	2/11/87	24	ROCHESTER (USSF D2)
6	COSTANZO, Rich	D	5-9	166	2/17/86	25	ROCHESTER (USSF D2)
7	HAMILTON, Anthony	F	6-0	180	8/26/85	25	ROCHESTER (USSF D2)
8	ROSENLUND, Tyler	М	6-0	170	9/13/86	24	ROCHESTER (USSF D2)
9	JAGDEOSINGH, Kendall	F	5-11	175	5/30/86	24	Puerto Rico (USSF D2)
10	FERDINAND, Max	М	5-11	150	11/4/86	24	ROCHESTER (USSF D2)
11	ALESCI, Frank	М	5-11	165	12/12/86	24	Ironbound Express (PDL)
12	ROBERTS, Troy	D	6-0	180	9/18/83	27	ROCHESTER (USSF D2)
13	KIRK, Quavas	D	6-1	185	4/13/88	22	Portland Timbers (USSF D2)
15	TOBIN, Connor	D	6-2	185	2/11/87	24	Nybergsund IL-Trysil (NOR)
16	VERSAILLES, Kenold	М	6-12	180	3/24/84	27	ROCHESTER (USSF D2)
17	STISSER, Brad	М	5-10	170	9/24/86	24	AC St. Louis (USSF D2)
18	KISSI, Isaac	F	6-1	175	5/14/87	23	ROCHESTER (USSF D2)
20	GORE, T.J.	F	6-0	180	9/7/87	23	ROCHESTER (USSF D2)
21	DONATELLI, Tony	М	6-1	175	6/7/84	26	Montreal (USSF D2)
23	HOXIE, Andrew	F	6-4	208	10/8/86	24	ROCHESTER (USSF D2)
25	KENNY, Ryan	GK	6-3	190	9/11/87	24	Sacramento State (NCAA)
27	TANKE, Michael	М	5-8	155	10/18/89	22	Rhode Island (NCAA)
29	BANKS, JC	М	5-8	145	8/24/89	21	University of Wisconsin-GB (NCAA)
31	MARINO, Joe	GK	6-0	195	10/15/88	22	SUNY Brockport (NCAA)

CEO:	Rob Clark	PRO	NUNCIATIONS	
GENERAL MANAGER:	Pat Ercoli	NO. 5	NAME MOTAGALVAN, Alfonso	PRONUNCIATION Mota-GAL-vahn
HEAD COACH:	Bob Lilley	9	JAGDEOSIGNH, Kendall	Jag-DEE-o-sing
ASSISTANT COACH:	Bill Sedgewick	11	ALESCI, Frank	a-LESH-i
ASSISTANT COACH	Billy Andracki	13	KIRK, Quavas	QUAY-vahs
ASSISTANT COACH	Billy Allulacki	16	VERSAILLES, Kenold	ver-SIGH
ATHLETIC TRAINER:	Dave DiPasquale	18	KISSI, Isaac	KISS-ee
		27	TANKE, Michael	TANK-ee

Alphabetical Roster

NO	NAME	POS	HGT	WGT	DOB	AGE	LAST CLUB
11	ALESCI, Frank	М	5-11	165	12/12/86	24	Ironbound Express (PDL)
29	BANKS, JC	М	5-8	145	8/24/89	21	University of Wisconsin-GB (NCAA)
2	BELLAMY, Tyler	D	6-2	185	5/17/88	22	St. Bonaventure Univ. (NCAA)
3	COST, Drew	М	6-0	170	1/31/89	22	Penn State (NCAA)
6	COSTANZO, Rich	D	5-9	166	2/17/86	24	ROCHESTER (USSF D2)
21	DONATELLI, Tony	М	6-1	175	6/7/84	26	Montreal (USSF D2)
10	FERDINAND, Max	М	5-11	150	11/4/86	24	ROCHESTER (USSF D2)
20	GORE, T.J.	F	6-0	180	9/7/87	23	ROCHESTER (USSF D2)
7	HAMILTON, Anthony	F	6-0	180	8/26/85	25	ROCHESTER (USSF D2)
23	HOXIE, Andrew	F	6-4	208	10/8/86	24	ROCHESTER (USSF D2)
9	JAGDEOSINGH, Kendall	F	5-11	175	5/30/86	24	Puerto Rico (USSF D2)
25	KENNY, Ryan	GK	6-3	190	9/11/87	24	Sacramento State (NCAA)
13	KIRK, Quavas	D	6-1	185	4/13/88	22	Portland Timbers (USSF D2)
18	KISSI, Isaac	F	6-1	175	5/14/87	23	ROCHESTER (USSF D2)
1	KITSON, Neal	GK	6-1	185	1/6/86	25	ROCHESTER (USSF D2)
31	MARINO, JOE	GK	6-0	195	10/15/88	21	SUNY Brockport (NCAA)
5	MOTAGALVAN, Alfonso	м	5-11	170	2/11/87	24	ROCHESTER (USSF D2)
12	ROBERTS, Troy	D	6-0	180	9/18/83	27	ROCHESTER (USSF D2)
8	ROSENLUND, Tyler	м	6-0	170	9/13/86	24	ROCHESTER (USSF D2)
17	STISSER, Brad	М	5-10	170	9/24/86	24	AC St. Louis (USSF D2)
15	TOBIN, Connor	D	6-2	185	2/11/87	24	Nybergsund IL-Trysil (NOR)
27	TANKE, Michael	м	5-8	155	10/18/89	22	Rhode Island (NCAA)
4	TRAYNOR, Will	D	6-2	184	2/24/89	22	South Carolina (NCAA)
16	VERSAILLES, Kenold	М	6-12	180	3/24/84	27	ROCHESTER (USSF D2)

CEO:	Rob Clark	PRONUNCIATIONS					
GENERAL MANAGER:	Pat Ercoli	NO. 5	NAME MOTAGALVAN, Alfonso	PRONUNCIATION Mota-GAL-vahn			
HEAD COACH:	Bob Lilley	9	JAGDEOSIGNH, Kendall	Jag-DEE-o-sing			
ASSISTANT COACH:	Bill Sedgewick	11	ALESCI, Frank	a-LESH-i			
ASSISTANT COACH		13	KIRK, Quavas	QUAY-vahs			
	Billy Andracki	16	VERSAILLES, Kenold	ver-SIGH			
ATHLETIC TRAINER :	Dave DiPasquale	18	KISSI, Isaac	KISS-ee			
		27	TANKE, Michael	TANK-ee			



#1 Neal Kitson

Goalkeeper

Height: 6'1'' Weight: 185 lbs. Born: Little Neck, NY DOB: 1/6/86 Hometown: Queens, NY Citizenship: Unites States Last Club: ROCHESTER (USSF D2)

Professional: Spent first season with Rochester in 2010... Recorded team-high nine wins and seven shutouts... Posted a 0.79 goals against average... Shutout the Pittsburgh Riverhounds in his only U.S. Open Cup appearance... Started both playoffs games for Rochester going 1-1 in them... Drafted by Kansas City (MLS) with 42nd pick in 2008.

College: Graduated from St. John's University in 2009. Posted the lowest goals against average in NCAA in 2008 with 0.48... Championship.

High School: Attended Cardozo High School... won PSAL Heisman Wingate Award in 2003... was a Newsday All-City First Team selection in 2003.

Personal: Born on January 6, 1986, in New York, N.Y. ... son of Christopher and Meena Kitson ... has an older brother, Vijay.







Height: 6'2'' Weight: 185 lbs. Born: Hammonton, NJ DOB: 5/17/88 Hometown: Sicklerville, NJ Citizenship: Unites States Last Club: ROCHESTER (USSF D2)

Professional/USL: Signed with Rochester in February 2010... Was named club's Rookie of the Year starting 23 regular season games on defense... Was one of club's most improved players during 2010... Played for Ocean City Barons of Premier Development League from 2008-2009...

College: Attended St. Bonaventure College. Was named to the Atlantic 10 All-conference second team in 2009... was First Team All-Region team in 2009... Selected to University of Buffalo All-Tournament team in 2007.

High School: Attended St. Joseph's High School in New Jersey... named All-South Jersey Second Team in 2005... was two-time All-Cape Atlantic League selection.

Personal: Majored in Sociology.








Defender

Height: 6'0" Weight: 170 Born: West Chester, PA DOB: 1/31/89 Hometown: West Chester, PA Citizenship: United States Last Club: Penn State (NCAA)

Professional/USL: Signed with Rochester in April, 2011... Cost was selected with the 32nd pick of the 2011 MLS Supplemental Draft by Real Salt Lake, but was not offered a contract by the team and was released during pre-season.

College:, Played four years of college soccer at the Pennsylvania State University. At Penn State he was named to the All-Big Ten Freshman Team in 2007, was a two-time All-Big Ten Second Team selection in both 2009 and 2010, and in his senior was a CoSIDA/ESPN Second Team Academic All-District selection and was named to the Wolstein Classic All-Tournament Team.

High School: Attended Henderson High School, played in the Pennsylvania Olympic Development Program, and played club soccer for the Pennsylvania Classics.





Defender

Height: 6'2" Weight: 185 Born: St. Charles, MO DOB: 2/24/89 Hometown: St. Charles, MO Citizenship: United States Last Club: South Carolina (NCAA)


College: He was a four-time Conference USA Academic All-Star while at South Carolina... Was awarded the conference's Commissioner's Academic Medal awarded to student athletes with a cumulative GPA of 3.75 or higher...

Prep: Former member of the Olympic Development Program (ODP) Region II and Missouri state teams ... Twotime team captain and four-year letterwinner at Francis Howell North High School and coach Vince Nowak ... Collected first-team all-state honors in 2005 and 2006 ... Selected all-conference twice and academic all-conference all four years ... Helped team to three district titles (2003, 2004, 2006), two state title sectionals (2003, 2006) and a state title final four (2004) ... Played for the Scott Gallagher Soccer Club and coach Tom Howe ... Team made the USYSA National Finals in 2006 and won the Missouri State Championship



(2003-2007)... Delegate to the MSHSSA Sportsmanship Summit ... Who's Who of American High School Students.

Personal: Was a member of the U-19 Scott Gallagher squad during the summer of 2008 ... Parents are Larry and Peg Traynor ... Brother, Jack, played soccer at Notre Dame ... Was a sport and entertainment management major.





Height: 5'11" Weight: 170 Born: Santa Rosa, CA DOB: 2/11/87 Hometown: Santa Rosa, CA Citizenship: United States Last Club: ROCHESTER (USSF D2)

Professional/USL: Signed with Rhinos in February, 2010... tied for second on team with 28 starts in 2010... registered two assists during regular season play... was honored with Iacivangelo Community Service Award... was a member of the Chivas USA Reserve squad in 2008-2009... played for USL Premier Developmental League's Ventura County Fusion... scored game-winning goal in the 2009 PDL Championship Game.

College: Attended the University of California, Santa Barbara... was named CIF Central Coast Player of the year a s a senior... helped lead UC Santa Barbara to 2006 NCAA Division I championship.

High School: Attended Gilroy High School in Gilroy, California... was two-time NSCAA/adidas All-American... was member of Region IV Olympic Development Team and Super Y-League Select National Team.

Personal: Son of Roberto Motagalvan and Victoria Leon... has four younger sisters, Ariana, Abby, Margarita and Angie and a younger brother Junior... and majored in Chicano studies in college.





#6 Rich Costanzo

Defender

Height: 5'9" Weight: 166 Born: Pittsburgh, PA DOB: 2/17/86 Hometown: Pittsburgh, PA Citizenship: United States Last Club: ROCHESTER (USSF D2)

Professional/USL: Signed with Rhinos in February, 2010... tallied two goals in five points in limited action... appeared 14 games in 2010... began professional career with Minnesota Thunder in 2009.

College: Attended Penn State University before transferring after freshman year to University of Maryland... named Big ten Freshman of the year at Penn State in 2005... helped

Maryland win NCAA Division I Championship with Maryland in 2008. **High School:** Attended Thomas Jefferson High School in Pittsburgh... was two-time NSCAA All-American... was twice named WPIAL Player of the Year. **Personal:** son of Rich and Renee

Costanzo... majored in business in college.





#7 Anthony Hamilton

Forward


Height: 6'0" Weight: 180 Born: Redlands, CA DOB: 8/26/85 Hometown: Grand Terrace, CA Citizenship: United States Last Club: ROCHESTER (USSF D2)

Professional/USL: signed with Rochester in February, 2010... finished second on club with five goals and 11 points during the regular season... added an assist in U.S. Open Cup play and led club

with one goal during the playoffs... is known for his hardworking style of play... was awarded with the Coaches Performance Award in 2010... was drafted by Chivas USA with 31st pick overall in 2007 MLS Supplemental Draft... played for Ventura County Fusion of USL's Premier Development League in 2009... helped lead the Fusion to '09 PDL Championship.

College: Attended University of California, Irvine. **High School:** Two-year letter winner at Colton High School...named Player of the Year by The Sun-San Bernardino County.

Personal: majored in Literary Journalism... brother Adrian ran cross country at Morehouse College.







Midfielder

Height: 6'1" Weight: 170 Born: Vancouver, BC DOB: 9/13/86 Hometown: Vancouver, BC Citizenship: Canadian Last Club: ROCHESTER (USSF D2)

Professional/USL: Signed with Rhinos in March 2010... appeared in 28 matches for Rochester... tallied two goals and none points during regular season... was club's leading scorer during U.S. Open Cup with two goals and four points... signed with Åtvidabergs FF in Swedish Second Tier in 2009... appeared with Toronto FC in April, 2008... scored goal for Toronto FC becoming first

Canadian-born player to scores for Toronto FC... **College:** Attended UC Santa Barabara... played in 2004 Division I Men's College Cup falling to Indiana University on penalties... led UCSB to 2006 Division I National Championship.

Amateur: made first appearance with Canadian National Team in January, 2008... has seen action with U-17 and U-20 teams.

Personal: Son of Bob and Lori Rosenlund... has two younger brothers, Matt and Cole.







Height: 5'11' Weight: 175 Born: Manzanilla, T&T DOB: 5/30/86 Hometown: Manzanilla, T&T Citizenship: Trinidad Last Club: Puerto Rico (USSF D2)


Rhinos: Signed with Rochester on February 17, 2011

Professional/USL: Was a member of the Puerto Rico Islanders from 2007-2010... helped Puerto Rico to the 2008 USL First Division regular season title and a trip to the semi-finals of the 2008-09 CONCACAF Champions League... also helped the Islanders capture the 2010 USSF D2 Pro League championship with a 3-1 win on aggregate over the Carolina RailHawks. **International:** Has international experience as a member of the Trinidadian National U-23 team... as a member of the U-23's, Jagdeosingh participated in the 2007 CONCACAF Gold Cup.

Club: Began his club career with the North East Stars (2004-05, 2007) and Caledonia AIA of the TT Pro League. **Personal:** Full name: Kendall Maurice

Jagdeosingh.







Height: 5'11" Weight: 150 Born: Haiti DOB: 11/4/86 Hometown: Citizenship: Haiti Last Club: ROCHESTER (USSF D2)

Professional/USL: Signed with Rochester in April of 2010... appearaed in nine games scoring a goal and three points... scored first professional goal on June 26 against Puerto Rico... was named MISL Rookie of the Year after 2009-2010 season with Baltimore Blast.
Other Experience: Was a member of the Reading FC Revolution of the NPSL.

High School: Attended Reading High School in PA.





#11 Frank Alesci

Height: 5'11" Weight: 165 Born: Ridgewood, N.Y. DOB: 12/12/86 Hometown: Ridgewood, N.Y. Citizenship: United States Last Club: Ironbound Express (PDL)

Professional/USL: 2010 PDL All-League selection tallying three goals and eight points out of the midfield for the Ironbound Express... spent 2009 with the PDL's Brooklyn Knights.
College: Attended Queens College as a junior and senior...Finished second on the team in goals as a senior...Attended Long Island University as a freshman...Only freshman named First-Team All-Northeast Conference...finished second on the team in goals and led the team in shots and minutes as a freshman...Redshirted sophomore year due to ACL injury.
Prep: Played at La Salle Academy... was standout player for two noted club teams, B.W. Gottschee and Red Storm.

Personal: Son of Jean and Francesco Alesci... Has one younger brother, Christopher... Majored in sports science.








Height: 6'0" Weight: 180 Born: San Jose, CA DOB: 9/18/83 Hometown: San Jose, CA Citizenship: United States Last Club: ROCHESTER (USSF D2)

Captain

Professional/USL: Signed with Rochester in February, 2010... was only player to start and appear in every game for Rochester... scored three goals in 2010... was named Rochester's co-Defender of the Year in 2010 and was selected to the USSF D2 Elite XI squad... Played 2009 season with the Cleveland City Stars (USL-1)... drafted 8th overall by L.A. Galaxy in 2005 MLS SuperDraft ... was a member of L.A. Galaxy's 2005 MLS Cup and U.S. Open Cup Championship Squads.
College: Attended UC Berkeley... was a two-time All-PAC 10 Selection in 2003 and 2004.
High School: Attended Washington High School in California.

Personal: majored in Social Welfare at UCB.





#13 Quavas Kirk

Defender

Height: 6'1" Weight: 185 Born: Aurora, Illinois DOB: 4/13/88 Hometown: Aurora, Illinois Citizenship: United States Last Club: Portland (USSF D2)

Professional/USL: Signed with Rochester in March, 2011... was drafted in the 3rd round (34th overall) of the 2005 MLS SuperDraft by Los Angeles Galaxy... made his MLS debut in 2006, and scored his first professional goal on August 1, 2006 in the Lamar Hunt U.S. Open Cup in a 2-0 fourth-round win over Dallas Roma... on February 15, 2008, Kirk was traded to D.C. United in exchange for the rights to Greg Vanney...scored his first career league goal on August 23, 2008 in a 3-0 DC win over the Colorado Rapids... was waived by D.C. United

in January, 2009... after a brief trial with Seattle Sounders FC, Kirk signed with Minnesota Thunder in February, 2009... made 15 league appearances for the Thunder in 2009 before being released... signed by the Portland Timbers on December 7, 2009.

Youth: Did not play college soccer... joined the U.S. U-17 Residency Program at the IMG Soccer Academy in Bradenton, Florida, before signing a Generation adidas contract in 2005.



International: Was a standout in the United States' under-17 national team, scoring 22 goals in 53 games... played in the 2005 U-17 World Championship, and was expected to play a key role for the U-20 national team in the 2007 FIFA U-20 World Cup but picked up a pre-tournament injury and was excluded from the roster.



#15 Connor Tobin

Height: 6'2" Weight: 175 Born: Fort Collins, CO DOB: 2/11/87 Hometown: Fort Collins, CO Citizenship: United States Last Club: Nybergsund IL-Trysil (NOR)

Professional/USL: Signed with Rochester in February, 2011... played professionally with second division Nybergsund IL-Trysil in Adeccoligen, Norway in 2010... played in 19 games, including 18 starts, playing a total of 1,801 minutes in both league and cup matches while in Norway.
College: Majored in mechanical engineering at Vermont with a 3.74 cumulative GPA... played collegiately from 2005-2008, finishing his career in UVM's top-10 games played (77) list. As one of the nation's top backs, he helped Vermont rank in the top 25 in the nation in team defense during his

final three years. was selected the 2007 America East Men's Scholarship Athlete and named to the 2007 ESPN The Magazine Academic All-District I Second Team... was also selected to the America East Commissioner's Honor Roll each season at Vermont.







Midfielder

Height: 6'2' Weight: 180 Born: Carrefour, Haiti DOB: 3/24/84 Hometown: Carrefour, Haiti Citizenship: Haitian Last Club: ROCHESTER (USSF D2)

Professional/USL: Signed with Rochester on in June, 2010... played in 13 games in Rochester scoring one goal... spent part of the 2010 season with Crystal Palace Baltimore appearing in only one match this season... also has USL experience suiting up for the Vancouver Whitecaps during the 2009 season, appearing in nine games and scoring once.

Club: Played seven years in Division 1 Ligue Haitienne - the top league in Haiti...from 2002 to 2005, Versailles played with Racing Club Haitien, winning the league's Clôture title in 2002. ..from 2006 to 2007, he starred with Roulado Gonaives.

Internatinal/Youth: member of the Haitian national youth system, seeing action in qualifying games for the 2001 FIFA U-17 World Championship in Trinidad and Tobago... participated in the 2003 FIFA World Youth Championship in the United Arab Emirates... played with Haiti's U17, U-20 and U-23 teams he has earned five caps with the Haitian National Team.







Midfield

Height: 5'10" Weight: 170 Born: Livermore, CA DOB: 9/24/86 Hometown: Livermore, CA Citizenship: United States Last Club: AC St. Louis (USSF D2)

Professional/USL: Signed with Rochester in February, 2011... signed his first professional contract in 2010 when he was signed by AC St. Louis of the USSF Division 2 Professional League... made his professional debut on April 17, 2010, in a game against the Austin Aztex...scored his first professional goal on June 12, 2010 in a game against the Puerto Rico Islanders... also played with Colorado Rapids U23's during college and the Real Colorado Foxes in the USL Premier Development League, and was named to the PDL All-Western Conference Team in 2009.

College: Began his college soccer career at Coastal Carolina University before transferring to Loyola Marymount University as a sophomore in 2006.

High School/Prep: attended Highlands Ranch High School, where he captained his team in his senior season, and was named to the Colorado All-State 5A First Team, the Colorado High School Coaches Association Second Team, and the Colorado Second Team All-State squad.





#18 Isaac Kissi

Forward

Height: 6'1" Weight: 175 Born: Brong-Ahafo, Ghana DOB: 5/14/87 Hometown: Accra, Ghana Citizenship: Ghanian Last Club: ROCHESTER (USSF D2)

Professional/USL: Signed with Rochester Rhinos in February, 2010... led team in scoring during the regular season with eight goals and 18 points... was named the Rhinos 2010 Offensive Player of the Year.

College: Attended Dayton University... named to UNCW Courtyard by Marriott All-Tournament Team in 2008... selected to Atlantic 10 All-Championship Team... attended two years at University of Ghana.

High School: Attended Presbyterian Boy's Secondary School and was MVP of the high school team... was high school team captain.

Personal: Son of Samual and Comfort Kissi...has one brother, Stephen and two sisters, Gloria and Henrietta... majored in general studies at Dayton.







Height: 6'0" Weight: 180 Born: Macomb, Michigan DOB: 9/7/87 Hometown: Detroit, Michigan Citizenship: United States Last Club: ROCHESTER (USSF D2)

Professional/USL: Signed with Rochester in April, 2010... appeared in 13 games in 2010...

played for the Michigan Bucks of USL's Premier Development League.

College: Attended the University of Vermont... earned All-Conference First Team honors as freshman and second team honors as sophomore and junior.

High School: Attended Dakota High School in Michigan... was named to the All-State Team during junior and senior seasons... was a finalist for Michigan's Gatorade High School Player of

the Year.. helped lead club team, Vardar, to the Michigan and Midwest Championship in 2005. **Personal:** Son of Timothy and Kyria Gore... majored in education... father was a four-year letter winner as a guard at Michigan State from 1981-84.







Midfielder


Height: 6'1" Weight: 175 Born: Glenside PA DOB: 6/7/84 Hometown: Glenside, PA Citizenship: United States Last Club: Montreal (USSF D2)

Professional/USL: Signed with Rochester in March, 2011... was originally drafted in the third round of the 2006 MLS Supplemental Draft by Houston Dynamo, but was not offered a contract by the team... signed instead with the Vancouver Whitecaps in the USL First Division, and scored two goals and two assists in twenty-four games played in his debut season... scored three goals in four games during the 2006 playoffs, including a goal in Vancouver's 3-0 win over the Rochester Rhinos in the

USL Division One Championship game... was traded to Montreal Impact for Charles Gbeke... helped Montreal earn the 2009 USL Championship, his second in four seasons... signed with San Jose Earthquakes on January 28, 2011... trained with the club for one month before being waived on March 1, 2011, prior to the start of the MLS season... has also seen action with the Ocean City Barons in the USL Premier Development League from 2002 to 2005... was named to the 2005 PDL All-Eastern Conference Team after finishing second in Barons scoring with ten goals and six assists in sixteen games played.

College: Attended Temple University from 2002 to 2005....





Hoxie Forward Height: 6'4" Weight: 208 Born: Enid, OK DOB: 10/8/86 Hometown: Tulsa, OK **Citizenship: United States**

#23 Andrew

Professional/USL: Signed with Rochester in March, 2010... finished tied for second in regular season scoring with 11 points... contributed one goal during the playoffs against Puerto Rico...

was drafted 37th overall by San Jose Earthquakes in 2010 MLS SuperDraft... scored 20 goals in 42 games for Virginia Legacy of USL Premier Development League. **College:** Was four-year player and William and Mary University from 2005-2009... was CAA Player of the Year in 2009... earned All-America honors from 2007-09.

High School: Attended Denbigh Baptist Christian School... was Daily Press Player of the Year as a senior... led team to 2003 VISSA Division II championship... was named National Christian School Athletic Association Player of the Year. Personal: Son of Hal and Kathy Hoxie... father (Hal) was high school coach... has three brothers Aaron, Allen and Austin.







Height: 6'3' Weight: 190 Born: Fresno, CA DOB: 9/11/87 Hometown: Fresno, CA Citizenship: United States Last Club: Sacremento State (NCAA)

Professional/USL: Signed with Rochester in February, 2011... In 2010 he trained with Real Salt Lake after graduating college.


College: ranks third all-time in shutouts (6) and saves (188) for the Hornets while finishing his

collegiate career with the school's fourth best goals against average (1.46).

High School: A 2005 graduate of Buchanan High School in Fresno, Calif...led the Bears to the CIF Division I championship as a sophomore and return appearance in the title game as a junior...helped lead Buchanan to the Tri-City Athletic Conference title, posting a 0.64 goals against average...was a three-time allcounty selection for the Bears and produced a 0.79 goals against average as a senior...played in between the posts for the Cal North ODP squad for three years, helping the team to the finals of the ODP Region IV Tournament...played for the California Odyssey of the USL Super Y-League.

Personal: Majored in business at Sacramento State... son of Jeff and Nina Kenny.







Height: 5'8" Weight: 155 Born: Niles, Michigan DOB: 10/18/89 Hometown: Niles, Michigan Citizenship: United States Last Club: Rhode Island (NCAA)

Professional: Signed with Rochester March 2011...**College**: Attended the University of Rhode Island...Tanke was one of only five players to start in all 18 games his senior year...overall he appeared in 65 games for the Rams during his collegiate career... **High School**: Was a team captain and four-year letterwinner at Niles HS (MI)... Was named to the All-State First Team in 2006... Set school records for career goals (58), career assists (47) and career points (163)... Helped lead Niles to its first District Championship... Was a Region II ODP pool player as well as a four-time Indiana ODP team member and captain... **Personal:** Awarded University of Rhode Island Centennial Scholarship...son of Valerie and John Tanke...has an older brother, Matthew...majored in Nutrition & Dietetics.







Height: 5'8" Weight: 145 Born: Milwaukee, Wisconsin DOB: 8/24/89 Hometown: Milwaukee, Wisconsin Citizenship: United States Last Club: University of Wisconsin-Green Bay (NCAA)

USL/Professional: Signed with Rochester in April, 2011... Was eighth overall selection in the 2010 MLS Supplemental Draft by Toronto FC.

College: Attended the University of Wisconsin-Green Bay... as a senior he finished the season with 12 goals and 30 points which placed him 12th and 13th in the nation respectively... his performance garnered him NSCAA Second Team Great Lakes All-Region honors as well as being named a College Soccer News Third Team All-American... he was also the selected to the All-League First Team... as a junior he was the first studentathlete in Green Bay men's soccer history to be named the Horizon League Player of the Year.



Personal: Banks' father Jimmy earned 35 caps for the U.S. National Team from 1986-91 and represented the United States in the 1990 World Cup.

2011 Rochester Rhinos



#31 Joe Marino

Goalkeeper Height: 6'0" Weight: 195 Born: Rochester, NY DOB: 10/15/88 Hometown: Rochester, NY Citizenship: United States Last Club: SUNY Brockport (NCAA)

Professional: Signed with Rochester March 2011.

College: Marino played collegiately at SUNY Brockport...as a senior posted a 0.61 goals against average in net while recording a 13-2-3 mark...earned Third Team All-American honors as a senior...Marino set a Golden Eagle record by recording 11 shutouts in a single-season...during one stretch he posted eight consecutive shutouts and finished with a 796-minute, seven-second scoreless

streak helping push Brockport to 13th in the nation... He made 18 starts mas a junior in 2009 going 9-6-3 and posting a 0.91 goals against average.

High School: Attended McQuaid Jesuit High School...earned All-Greater Rochester honors. **Personal:** Marino is a Rochester

native...his parents are Joseph and Suzanne Marino...he has one sister, Rachel.



Regular Season History



				Ove	erall		
USL First Division	Pts	GP	W	L	sw	GF	GA
Montreal Impact	55	27	17	6	4	40	18
Colorado Foxes	44	27	14	11	2	55	33
Seattle Sounders	40	27	12	11	4	35	25
Rochester Rhinos	36	27	11	13	3	44	42
Vancouver 86ers	33	27	10	14	3	38	38
New York Fever	21	27	6	18	3	30	30
Atlanta Ruckus	9	27	3	19	0	14	14

Note: Teams earn three points for a regulation or overtime win and one point for a shootout win. Win and loss columns include shootout wins and losses.

1996 A-League Playoff Review

<u>Semifinals:</u> #1 Montreal Impact vs. #4 Rochester Rhinos

Game 1 @ Montreal

Rochester 3, Montreal 2 Game 2 @ Rochester Montreal 3, Rochester 0 Game 3 @ Montreal Rochester 2, Montreal 1 Rochester wins series 2-1

#2 Colorado Foxes vs. #3 Seattle Sounders

Game 1 @ Colorado Seattle 1, Colorado 0 Game 2 @ Seattle Colorado 2, Seattle 0 Game 3 @ Colorado Seattle 3, Colorado 0 Seattle wins series 2-1

<u>Finals:</u>

#3 Seattle Sounders vs. #4 Rochester Rhinos A-League Championship @ Seattle Memorial Stadium Seattle 2, Rochester 0



1996 A-League Honors

A-League Champions: Seattle Sounders Runner-Up: Rochester Rhinos MVP: Wolde Harris – Colorado Foxes Leading goal scorer: Doug Miller – Rochester Rhinos Goalkeeper of the Year: Paolo Ceccarelli – Montreal Impact Rookie of the Year: Wolde Harris – Colorado Foxes Coach of the Year: Lorne Donaldson – Seattle Sounders Defender of the Year: John Limniatis – Montreal Impact Official of the Year: Kevin Skinner

1996 Attendance Totals:

First Team All League:	Home Attendance	G	Total	Avg.
	Rochester	18	179,834	9,991
Goalkeeper:	Montreal	13	63,288	4,868
Paolo Ceccarelli – Montreal Impact	Atlanta	10	43,152	4,315
	Colorado	14	58,803	4,200
Defenders:	Vancouver	11	44,744	4,068
John Limniatis – Montreal Impact	Seattle	15	56,257	3,750
Wade Webber – Seattle Sounders	New York	13	18,826	1,448
Carlos Llamosa – New York Fever	LEAGUE	94	464,904	4,946

Rene Rivas – Rochester Rhinos

Midfielders:

Nick DeSantis – Montreal Impact Martin Nash – Vancouver 86ers Anthony McReath – Colorado Foxes

Forwards:

Wolde Harris – Colorado Foxes Domenic Mobilio – Vancouver 86ers **Doug Miller – Rochester Rhinos**

Leading Scorers	Goa	ls	Assis	ts	Point	s	
Wolde Harris, Col	17		8				
Doug Miller, Roc	18		2		38		
Domenic Mobilio, Van	14		4		32		
Lenin Steenkamp, Roc	9		5		23		
Carsten Siersbeck, Col	7		8		22		
Leading Goalkeepers	GP/GS	MIN	svs	GA	so	GAA	W-L
Paolo Ceccarelli, Mon	26/26	2,340	166	17	13	0.65	17-5
Marcus Hahnemann, Sea	27/27	2,378	120	24	11	0.91	12-11
Trey Harrington, Col	27/27	2,422	116	33	10	1.23	14-11
Paul Dolan, Van	24/24	2,119	132	30	7	1.27	9-13
Billy Andracki, Roc	27/27	2,410	121	40	Z	1.49	11-13

No. NAME PS SIAME PS SIAME PC SIAME C E C E C ATT 10 MILLE, Dorg F 2.1 2.1 1.800 5 1.5 51 57 2.6 1 0 0 0 1 2.3 MARINARO, Hector M 2.3 19 1.786 5 1.5 51 1.4 4 1 3 3 11 DEBRAH, Kofi F 1.8 8 711 4 2 10 1.4 10 1 0 0 1 12 GUTERREZ, Honry M 13 1.302 2.23 2 4 8 2.5 56 0 0 0 0 0 0 13 TANNER, Tormy M 20 20 1.725 2.3 7 2.2 1.9 3 0												CAI	RDS	S	нос	DTOUT
19 MILLER, Doug F 27 23 2.228 18 2 88 71 26 1 0 0 4 23 STEENKAMP, Lentor M 23 19 1.788 4 7 15 51 14 4 1 3 3 0 2 3 21 MARINARO, Heetor M 23 19 1.788 4 7 15 51 14 4 1 3 5 6 RUMS, Rene D 25 25 22 22 3 7 22 19 3 0 2 2 3 1 3 10 48 2 0 <t< td=""><td><u>NO.</u></td><td><u>NAME</u></td><td>POS</td><td>GP</td><td>GS</td><td>MIN</td><td>G</td><td>A</td><td>PTS</td><td><u>SHOTS</u></td><td>FOULS</td><td><u>C</u></td><td>E</td><td></td><td>G</td><td>ATT</td></t<>	<u>NO.</u>	<u>NAME</u>	POS	GP	GS	MIN	G	A	PTS	<u>SHOTS</u>	FOULS	<u>C</u>	E		G	ATT
12 MARINARO, Bector M 23 19 1.788 4 7 16 51 14 4 1 3 5 11 DERRHE, Kon F 18 8 71 4 2 10 14 10 10 0 0 1 7 GUTTERREZ, Henry M 13 13 1,04 3 3 9 26 27 5 0 0 0 8 TANNER, Tommy M 26 28 2,035 1 6 8 9 22 1 0 <td>19</td> <td>MILLER, Doug</td> <td>F</td> <td>27</td> <td>23</td> <td>2,228</td> <td>18</td> <td>2</td> <td>38</td> <td>71</td> <td>26</td> <td>1</td> <td>0</td> <td></td> <td>0</td> <td>4</td>	19	MILLER, Doug	F	27	23	2,228	18	2	38	71	26	1	0		0	4
11 DERRH, Kofi F 18 8 7/11 4 2 10 14 10 1 0 0 1 GUTREZ, Hener M 31 13<	23	STEENKAMP, Lenin	F	21	21	1,890	5	5	15	57	26	3	0		2	3
7 GUTTERKEZ, Henry M 13 13 1.034 3 3 9 26 27 5 0 0 2 8 TANNER, Tommy M 26 26 2.035 1 6 8 25 56 6 0 1 3 12 YOUNG, Paul F 4 2 200 4 0 8 8 2 0 0 0 2 13 TANNER, Tommy M 20 20 1.621 1 1 3 11 45 2 2 4 4 10 McKAY, Yogi M 22 20 1.621 1 1 3 11 10 49 0 1 1 5 SMOTRICH, Yuri D 18 16 1.502 0 1 1 22 2 4 1 1 2 1 1 1 1 1 1 1 2 2 1 1 1 2 2 2 1 1	21	MARINARO, Hector	М	23	19	1,758	4	7	15	51	14	4	1		3	5
6 RIVARS, Rene D 28 25 2.223 2 4 8 25 56 6 0 1 3 12 YOUNG, Paul F 4 2 200 4 0 8 8 2 0 0 0 0 9 KELLY, Danny M 22 200 1,725 2 3 7 22 19 3 0 2 3 11 145 2 2 2 4 14 17 DAUDA, Fuscini F 2.3 21 1,856 0 1 1 0 2.4 1 1 1 5 0 1 1 0	11	DEBRAH, Kofi	F	18	8	711	4	2	10	14	10	1	0		0	1
8 TANNÉR, Tommy M 26 20 4 0 8 9 27 4 0 0 2 12 YOUNG, Paul M 20 20 1,725 2 3 7 22 19 3 0 2 3 10 McKAY, Yori M 22 20 1,621 1 1 3 11 45 2 2 2 4 11 DAUDA, Fuseini F 23 21 1,866 0 1 1 0 24 1 0 1 1 1 3 11 45 10 0	7	GUTIERREZ, Henry	М	13	13	1,034	3	3	9	26	27	5	0		0	2
$\begin{array}{c c c c c c c c c c c c c c c c c c c $	6	RIVAS, Rene	D	25	25	2,223	2	4	8	25	56	6	0		1	3
9 KELLY, Danny M 20 20 1, 22 2 3 7 22 19 3 0 2 3 10 McKAY, Yogi M 22 20 1, 621 1 1 3 11 45 2 2 2 4 17 DAUDA, Fuseini F 23 21 1, 660 0 1 1 0 24 1 0 1 1 5 SMOTRICH, Yuri D 18 16 1,502 0 1 1 0 24 1 0 1 1 2 6 0 1 1 3 1 1 3 0 0 1	8	TANNER, Tommy	М	26	26	2,035	1	6	8	9	27	4	0		0	2
10 McKAY, Yoqf M 22 20 1,621 1 1 3 11 45 2 2 2 4 17 DAUDA, Fuscini F 23 21 1,856 0 1 1 0 49 8 0 1 1 16 KENNELL, Chris D 12 5 663 0 1 1 0 <td< td=""><td>12</td><td>YOUNG, Paul</td><td>F</td><td>4</td><td>2</td><td>200</td><td>4</td><td>0</td><td>8</td><td>8</td><td>2</td><td>0</td><td>0</td><td></td><td>0</td><td>0</td></td<>	12	YOUNG, Paul	F	4	2	200	4	0	8	8	2	0	0		0	0
17 DAUDA, Fusienti F 23 21 1,858 0 1 1 10 49 8 0 1 1 3 18 SMOTRICH, Yuri D 18 16 1,502 0 1 1 0 24 1 0 1 3 16 KENCL, Chris D 12 5 663 0 1 1 22 6 0 1 1 2 1 ANDRACKI, Bill GK 27 27 2,411 0 0 0 1 1 1 0 0 1 1 0 0 0 1 1 0 0 0 1 1 0 0 0 0 1 1 0 0 0 0 1 1 0	9	KELLY, Danny	М	20	20	1,725	2	3	7	22	19	3	0		2	3
17 DAUDA, Fuseriari F 2.3 2.1 1,868 0 1 1 10 49 8 0 1 1 5 SMORTICH, Yuri D 18 16 1,502 0 1 1 0 24 1 0 1 3 16 KENNELL, Chris D 12 5 663 0 1 1 2 6 0 1 1 2 17 SARCKI, Buil GK 27 27 2,411 0 0 0 1 1 1 0 0 0 1 1 1 0 0 0 1 1 0 0 0 1 1 0 0 0 1 1 0 <td>10</td> <td>McKAY, Yoqi</td> <td>М</td> <td>22</td> <td>20</td> <td>1,621</td> <td>1</td> <td>1</td> <td>3</td> <td>11</td> <td>45</td> <td>2</td> <td>2</td> <td></td> <td>2</td> <td>4</td>	10	McKAY, Yoqi	М	22	20	1,621	1	1	3	11	45	2	2		2	4
5 SMOTRICH, Yuri D 18 16 1,502 0 1 1 0 24 1 0 1 3 16 KENNELL, Chris D 12 5 683 0 1 1 5 10 0 0 0 0 1 ANDRACK, Bill GK 27 27 2,411 0 0 0 0 1 1 2 0 <td< td=""><td>17</td><td></td><td>F</td><td>23</td><td>21</td><td>1,856</td><td>0</td><td>1</td><td>1</td><td>10</td><td>49</td><td>8</td><td>0</td><td></td><td>1</td><td>1</td></td<>	17		F	23	21	1,856	0	1	1	10	49	8	0		1	1
16 KENNELL, Chris D 12 5 663 0 1 1 5 10 0 0 0 0 KARIC, Zoran M 6 5 303 0 1 1 22 6 0 1 1 2 1 ANDRACKI, Bill GK 27 2,411 0 0 0 1 21 3 0 0 0 4 MINOTT, Leon D 22 20 1,665 0 0 0 1 21 3 0 0 0 4 MINOTT, Leon D 10 7 540 0 0 0 4 7 1 1 0	5		D	18	16	1,502	0	1	1	0	24	1	0		1	3
KARIC, Zoran M 6 5 303 0 1 1 22 6 0 1 1 2 1 ANDRACKI, Bill GK 27 27 2,411 0 0 0 1 1 1 22 6 0 1 1 2 1 4 MINOTT, Leon D 22 2,01,665 0 0 0 1 21 3 0 0 0 1 RZI, Marco D 10 7 540 0 0 0 4 7 1 0 0 0 1 1 1 0 0 0 1 1 0 <td>16</td> <td></td> <td>D</td> <td>12</td> <td>5</td> <td>663</td> <td>0</td> <td>1</td> <td>1</td> <td>5</td> <td>10</td> <td>0</td> <td>0</td> <td></td> <td>0</td> <td>0</td>	16		D	12	5	663	0	1	1	5	10	0	0		0	0
1 ANDRACKI, Bill GK 27 27 2,411 0 0 0 0 1 0 0 1 4 MINOTT, Leon D 22 20 1,665 0 0 0 1 21 3 0 0 0 4 MINOTT, Leon D 10 7 540 0 0 0 4 7 1 1 0 0 WURDAK, Tom M 4 3 273 0 0 0 4 7 1 1 0 0 3 ASHE, Tim D 8 1 144 0 0 0 1 1 0			М	6	5	303	0	1	1	22	6	0	1		1	2
4 MINOTT, Leon D 22 20 1,665 0 0 1 21 3 0 0 0 14 VILLAGRA, Gustavo M 17 15 1,260 0 0 0 17 37 2 0 0 1 RIZI, Marco D 10 7 540 0 0 0 4 7 1 1 0	1		GK	27	27	2.411	0	0	0		0	1	0		0	
14 VILLAGRA, Gustavo M 17 15 1,260 0 0 17 37 2 0 0 1 RIZI, Marco D 10 7 540 0 0 0 4 7 1 1 0 0 WURDAK, Tom M 4 3 273 0 0 0 3 2 0 0 0 1 1 0			-				0						0			
RIZI, Marco D 10 7 540 0 0 4 7 1 1 0 0 WURDAK, Tom M 4 3 273 0 0 0 3 2 0 0 0 0 0 0 0 0 0 0 0 0 0 1 1 0 0 0 1 1 0 0 0 1 1 0 0 0 1 1 0 0 0 1 1 0 <th< td=""><td></td><td></td><td>_</td><td></td><td></td><td>,</td><td>-</td><td></td><td>-</td><td></td><td></td><td>-</td><td>-</td><td></td><td></td><td></td></th<>			_			,	-		-			-	-			
WUEDAK, Torm, ROMANELLO, Gustavo M 4 3 273 0 0 0 3 2 0 1 1 0 0 0 0 0 0 0 0 0 0 0 0 0 0 0 1 1 0			D		-				0		-		1			
ROMANELO, Gustavo F 4 3 215 0 0 4 4 0 0 0 1 3 ASHE, Tim D 8 1 144 0 0 0 3 1 0 0 1 0 0 1 0 0 1 0 0 1 0 0 1 0 0 0 1 0			M				0		0				0			
3 ASHE, Tim D 8 1 144 0 0 0 3 1 0 0 1 20 TOMETSKO, Ken M 1 1 90 0 0 0 1 0						-							-			
20 TOMETSKO, Ken M 1 1 90 0 0 0 1 0 0 0 0 18 HOPFINGER, Carl F 4 1 60 0	3					-	-						-			
18 HOPFINGER, Carl F 4 1 60 0			_	-			-		-				-			
15 ALLEN, Howard F 1 0 26 0 0 1 1 0 0 0 0 0 THOMPSON, Rett GK 1 0 19 0		-					-		-				-			
0 THOMPSON, Rett GK 1 0 19 0																
22 STUART, Darrell F 1 0 10 0			-										-			
15 ERCOLI, Pat M 1 0 7 0 0 0 0 0 0 0 0 0 1 TOTALS 27 27 2,430 44 36 124 328 398 41 3 12 34 NO. GOALKEEPER GP GS MINS GA SVS GAA SO W L FACED SAVES GA W L SHOTS RECORD 1 AMDRACKI, Bill 27 27 2,411 40 120 1.49 7 11 13 37 14 13 3 3 0 THOMPSON, Rett 1 0 19 2 12 1.56 7 11 13 37 14 13 3 3 1 ECORD GP W L SOW SOL SCORING 1st 2.0 10 0 0 0 0 0 0 0 0 0 0 0 0 0 0 0 0 <td></td> <td></td> <td>-</td> <td></td> <td>-</td> <td></td> <td>-</td> <td></td> <td>-</td> <td></td> <td></td> <td></td> <td>-</td> <td></td> <td></td> <td></td>			-		-		-		-				-			
TOTALS 27 27 2,430 44 36 124 328 398 41 3 12 34 NO. GOALKEEPER GP GS MINS GA SVS GAA SO W L FACED SAVES GA W L I ANDRACKI, Bill 27 27 2,411 40 120 1.49 7 11 13 37 14 13 3					-								-			
NO. GOALKEEPER CP GS MINS GA SYS GAA SO W L FACED SHOTS RECORD SAUS L 1 ANDRACKI, Bill 27 27 2,411 40 120 1.49 7 11 13 37 14 13 3 3 0 THOMPSON, Rett 1 0 19 2 1 9.47 0 <td>10</td> <td></td> <td>111</td> <td>-</td> <td>U</td> <td>1</td> <td>Ū</td> <td>U</td> <td>U</td> <td>Ū</td> <td>0</td> <td>Ū</td> <td>U</td> <td></td> <td>Ū</td> <td>1</td>	10		111	-	U	1	Ū	U	U	Ū	0	Ū	U		Ū	1
NO.GOALKEEPER ANDRACKI, BillGP 27GS 27MINS 2,411GA 40SVS 10GAA 120SO 1,49W 7LFACED V 11SAVES 6A 8AVESGA W LL1ANDRACKI, Bill27272,411401201.4971113371413330THOMPSON, Rett1019219.4700000000TEAM TOTALS27272,430421211.567111337141333RHINOSCPWLSOWSOL RHINOSSCORING RHINOS152944RHINOS328OPPONENTS271311333OPPONENTS132942OPPONENTS289RHINOSWHEN: OUPONENTSW-L 27SUBSCORING RHINOS152944RHINOS328RHINOS WHEN: OutshootingW-L 11-7168CORNER KICKS SCORED10Opponent11-71CORNER KICKS SCORED11Opponent1-60PENALITY KICKS SCORED22Leading at Half-Time6-0FENALITY KICKS SCORED270Tied at Half-Time7-8308FOULS372Trailing at Half-Time1-550CAUTIONS32		TOTALS		27	27	2,430	44	36	124	328			-		12	34
NO. GOALKEEPER GP GS MINS GA SVS GAA SO W L FACED SAVES GA W L 1 ANDRACKI, Bill 27 27 2,411 40 120 1.49 7 11 13 37 14 13 3 3 0 THOMPSON, Rett 1 0 19 2 1 9.47 0												ООТ				
1 ANDRACKI, Bill 27 27 2,411 40 120 1.49 7 11 13 37 14 13 3 3 0 THOMPSON, Rett 1 0 19 2 1 9.47 0					~	~~~~		~								
0 THOMPSON, Rett 1 0 19 2 1 9.47 0																
TEAM TOTALS 27 27 2,430 42 121 1.56 7 11 13 37 14 13 3 RECORD GP W L SOW SOL SCORING 1st 2nd TOT SHOTS TOTAL RHINOS 27 11 13 3 3 RHINOS 15 29 44 RHINOS 328 OPPONENTS 27 13 11 3 3 OPPONENTS 13 29 42 OPPONENTS 289 RHINOS WHEN: W-L Example ADDITIONAL STATISTICS OPPONENTS 289 Scoring First Goal 10-2 RHINOS 158 CORNER KICKS 128 Outshooting 11-7 1 CORNER KICKS SCORED 1 0 Opponent 5 4 PENALTY KICKS SCORED 1 2 Shots are Tied 2-0 4 PENALTY KICKS 3 Outshot by Opponent 1-6 0 PENALTY KICKS SCORED 2 Leading at Half-Time 7-8 398 <td< td=""><td></td><td>- ,</td><td></td><td></td><td></td><td></td><td></td><td>-</td><td></td><td></td><td>-</td><td></td><td>-</td><td>-</td><td>-</td><td></td></td<>		- ,						-			-		-	-	-	
RECORDGPWLSOWSOLSCORING1st2ndTOTSHOTSTOTALRHINOS27111333RHINOS152944RHINOS328OPPONENTS27131133OPPONENTS132942OPPONENTS289RHINOS WHEN:W-LADDITIONAL STATISTICSOPPONENTS289Scoring First Goal10-2RHINOSOPPONENTS132942OPPONENTS289Allowing First Goal10-2RHINOSCORNER KICKS128Allowing First Goal4-11158CORNER KICKS128Outshooting11-71CORNER KICKS SCORED1Opponent6204PENALITY KICKS3Outshot by Opponent1-60PENALITY KICKS SCORED2Leading at Half-Time6-062OFFSIDES70Tied at Half-Time7-8398FOULS372Trailing at Half-Time1-550CAUTIONS32	0		-	-			-		-	-			-	-		
RHINOS27111333RHINOS152944RHINOS328OPPONENTS27131133OPPONENTS132942OPPONENTS289RHINOS WHEN:W-LEDDITIONAL STATISTICSScoring First Goal10-2RHINOSCORNER KICKS128Allowing First Goal4-11158CORNER KICKS128Outshooting11-71CORNER KICKS SCORED1Opponent5hots are Tied2-04PENALTY KICKS3Outshot by Opponent1-60PENALTY KICKS SCORED2Leading at Half-Time6-062OFFSIDES70Tied at Half-Time7-8398FOULS372Trailing at Half-Time1-550CAUTIONS32		ILAM IOTALS 2	51 61	2,430	44	121	1.50	1	. 1.	1 13	51 1		13	3	3	
RHINOS27111333RHINOS152944RHINOS328OPPONENTS27131133OPPONENTS132942OPPONENTS289RHINOS WHEN:W-LADDITIONAL STATISTICSScoring First Goal10-2RHINOSCORNER KICKS128Allowing First Goal4-11158CORNER KICKS128Outshooting11-71CORNER KICKS SCORED1Opponent5hots are Tied2-04PENALTY KICKS3Outshot by Opponent1-60PENALTY KICKS SCORED2Leading at Half-Time6-062OFFSIDES70Tied at Half-Time7-8398FOULS372Trailing at Half-Time1-550CAUTIONS32		RECORD GP	W L S	sow s	OL	SCO	RING		1st 2:	nd TOT	SHOT	'S		тот	AL	
OPPONENTS27131133OPPONENTS132942OPPONENTS289RHINOS WHEN:W-LADDITIONAL STATISTICSScoring First Goal10-2RHINOSOPPONENTS0PPONENTSAllowing First Goal4-11158CORNER KICKS128Outshooting11-71CORNER KICKS SCORED1Opponent11-71CORNER KICKS SCORED1Opponent0PENALTY KICKS3Outshot by Opponent1-60PENALTY KICKS SCORED2Leading at Half-Time6-062OFFSIDES70Tied at Half-Time7-8398FOULS372Trailing at Half-Time1-550CAUTIONS32																
RHINOS WHEN:W-LADDITIONAL STATISTICSScoring First Goal10-2RHINOSOPPONENTSAllowing First Goal4-11158CORNER KICKS128Outshooting11-71CORNER KICKS SCORED1Opponent11CORNER KICKS3Outshot by Opponent1-60PENALTY KICKS SCORED2Leading at Half-Time6-062OFFSIDES70Tied at Half-Time7-8398FOULS372Trailing at Half-Time1-550CAUTIONS32								s					ГS			
Scoring First Goal10-2RHINOSOPPONENTSAllowing First Goal4-11158CORNER KICKS128Outshooting11-71CORNER KICKS SCORED1Opponent12-04PENALTY KICKS3Shots are Tied2-04PENALTY KICKS SCORED2Iceading at Half-Time6-062OFFSIDES70Tied at Half-Time7-8398FOULS372Trailing at Half-Time1-550CAUTIONS32																
Allowing First Goal4-11158CORNER KICKS128Outshooting11-71CORNER KICKS SCORED1Opponent11CORNER KICKS SCORED1Shots are Tied2-04PENALTY KICKS3Outshot by Opponent1-60PENALTY KICKS SCORED2Leading at Half-Time6-062OFFSIDES70Tied at Half-Time7-8398FOULS372Trailing at Half-Time1-550CAUTIONS32									<u>AD</u>	DITIONAL	<u>STATISTIC</u>					
Outshooting11-71CORNER KICKS SCORED1OpponentShots are Tied2-04PENALTY KICKS3Outshot by Opponent1-60PENALTY KICKS SCORED2Leading at Half-Time6-062OFFSIDES70Tied at Half-Time7-8398FOULS372Trailing at Half-Time1-550CAUTIONS32							<u>RHIN</u>	<u> </u>				01	PPO	NENT	<u>'S</u>	
Opponent2-04PENALTY KICKS3Shots are Tied2-04PENALTY KICKS3Outshot by Opponent1-60PENALTY KICKS SCORED2Leading at Half-Time6-062OFFSIDES70Tied at Half-Time7-8398FOULS372Trailing at Half-Time1-550CAUTIONS32							158						12	28		
Shots are Tied2-04PENALTY KICKS3Outshot by Opponent1-60PENALTY KICKS SCORED2Leading at Half-Time6-062OFFSIDES70Tied at Half-Time7-8398FOULS372Trailing at Half-Time1-550CAUTIONS32			11-7	2			1		CC	ORNER KICK	S SCORED		-	1		
Outshot by Opponent1-60PENALTY KICKS SCORED2Leading at Half-Time6-062OFFSIDES70Tied at Half-Time7-8398FOULS372Trailing at Half-Time1-550CAUTIONS32																
Leading at Half-Time6-062OFFSIDES70Tied at Half-Time7-8398FOULS372Trailing at Half-Time1-550CAUTIONS32			2-0)			4			PENALTY	KICKS		3	3		
Tied at Half-Time7-8398FOULS372Trailing at Half-Time1-550CAUTIONS32		Outshot by Opponent	1-6	6			0		PE	NALTY KICK	IS SCORED		2	2		
Trailing at Half-Time 1-5 50 CAUTIONS 32		Leading at Half-Time	6-0)			62			OFFSII	DES		7	0		
		Tied at Half-Time	7-8	3			398			FOUI	lS					
6 EJECTIONS 4		Trailing at Half-Time	1-5	5			50						3	32		
							6			EJECTIO	ONS		4	4		

								ATT.
GAME	DATE	OPPONENT	SCORE	<u>W/L</u>	RECORD	GOALIE	GOAL SCORERS	
1	5/10	NEW YORK FEVER	1-1	L-SO	0-1	Andracki	Kelly	5,834
2	5/31	SEATTLE SOUNDERS	1-1	L-SO	0-2	Andracki	Marinaro	5,261
3	6/9	@ Montreal Impact	0-2	\mathbf{L}	0-3	Andracki	None	5,344
4	6/15	MONTREAL IMPACT	0-0	L-SO	0-4	Andracki	None	5,038
5	6/21	VANCOUVER 86'ers	3-2	W	1-4	Andracki	Debrah, McKay,	4,594
							Marinaro	
6	6/27	@ Colorado Foxes	0-6	L	1-5	Andracki/Thomp	None	1,176
						son		
7	6/29	@ Seattle Sounders	0-1	\mathbf{L}	1-6	Andracki	None	3,462
8	7/5	@ Vancouver 86'ers	2-3	\mathbf{L}	1-7	Andracki	Steenkamp, Miller	5,172
9	7/7	@ Atlanta Ruckus	1-1	W-SO	2-7	Andracki	Miller	900
10	7/10	@ Montreal Impact	0-3	L	2-8	Andracki	None	5,342
11	7/12	MONTREAL IMPACT	3-2	W	3-8	Andracki	Miller (3)	14,717
12	7/19	NEW YORK FEVER	2-0	W	4-8	Andracki	Miller, Kelly	9,983
13	7/26	ATLANTA RUCKUS	3-1	W	5-8	Andracki	Miller (3)	12,331
14	8/3	SEATTLE SOUNDERS	2-1	W	6-8	Andracki	Miller, Debrah	13,142
15	8/7	VANCOUVER 86'ers	1-2	L	6-9	Andracki	Debrah	9,821
16	8/10	New York Fever @	2-2	W-SO	7-9	Andracki	Streenkamp, Miller	7,126
		Roch						
17	8/14	@ Seattle Sounders	0-2	L	7-10	Andracki	None	2,587
18	8/16	@ Vancouver 86'ers	1-0	W	8-10	Andracki	Steenkamp	4,093
19	8/18	O Colorado Foxes O	2-5	\mathbf{L}	8-11	Andracki	Debrah, Miller	3,879
20	8/21	COLORADO FOXES	0-0	W-SO	9-11	Andracki	None	11,196
21	8/25	NEW YORK FEVER	3-2	W	10-11	Andracki	Gutierrez, Rivas, Miller	10,664
22	8/30	ATLANTA RUCKUS	8-2	W	11-11	Andracki	Miller (3), Tanner,	11,311
							Young, Steenkamp,	
							Rivas, Gutierrez,	
23	9/1	@ Atlanta Ruckus	4-0	W	12-11	Andracki	Young (3), Miller	926
24	9/4	@ Montreal Impact	1-2	L	12-12	Andracki	Gutierrez	3,987
25	9/11	MONTREAL IMPACT	1-0	w	13-12	Andracki	Steenkamp	8,128
26	9/13	COLORADO FOXES	0-1	L	13-13	Andracki	None	12,249
27	9/14	vs NY Fever @	3-0	W	14-13	Andracki	Marinaro (2), Miller	2,645
		Hershev						

Hershey 14 HOME GAMES PLAYED: Total - 134,269 - Avg - 9,591

13 ROAD GAMES PLAYED: Total 43,994 - Avg: 3,384

RHINOS VS. THE A-LEAGUE												
		I	RECORI)					SHC	OTOUT		
TEAM	GP	HOME	ROAD	<u>TOTA</u>	PTS	G	GA	HOM	ROAD	TOTAL	GF	GA
				<u>L</u>		F		<u>E</u>				
ATLANTA	4	2-0	2-0	4-0	10	16	4	0-0	1-0	1-0	3	2
COLORADO	4	1-1	0-2	1-3	1	2	12	1-0	0-0	1-0	2	1
MONTREAL	6	2-1	0-3	2-4	6	5	9	0-1	0-0	0-1	1	2
NEW YORK	5	2-1	2-0	4-1	10	11	5	0-1	1-0	1-1	4	4
SEATTLE	4	1-1	0-2	1-3	3	3	5	0-1	0-0	0-1	3	4
VANCOUVER	4	1-1	1-1	2-2	6	7	7	0-0	0-0	0-0	0	0
TOTALS	27	9-5	5-8	14-13	36	44	42	1-3	2-0	3-3	13	13
			RHIN	JOS REC	ord B	Y TH	Œ					
MONTH	GP	<u>W-L</u>	<u>P</u>	<u>rs</u>		\mathbf{D}	<u>AY</u>		<u>GP</u>	<u>W-L (SOV</u>	<u>V)</u> <u>F</u>	PTS
MAY	2	0-2	()		M	ONDAY		0	0-0		0
JUNE	5	1-4	3	3		TU	ESDAY		0	0-0		0
JULY	6	4-2	1	0		W	EDNESI	DAY	6	2-4		4
AUGUST	9	6-3	1	4		TH	IURSDA	Y	1	0-1		0
SEPTEMBER	5	3-2	ę)		FR	IDAY		10	6-4		18
TOTALS	27	14-13	3	6		SA	TURDA	Y	5	3-2		7
						SU	NDAY		5	3-2		7
						TC	OTALS		27	14-13	;	36

Pacific Division	Pts	GP	w	L	sw	SL	GF	GA
California Jaguars	52	28	18	10	1	0	48	34
Seattle Sounders	50	28	18	10	2	3	42	19
Colorado Foxes	46	28	16	12	11	2	49	46
Vancouver 86ers	46	28	16	12	1	1	50	29
Orange County Zodiac	31	28	11	17	1	0	35	62
El Paso Patriots	18	28	8	20	3	3	30	50
Central Division	Pts	GP	W	L	SW	SL	GF	GA
New Orleans Riverboat Gamblers	42	28	16	12	3	2	45	42
Nashville Metros	37	28	17	11	7	2	42	34
Milwaukee Rampage	36	28	14	14	3	2	33	36
Orlando Sundogs	36	28	12	16	0	4	39	40
Minnesota Thunder	35	28	13	15	2	5	22	30
Atlanta Ruckus	30	28	12	16	3	1	39	48
Northeast Division	Pts	GP	w	L	sw	SL	GF	GA
Montreal Impact	61	28	21	7	1	1	58	19
Long Island Rough Riders	42	28	16	12	3	2	44	36
Rochester Rhinos	42	28	14	14	0	5	56	47
Toronto Lynx	38	28	14	14	2	0	44	43
Connecticut Wolves	28	28	12	16	4	1	31	45
Worcester Wildfire	19	28	7	21	1	2	26	61
Atlantic Division	Dta	GP	w	L	sw	SL	GF	GA
	Pts	1						
Hershey Wildcats	55	28	19	9	1	1	56	33
Carolina Dynamo	50	28	18	10	2	2	63	33
Richmond Kickers	45	28	15	13	0	2	41	35
Charleston Battery	32	28	12	16	2	3	39	50
Raleigh Flyers	28	28	12	16	4	3	34	52
Jacksonville Cyclones	13	28	5	23	1	1	28	73

Note: Teams earn three points for a regulation or overtime win and one point for a shootout win. Win and loss columns include shootout wins and losses.

1997 A-League Playoff Review

Division Semifinals

9/3/97 Rochester 0-0 Long Island Long Island wins shootout, 4-3

9/6/97 Long Island 1-1 Rochester Long Island wins shootout, 3-1 **Atlanta advance on 2-0 series win**

9/5/97 Toronto 1-2 Montreal 9/7/97 Montreal 4-0 Toronto Montreal advance on 2-0 series win

9/5/97 Charleston 1-1 Hershey Hershey wins shootout, 3-1 9/7/97 Hershey 1-1 Charleston Charleston wins shootout, 1-0 Series tied 1 game apiece MG Hershey 0-0 Charleston Charleston advance on 4-2 mini-game shootout win

9/5/97 Richmond 1-2 Carolina 9/6/97 Carolina 1-4 Richmond Series tied 1 game apiece MG Carolina 0-0 Richmond Carolina advance on 3-2 mini-game shootout win

9/4/97 Nashville 1-2 Milwaukee 9/7/97 Milwaukee 3-0 Nashville **Milwaukee advance on 2-0 series win**

9/4/97 Orlando 1-2 New Orleans 9/7/97 New Orleans 6-2 Orlando **New Orleans advance on 2-0 series win**

9/4/97 Colorado 0-3 Seattle 9/6/97 Seattle 2-0 Colorado Seattle advance on 2-0 series win

9/5/97 Vancouver 4-1 California 9/7/97 California 2-2 Vancouver Vancouver win shootout, 2-1 **Vancouver advance on 2-0 series win** **Division Finals**

9/12/97 Long Island 2-1 Montreal 9/14/97 Montreal 2-0 Long Island Series tied 1 game apiece MG Montreal 0-0 Long Island Long Island advance on 4-1 mini-game shootout win

9/11/97 Charleston 3-3 Carolina Charleston win shootout, 4-3 9/14/97 Carolina 2-1 Charleston Series tied 1 game apiece MG Carolina 1-0 Charleston Carolina advance on mini-game win

9/12/97 Milwaukee 2-1* New Orleans 9/14/97 New Orleans 3-4 Milwaukee Milwaukee advance on 2-0 series win

9/12/97 Vancouver 3-0 Seattle 9/14/97 Seattle 0-0 Vancouver Seattle wins shootout, 1-0 Series tied 1 game apiece MG Seattle 1-1 Vancouver Vancouver advance on 3-1 mini-game shootout win

Conference Finals

9/19/97 Long Island 1-2 Carolina 9/21/97 Carolina 2-0 Long Island **Carolina advance on 2-0 series win**

9/19/97 Milwaukee 3-1 Vancouver 9/21/97 Vancouver 0-0 Milwaukee Milwaukee wins shootout, 3-0 **Milwaukee advance on 2-0 series win**

A-League Championship

9/27/97 Milwaukee 1-1 Carolina Milwaukee win shootout 3-0

1997 A-League Honors

A-League Champions: Milwaukee Rampage Runner-Up: Carolina Dynamo MVP: Doug Miller – Rochester Rhinos Leading goal scorer: Doug Miller – Rochester Rhinos Goalkeeper of the Year: Paolo Ceccarelli – Montreal Impact Rookie of the Year: Wolde Harris – Colorado Foxes Coach of the Year: Lorne Donaldson – Seattle Sounders Defender of the Year: John Limniatis – Montreal Impact


<u> 1997 All-League Teams</u>

First Team Dusty Hudock, Seattle Sounders John Limnaitis, Montreal Impact Travis Rinker, L.I. Rough Riders Scott Schweitzer, Carolina Dynamo Mark Watson, Seattle Sounders Yari Allnutt, Carolina Dynamo Mauro Biello, Montreal Impact Garret Kusch, Vancouver 86ers Mark Baena, California Jaguars Stern John, N.O. Riverboat Gamblers	Position Goalkeeper Defender Defender Defender Midfielder Midfielder Midfielder Forward	Second Team Paolo Ceccerelli, Montreal Impact Dian Anguelov, Richmond Kickers Don Gramenz, Minnesota Thunder Roberto Rosario, Carolina Dynamo Bill Sedgewick, Montreal Impact Nick DeSantis, Montreal Impact Domenic Mobilio, Vancouver 86ers John Smith, Nashville Metros Mike Gailet, Seattle Sounders Steve Patterson, Colorado Foxes
Stern John, N.O. Riverboat Gamblers Doug Miller, Rochester Rhinos		Steve Patterson, Colorado Foxes Darren Tilley, Montreal Impact

Leading Scorers	Goals	Assists	Points
Doug Miller, Roc	23	5	51
Mark Baena, Cal	20	4	44
Stern John, NO	16	5	37
Steven Patterson, Col	16	3	35
Jamal Mitchell, Nsh	17	0	34
Jimmy Glenn, Roc	13	8	34

Leading Goalkeepers	GP	MIN	svs	GA	SO	GAA	W-L
Dusty Hudock, Cha	28	2,568	113	19	15	0.67	18-10
Paolo Ceccarelli, Mon	27	2,113	131	18	10	0.77	16-6
John Swallen, Min	21	1,950	88	20	8	0.92	11-10
Paul Dolan, Van	22	1,902	73	20	6	0.95	12-9
Kevin Rueda, Cal	26	2,374	102	31	10	1.18	17-9

Home Attendance	G	Total	Avg.
Rochester	14	149,481	10,677
Montreal	14	70,924	5,066
Long Island	14	58,052	4,147
Minnesota	14	53,933	3,852
Vancouver	14	49,812	3,558
Milwaukee	14	44,307	3,165
Hershey	14	43,932	3,138
Seattle	14	40,221	2,873
El Paso	14	38,226	2,730
Carolina	14	36,474	2,605
LEAGUE	336	903,842	2,690



												CARD			OTOUT
<u>NO</u>	NAME	POS	<u>GP</u>	GS	<u>MIN</u>	<u>G</u>	A	<u>PTS</u>	<u>Shot</u>	<u>S FO</u>	<u>ULS</u>	<u>C</u> 1	<u> </u>	<u>G</u>	<u>ATT</u>
19	MILLER, Doug	F	25	22	1,996	23	5	51	78		5	3 1		0	2
18	GLENN, Jimmy	F	28	28	2,287	13	8	34	58		4)	1	5
23	STEENKAMP, Lenin	Μ	21	17	1,400	4	4	12	37		3	2 1		0	0
11	VIGNJEVIC, Nikola	М	21	11	1,194	3	3	9	35		2	1 (1	3
8	TANNER, Tommy	М	20	18	1,433	2	5	9	11		0	5 1		0	2
20	DALIGCON, Nate	М	4	1	182	3	1	7	6		2	0 (0	0
7	GUTIERREZ, Henry	М	17	16	1,384	1	5	7	40		51	5 (1	1
9	MONTEIRO, Darci	М	11	5	604	2	2	6	16		1	6 1		0	0
15	ALAMO, Ezikeil	М	21	6	910	1	3	5	7		7	3 (0	2
6	RIVAS, Rene	M/D	7	7	630	2	0	4	10		7	2 (0	0
5	VILLAGRA, Gustavo	Μ	20	20	1,807	0	3	3	16		54	7 (-	0	1
12	KIRMSE, Mike	Μ	12	6	686	1	0	2	19		1	1 (-	0	1
16	KENNEL, Chris	D	17	10	1,076	1	0	2	4		3)	0	2
3	HOUSER, Nate	D	21	16	1,400	0	2	2	7		32	5 (3	4
17	DAUDA, Fuseini	D	18	16	1,540	0	2	2	5		4	7 2		0	1
6	WALTON, Mali	D	6	6	670	0	1	1	0		2	1 (0	1
10	McKAY, Yogi	Μ	20	18	1,613	0	1	1	14		8	3 (0	2
27	KOETTERS, Kevin	D	22	20	1,782	0	1	1	10		8	0 (0	3
25	MILLER, Scott	Μ	1	0	6	0	0	0	0		D	0 (0	0
26	MAROJEVIC, Novica	Μ	2	1	57	0	0	0	0		0	0 (0	0
0	THOMPSON, Rett	GK	2	0	59	0	0	0	0		0	0 (0	0
22	STUART, Darrell	F	3	1	71	0	0	0	0		2	1 (0	0
7	STODDARD, Justin	D	5	1	197	0	0	0	1		Z	2 (0	0
13	VUCKOVIC, Bojan	F	4	2	199	0	0	0	8		4	1 (0	1
12	MERCIK, Joe	D	3	2	255	0	0	0	1		2	0 (0	0
14	SMOTRICH, Yuriy	D	16	16	1,408	0	0	0	1		0	1 1		0	1
4	MINOTT, Leon	D	18	15	1,410	0	0	0	4		7	4 (0	0
1	ANDRACKI, Billy	GK	28	28	2,559	0	0	0	0		0	4 (0	0
	TOTALS		28	28	2,618	56	46	158	388	4	76	65 2	Ľ	6	30
											SHO	отоџ			
								-	CORD	SHOTS			-	ORD	
<u>NO</u>	GOALKEEPER	<u>GP</u> <u>GS</u>	<u>MINS</u>	<u>GA</u>	<u>svs</u>	<u>GAA</u>	<u>so</u>	<u>w</u>	<u> </u>	FACE	SAVE	GA	W	L	
		~ ~					•			<u>D</u>	<u>s</u>		•	_	
1	· ·	28 28	2,559	44	151	1.55	6	14		33	8	12	0	5	
0	THOMPSON, Rett	2 0	59	3	4	4.58	0	0		0	0	0	0	0	
		28 28	2,618	47	155	1.62	6	14		33	8	12	0	5	
RECC		Andracki & OW SOI			nared 5 RING		2 nd	<u>OT</u> <u>S</u>) OTS		гота	т.	
<u>KLCC</u>		<u>0w</u> <u>301</u>	<u>י</u>			<u> </u>	<u>4</u>	<u> 01</u> 3	<u>T</u>	51	015	-		-	
RHINC	OS 28 14 14	0 5	1	RHING	วร	26	28	2	0 56	RH	INOS		388		
	NENTS 28 14 14	5 0			NENTS	16	31		5 52		PONE	NTS	393		
0110		0 0		0110		10	01	Ŭ	0 02	01	1 0112		000		
	RHINOS WHEN:	<u>W-L</u>						AD1	DITION	AL STAT	STICS		_		
	Scoring First Goal	13-8				RHIN						<u>OPP</u>	ONEN	<u>its</u>	
	Allowing First Goal	1-6				146				ER KICKS			135		
	Outshooting opponen					113	3			FSIDES			65		
	Shots are Tied	2-1				4				TY KICKS			3		
	Outshot by opponent	4-8				3		PEI		ICKS SCC	RED		2		
	Leading at Half-Time	10-5				476				JULS			426		
	Tied at Half-Time	3-5				65				JTIONS			43		
	Trailing at Half-Time	1-4				7			EJEC	CTIONS			9		

								HOME
GAME	DATE	OPPONENT	SCORE	<u>W/L</u>	RECORD	GOALIE	SCORERS	ATT
1	5/3	@ Hershey Wildcats	3-1	W	1-0	Andracki	Glenn, Steenkamp, Miller	4,376
2	5/9	@ Charleston Battery	2-1	W	2-0	Andracki	Glenn, Monteiro	1,149
3	5/14	@ Jacksonville Cyclones	1-0	W	3-0	Andracki	Rivas	1,759
4	5/16	@ Carolina Dynamo	1-0	W	4-0	Andracki	Glenn	2,008
5	5/19	@ Toronto Lynx	2-3	\mathbf{L}	4-1	Andracki	Glenn, Alamo	1,492
6	5/26	TORONTO LYNX	2-3	L	4-2	Andracki	Steenkamp, Gutierrez	12,153
7	6/1	@ Hershey Wildcats JACKSONVILLE	1-2	L	4-3	Andracki	Glenn Miller (3), Vignjevic ,	1,606
8	6/7	CYCLONES WORCHESTER	5-4 OT	w	5-3	Andracki	Steenkamp Tanner, Miller, Glenn,	8,677
9	6/13	WILDFIRE CONNECTICUT	4-0	w	6-3	Andracki	Montiero	8,504
10	6/15	WOLVES	4-2	W	7-3	Andracki	Miller (2), Glenn, Rivas	9,319
11	6/21	@ Raleigh Flyers	1-2	\mathbf{L}	7-4	Andracki	Miller	1,922
12	6/22	@ Richmond Kickers	3-2	W	8-4	Andracki	Miller (3)	3,021
13	6/25	CAROLINA DYNAMO	3-2	W	9-4	Andracki	Miller, Vignjevic	8,525
14	7/4	MONTREAL IMPACT	1-0 от	W	10-4	Andracki	Miller	10,875
15	7/6	@ Montreal Impact	1-6	\mathbf{L}	10-5	Andracki/Thompson	Vignjevic	4,267
16	7/12	RICHMOND KICKERS @ Long Island Rough	0-1	L	10-6	Andracki		12,857
17	7/16	Riders	1-2 SO	\mathbf{L}	10-7	Andracki	Glenn	3,491
18	7/18	HERSHEY WILDCATS	2-4	L	10-8	Andracki	Miller, Tanner	11,835
19	7/25	@ Toronto Lynx @ Long Island Rough	1-2 SO	L	10-9	Andracki	Glenn	
20	7/27	Riders	1-2	\mathbf{L}	10-10	Andracki	Glenn	3,062
21	8/2	RALEIGH FLYERS CONNECTICUT	1-2 SO	L	10-11	Andracki	Kirmse	9,413
22	8/8	WOLVES CHARLESTON	1-2	L	10-12	Andracki	Miller	10,217
23	8/15	BATTERY MILWAUKEE	1-0	w	11-12	Andracki	Glenn	10,380
24	8/17	RAMPAGE	2-3 SO	L	11-13	Andracki	Miller (2)	5,997
25	8/22	@ Worchester Wildfire	2-3 SO	\mathbf{L}	11-14	Andracki	Glenn, Miller	3,511
26	8/24	@ Connecticut Wolves LONG ISLAND ROUGH	3-1	W	12-14	Andracki	Miller (2), Daligcon Miller (2), Glenn,	2,410
27	8/29	RIDERS	4-0	w	13-14	Andracki/Thompson	Daligcon Kennel, Miller,	13,510
28	8/30	TORONTO LYNX	3-2	w	14-14	Andracki	Daligcon	11,219
	14	Homo Comos Diouad	Uer		longo Totoloj	142 491 Amore Her	ma ##andanaa. 10.240	

14 Home Games Played 14 Road Games Played Home Attendance Totals: 143,481 Road Attendance Totals: 35,562 Average Home Attendance: 10,249 Average Road Attendance: 2,540

RHINOS VS. THE A-LEAGUE

			RECORE	SHOOTOUT								
<u>TEAM</u>	GP	HOME	<u>ROAD</u>	<u>TOTAL</u>	PTS	GF	GA	HOME	ROAD	<u>TOTAL</u>	GF	GA
CAROLINA	2	1-0	1-0	2-0	6	4	2	0-0	0-0	0-0	0	0
CHARLESTON	2	1-0	1-0	2-0	6	3	1	0-0	0-0	0-0	0	0
CONNECTICUT	3	1-1	1-0	2-1	6	8	5	0-0	0-0	0-0	0	0
HERSHEY	3	0-1	1-1	1-2	3	6	6	0-0	0-0	0-0	0	0
JACKSONVILLE	2	1-0	1-0	2-0	6	6	4	0-0	0-0	0-0	0	0
LONG ISLAND	3	1-0	0-2	1-2	3	6	4	0-0	0-1	0-1	2	3
MILWAUKEE	1	0-1	0-0	0-1	0	2	3	0-1	0-0	0-1	2	4
MONTREAL	2	1-0	0-1	1-1	3	2	6	0-0	0-0	0-0	0	0
RALEIGH	2	0-1	0-1	0-2	0	2	4	0-1	0-0	0-1	1	2
RICHMOND	2	0-1	1-0	1-1	3	3	3	0-0	0-0	0-0	0	0
TORONTO	4	1-1	0-2	1-3	3	8	9	0-0	0-1	0-1	0	1
WORCHESTER	2	1-0	0-1	1-1	3	6	2	0-0	0-1	0-1	1	2
TOTALS	28	8-6	6-8	14-14	42	56	49	0-2	0-3	0-5	6	12

Pacific Division	Pts	GP	w	L	sw	SL	GF	GA
San Diego Flash	61	28	21	7	1	1	58	23
Seattle Sounders	52	28	18	10	1	0	63	28
Orange County Zodiac	46	28	16	12	1	3	49	43
Vancouver 86ers	41	28	15	13	2	1	55	42
U.S. Pro-40 Select	31	28	11	17	1	2	45	55
San Francisco Bay Seals	28	28	10	18	1	5	31	47
California Jaguars	18	28	6	22	0	1	32	95
Central Division	Pts	GP	w	L	sw	SL	GF	GA
Nashville Metros	56	28	20	8	2	1	70	31
Minnesota Thunder	51	28	19	9	8	2	47	33
Milwaukee Rampage	49	28	17	11	1	3	61	39
New Orleans Storm	43	28	15	13	1	1	53	50
Cincinnati Riverhawks	33	28	11	17	0	0	48	65
El Paso Patriots	30	28	12	16	3	1	51	54
Albuquerque Geckos	15	28	5	23	0	1	39	100
Northeast Division	Pts	GP	w	L	SW	SL	GF	GA
Rochester Rhinos	70	28	24	4	1	1	72	15
Montreal Impact	47	28	21	7	8	2	47	33
Staten Island Vipers	46	28	16	12	1	1	46	37
Long Island Rough Riders	45	28	17	11	3	1	46	35
Worcester Wildfire	32	28	12	16	2	2	37	50
Toronto Lynx	25	28	9	19	1	2	27	42
Connecticut Wolves	11	28	7	21	5	3	32	57
Atlantic Division	Pts	GP	w	L	sw	SL	GF	GA
Richmond Kickers	57	28	21	7	3	2	48	22
Hershey Wildcats	53	28	19	9	2	1	51	31
Hampton Roads Mariners	46	28	16	12	1	3	44	39
Charleston Battery	34	28	12	16	1	1	37	40
Jacksonville Cyclones	30	28	10	18	0	2	36	53
Atlanta Ruckus	21	28	7	21	0	1	31	67
Raleigh Flyers	15	28	5	23	0	2	31	66

<u>Conference Quarterfinals (Single Game)</u> Eastern

9/12/98 Rochester 3-0 Charleston
9/12/98 Hershey 1-1 Hampton Roads
Hershey advance on shootout win
9/12/98 Montreal 3-1 Staten Island
9/13/98 Richmond 0-0 Long Island
Richmond advance on shootout win

Western

9/12/98 San Diego 4-1 Vancouver 9/12/98 Nashville 2-2 New Orleans New Orleans advance on shootout win 9/12/98 Minnesota 5-1 Milwaukee 9/13/98 Seattle 2-1 Orange County

<u>Conference Semifinals (Two Legs)</u> Eastern

9/17/98 Hershey 0-0 Richmond Hershey wins shootout 9/20/98 Richmond 2-4 Hershey Hershey advance on 2-0 series win

9/20/98 Montreal 2-2 Rochester Rochester wins shootout 9/23/98 Rochester 4-1 Montreal **Rochester advance on 2-0 series win**

Western

9/18/98 Minnesota 2-1 Seattle 9/20/98 Seattle 1-2 Minnesota Minnesota advance on 2-0 series win

9/19/98 San Diego 2-1 New Orleans 9/21/98 New Orleans 3-3 San Diego San Diego wins shootout San Diego advance on 2-0 series win 9/19/98 San Diego 2-1 New Orleans 9/21/98 New Orleans 3-3 San Diego San Diego wins shootout San Diego advance on 2-0 series win

Conference Finals (Two Legs)

9/26/98 Hershey 1-3 Rochester 10/3/98 Rochester 1-0 Hershey Rochester advance on 2-0 series win

9/26/98 Minnesota 2-1 San Diego 9/30/98 San Diego 1-2 Minnesota **Minnesota advance on 2-0 series win**

<u>A-League Championship</u>

10/17/98 Rochester 3-1 Minnesota



1998 A-League Honors

A-League Champions: Rochester Rhinos Runner-Up: Minnesota Thunder MVP: Mark Baena- Seattle Sounders Leading goal scorer: Mark Baena – Seattle Sounders Goalkeeper of the Year: Pat Onstad – Rochester Rhinos Rookie of the Year: Mike Burke – Charleston Battery Coach of the Year: Pat Ercoli – Rochester Rhinos Defender of the Year: Scott Schweitzer – Rochester Rhinos

<u>1998 All-League Teams</u>

First Team Pat Onstad, Rochester Rhinos Scott Schweitzer, Rochester Rhinos Gabe Eastman, Nashville Metros Craig Demmin, Rochester Rhinos John Ball, Staten Island Vipers Yari Allnutt, Rochester Rhinos Mauro Biello, Montreal Impact Lee Tschantret, Hershey Wildcats Amos Magee, Minnesota Thunder Mark Baena, Seattle Sounders	Position Goalkeeper Defender Defender Midfielder Midfielder Midfielder Forward	Second Team Joe Cannon, San Diego Flash Carl Fletcher, Montreal Impact Steve MacDonald, Vancouver 86ers Omin Namazi, Staten Island Vipers Kevin Anderson, Minnesota Thunder Jason Cairns, Cincinnati Riverhawks Antonio Robles, San Diego Flash Kirk Wilson, El Paso Patriots Gary Glasgow, New Orleans Storm Mike Burke, Charleston Battery
Mark Baena, Seattle Sounders	Forward	Mike Burke, Charleston Battery
Darren Tilley, Rochester Rhinos	Forward	Josh Wolff, U.S. Pro-40 Select

Leading Scorers	Goals	Assists	Points
Mark Baena, Sea	24	5	53
Darren Tilley, Roc	21	7	49
Amos Magee, Minn	15	10	40
Kirk Wilson, Elp	15	7	37
Mauro Biello, Mon	11	13	35

Leading Goalkeepers Pat Onstad, Roc	GP 26	MIN 2,362	SVS 68	GA 13	SO 16	GAA 0.50	W-L 22-4
Mike McGinty, Rmd	15	1,330	63	11	6	0.74	9-4
Joe Cannon, SD	28	2,475	141	22	11	0.80	21-7
Alex Deegan, Rmd	14	1,186	65	11	5	0.83	11-3
Dusty Hudock, Cha	28	2,523	142	28	10	1.00	18-10

Home Attendance	G	Total	Avg.
Rochester	16	183,980	11,499
Vancouver	15	62,776	4,185
Montreal	15	60,117	4,008
Hershey	14	53,118	3,794
El Paso	15	55,375	3,692
Minnesota	15	53,146	3,543
Milwaukee	15	47,638	3,176
Long Island	14	43,999	3,143
San Diego	15	46,239	3,083
Seattle	15	43,535	2,902
LEAGUE	92	992,245	2,531

ROCHESTER RAGING RHINOS 1998 REGULAR SEASON

																C	ARDS	SHO	OTOUT
<u>NO</u>	NAME	POS	<u>GP</u>	<u>GS</u>	<u>MIN</u>	<u>G</u>	<u>A</u>	<u>PTS</u>	<u>FG</u>	<u>wg</u>	<u>otg</u>	<u>PKA</u>	<u>PKS</u>	<u>SHT</u>	<u>FOUL</u>	<u>C</u>	<u>E</u>	<u>G</u>	<u>ATT</u>
26	TILLEY, Darren	F	24	21	1,822	21	7	49	9	9	0	1	1	61	30	5	0	0	0
10	ALLNUTT, Yari	Μ	27	26	2,105	14	5	33	4	5	1	1	0	58	44	3	0	0	1
18	GLENN, Jimmy	F	20	18	1,390	10	7	27	5	3	0	0	0	46	9	1	0	0	0
20	DALIGCON, Nate	M	27	6	1,098	6	5	17	2	1	0	0	0	17	16	1	0	0	2
19	MILLER, Doug	F	13	11	1,036	6	1 7	13	2 0	2 0	0 0	1 1	1	39	7	0	0 1	3 0	3 1
23 2	STEENKAMP, Lenin	M D	26 23	25 21	2,147	2 3	2	11 8	0	1	0	0	1 0	61 15	41 14	1 0	1	0	0
ے 13	DaSILVA, Mauro McKAY, Yogi	M	23 28	21 24	1,791 1,881	3 1	2 6	о 8	0	0	0	0	0	15	27	0	0	1	1
12	KIRMSE, Mike	M	23	3	626	2	3	7	0	0	0	0	0	16	8	2	0	0	0
8	TANNER, Tommy	M	22	19	1,605	2	3	7	1	1	Ő	0	Ő	22	29	4	Ő	1	2
27	HARDY, Tim	D	26	26	2,159	1	4	6	1	i	õ	Ő	Ő	6	30	5	1	Ō	0
58	ZAVALA, Carlos	M	8	2	350	1	3	5	0	0	Õ	Ō	Õ	3	3	0	0	Ő	0
9	BRITTON, Mike	D	6	1	175	2	0	4	0	0	0	0	0	5	2	0	0	0	0
3	DEMMIN, Craig	D	27	26	2,417	0	3	3	0	0	0	0	0	0	24	2	1	0	0
4	SCHWEITZER, Scott	D	26	26	2,233	0	3	3	0	0	0	0	0	10	28	2	0	0	0
6	WALTON, Mali	D	24	22	1,906	0	2	2	0	0	0	0	0	5	19	1	0	0	0
25	ONSTAD, Pat	GK	26	26	2,362	0	1	1	0	0	0	0	0	0	1	3	0	0	0
15	ALAMO, Ezikeil	м	12	0	184	0	0	0	0	0	0	0	0	1	4	1	0	0	0
17	DAUDA, Fuseini	D	4	1	171	0	0	0	0	0	0	0	0	3	1	0	0	0	0
22	DOMM, Michael	F	3	1	112	0	0	0	0	0	0	0	0	1	2	0	0	0	0
24	DIETRICH, Kirk	F	4	0	112	0	0	0	0	0	0	0	0	1	2	0	0	0	0
21	MERCIK, Joe	D	2	1	105	0	0	0	0	0	0	0	0	0	0	0	0	0	0
1	ANDRACKI, Billy	GK	1	1	90	0	0	0	0	0	0	0	0	0	0	0	0	0	0
29	FREEMAN, Josh	GK	2	1	106	0	0	0	0	0	0	0	0	0	0	0	0	0	0
	Opposition "Own-Goal		00		0 550	1	~~	004	0.4	00			•	201	241			_	10
	TOTALS		28	28	2,558	72	62	204	24	23	1	4	3	381	341	31	4	5	10
																00	TOUT		
			_						_			ECOF		SHOI			_	RECO	
	NO GOALKEEPER		<u>GP</u>	GS	MIN	GA	5 7	SVS	GAI	A S	<u>io</u> 1	N I	<u>L</u>	<u>FAC</u>	_	Έ	<u>GA</u>	W	<u>L</u>
1											<u> </u>								
1						•							~	D	<u>S</u>		•	•	•
-	1 ANDRACKI, Billy		1	1	90	0		2	0.00)	1	1	0	0	0		0	0	0
-	l ANDRACKI, Billy 25 ONSTAD, Pat		26	1 26	2,362	13		2 68	0.50)) :	1 16 2	1	4	0 9	0 2		5	1	1
-	l ANDRACKI, Billy 25 ONSTAD, Pat 29 FREEMAN, Josh		26 2	1 26 1	2,362 106	13 2	-	2 68 1	0.50 1.70		1 16 2 0	1 (2 - 1 (4 0	0 9 0	0 2 0		5 0	1 0	1 0
-	l ANDRACKI, Billy 25 ONSTAD, Pat		26	1 26	2,362	13	-	2 68	0.50		1 16 2 0	1 (2 (1 (4	0 9	0 2		5	1	1
-	1 ANDRACKI, Billy 25 ONSTAD, Pat 29 FREEMAN, Josh TOTALS	<u>GP W</u>	26 2 28	1 26 1	2,362 106 2,558	13 2	•	2 68 1	0.50 1.70 0.5		1 16 2 0 1 7 2	1 22 1 2 4	4 0 4 <u>TO</u>	0 9 0	0 2 0	5	5 0	1 0	1 0 1
-	1 ANDRACKI, Billy 25 ONSTAD, Pat 29 FREEMAN, Josh TOTALS RHINOS RECORD		26 2 28 7 <u>L</u>	1 26 1 28 <u>SOW</u>	2,362 106 2,558 7 <u>SOL</u>	13 2	<u>SC</u>	2 68 1 71 ORIN	0.50 1.70 0.5)) 3 <u>1</u>	1 16 2 0 17 2 <u>st 2nd</u>	1 (2) 1 (34) 0T	4 0 4 <u>TO</u> <u>T</u>	0 9 0 9	0 2 0 2 <u>SHOTS</u>	-	5 0	1 0 1 TOT 2	1 0 1
-	1 ANDRACKI, Billy 25 ONSTAD, Pat 29 FREEMAN, Josh TOTALS RHINOS RECORD (HOME	16 14	26 2 28 7 L 4 2	1 26 1 28 SOW 0	2,362 106 2,558 <u>7</u> <u>SOL</u> 0	13 2	SC(2 68 1 71 ORIN	0.50 1.70 0.5 3)) 3 1 2 2	1 16 2 0 17 2 <u>st 2nd</u> 9 42	1 22 4 4 0 <u>0</u> 1	4 0 4 <u>TO</u> <u>T</u> 72	0 9 0 9	0 2 0 2 <u>SHOT</u> RHINO	s	5 0 5	1 0 1 TOT 2 381	1 0 1
- - - - -	1 ANDRACKI, Billy 25 ONSTAD, Pat 29 FREEMAN, Josh TOTALS RHINOS RECORD HOME ROAD	16 14 12 9	26 2 28 2 2 8 2 2 8 2 4 2 1	1 26 1 28 SOW 0 1	2,362 106 2,558 <u>7</u> <u>SOL</u> 0 1	13 2	SC(2 68 1 71 ORIN	0.50 1.70 0.5 3)) 3 <u>1</u>	1 16 2 0 17 2 <u>st 2nd</u> 9 42	1 (2) 1 (34) 0T	4 0 4 <u>TO</u> <u>T</u>	0 9 0 9	0 2 0 2 <u>SHOTS</u>	s	5 0 5	1 0 1 TOT 2	1 0 1
- - - - -	1 ANDRACKI, Billy 25 ONSTAD, Pat 29 FREEMAN, Josh TOTALS RHINOS RECORD HOME ROAD	16 14 12 9	26 2 28 7 L 4 2	1 26 1 28 SOW 0	2,362 106 2,558 <u>7</u> <u>SOL</u> 0	13 2	SC(2 68 1 71 ORIN	0.50 1.70 0.5 3)) 3 1 2 2	1 16 2 0 17 2 <u>st 2nd</u> 9 42	1 22 4 4 0 <u>0</u> 1	4 0 4 <u>TO</u> <u>T</u> 72	0 9 0 9	0 2 0 2 <u>SHOT</u> RHINO	s	5 0 5	1 0 1 TOT 2 381	1 0 1
- - - - -	1 ANDRACKI, Billy 25 ONSTAD, Pat 29 FREEMAN, Josh TOTALS RHINOS RECORD HOME ROAD	16 14 12 9	26 2 28 2 2 8 2 2 8 2 4 2 1	1 26 1 28 SOW 0 1 1 1	2,362 106 2,558 <u>7</u> <u>SOL</u> 0 1	13 2	SC(2 68 1 71 ORIN NOS PONE	0.50 1.70 0.5 [G	$\frac{1}{2}$	1 16 2 0 17 2 <u>st 2nd</u> 9 42	1 (2 2 4 1 (2 4 4 OT 1 0	4 0 4 70 <u>T</u> 72 15	0 9 0 9	0 2 0 2 SHOTS RHINO OPPON	s	5 0 5	1 0 1 TOT 2 381	1 0 1
- - - - -	1 ANDRACKI, Billy 25 ONSTAD, Pat 29 FREEMAN, Josh TOTALS HOME ROAD TOTAL RHINOS WHEN: Scoring First Goal	16 14 12 9 28 2 3	26 2 28 7 <u>L</u> 4 2 1 3 3 W-L 23-1	1 26 1 28 SOW 0 1 1 1	2,362 106 2,558 <u>7</u> <u>SOL</u> 0 1	13 2	SC(2 68 1 71 ORIN NOS PONE	0.50 1.70 0.5 IG	$\frac{1}{2}$	1 16 2 0 1 7 2 5 <u>2nd</u> 9 42 9 9	1 (2 2 4 1 (2 4 4 OT 1 0	4 0 4 70 <u>T</u> 72 15	0 9 0 9	0 2 0 2 SHOT S RHINO OPPON ICS	- S NEN	5 0 5 TS	1 0 1 TOT 381 205	1 0 1
- - - - -	1 ANDRACKI, Billy 25 ONSTAD, Pat 29 FREEMAN, Josh TOTALS RHINOS RECORD HOME ROAD TOTAL RHINOS WHEN: Scoring First Goal Allowing First Goal	16 14 12 9 28 23	26 2 28 4 2 1 3 3 W-L 23-1 1-3	1 26 1 28 SOW 0 1 1 1	2,362 106 2,558 <u>7</u> <u>SOL</u> 0 1	13 2	SC(2 68 1 71 ORIN NOS PONE RHI 1	0.50 1.70 0.5 IG INTS	$\frac{1}{2}$	1 16 2 0 17 2 17 2 17 2 17 2 17 2 17 2 17 2 17 2	1 0 2 4 4 0 1	4 0 4 <u>TO</u> 72 15 L ST/	0 9 0 9 9 ATIST CKS	0 2 0 2 SHOT S RHINO OPPON ICS	- S NEN	5 0 5 TS <u>ONET</u> 124	1 0 1 TOT 381 205	1 0 1
- - - - -	1 ANDRACKI, Billy 25 ONSTAD, Pat 29 FREEMAN, Josh TOTALS RHINOS RECORD HOME ROAD TOTAL RHINOS WHEN: Scoring First Goal Allowing First Goal Outshooting oppoint	16 14 12 9 28 23	26 2 28 4 2 1 3 3 W-L 23-1 1-3 20-3	1 26 1 28 SOW 0 1 1 1	2,362 106 2,558 <u>7</u> <u>SOL</u> 0 1	13 2	SC(2 68 1 71 MOS PONE RHI 1 1	0.50 1.70 0.5 IG INTS	$\frac{1}{2}$	1 16 2 0 17 2 17 2 17 2 17 2 17 2 17 2 17 2 17 2	1 0 2 1 4 0 1	4 70 4 72 15 L ST SIDES	0 9 0 9 8 4TIST	0 2 0 2 SHOT S RHINO OPPON ICS	- S NEN	5 0 5 TS <u>ONET</u> 124 62	1 0 1 TOT 381 205	1 0 1
- - - - -	1 ANDRACKI, Billy 25 ONSTAD, Pat 29 FREEMAN, Josh TOTALS RHINOS RECORD HOME ROAD TOTAL RHINOS WHEN: Scoring First Goal Allowing First Goal Outshooting oppor Shots are Tied	16 14 12 9 28 23 1 nent	26 2 28 4 2 1 3 3 W-L 23-1 1-3 20-3 0-0	1 26 1 28 SOW 0 1 1 1	2,362 106 2,558 <u>7</u> <u>SOL</u> 0 1	13 2	SC(2 68 1 71 INOS PONE RHI 1 1	0.50 1.70 0.5 IG INTS	$\frac{1}{2}$	1 16 2 0 1 7 2 1 7 1 1 7 1 1 1 1 1 1 1 1 1 1 1	1 0 2 4 1 0 4 7 1 0 1 0 1 0 1 0 1 0 1 0 1 0 1 0	TO TO T 72 15 L ST ER KIC SIDES FY KIC	0 9 0 9 9 *****************************	0 2 0 2 SHOT S RHINO OPPON ICS	- S NEN	5 0 5 TS 0NET 124 62 0	1 0 1 TOT 381 205	1 0 1
- - - - -	1 ANDRACKI, Billy 25 ONSTAD, Pat 29 FREEMAN, Josh TOTALS RHINOS RECORD HOME ROAD TOTAL RHINOS WHEN: Scoring First Goal Allowing First Goal Outshooting opport Shots are Tied Outshot by opport	16 14 12 9 28 23 1 nent	26 2 28 4 2 1 3 3 W-L 23-1 1-3 20-3 0-0 4-1	1 26 1 28 SOW 0 1 1 1	2,362 106 2,558 <u>7</u> <u>SOL</u> 0 1	13 2	SC(2 68 1 71 INOS PONE RHI 1 1	0.50 1.70 0.5 IG INTS INTS INOS 32 28 4 3	$\frac{1}{2}$	1 16 2 0 1 7 2 1 7 1 1 7 1 1 1 1 1 1 1 1 1 1 1	1 0 2 1 4 1 1 0 1 0 1 0 1 0 1 0 1 0 1 0 1	4 0 4 70 15 15 L ST/ ER KIC SIDES FY KIC FY KIC	0 9 0 9 9 *****************************	0 2 0 2 SHOT S RHINO OPPON ICS	S VEN	5 0 5 TS <u>ONE1</u> 124 62 0 0	1 0 1 TOT 381 205	1 0 1
- - - - -	1 ANDRACKI, Billy 25 ONSTAD, Pat 29 FREEMAN, Josh TOTALS RHINOS RECORD HOME ROAD TOTAL RHINOS WHEN: Scoring First Goal Allowing First Goal Outshooting oppor Shots are Tied Outshot by oppord Leading at Halftim	16 14 12 9 28 23 1 nent	26 2 28 4 2 1 3 3 W-L 23-1 1-3 20-3 0-0 4-1 18-1	1 26 1 28 SOW 0 1 1 1	2,362 106 2,558 <u>7</u> <u>SOL</u> 0 1	13 2	SC(2 68 1 71 INOS PONE RHI 1 1	0.50 1.70 0.53 IG INTS INTS INOS 32 28 4 3 4 3 4 1	$\frac{1}{2}$	1 16 2 0 1 7 2 1 7 1 1 7 1 1 1 1 1 1 1 1 1 1 1	1 0 2 1 1 0 4 1 0 1 1 0 1 0 1 0 1 0 1 0 1 0 1	4 TO T 72 15 L ST ER KIC SIDES FY KIC FY KIC DULS	0 9 0 9 9 SKS CKS CKS	0 2 0 2 SHOT S RHINO OPPON ICS	S VEN	5 0 5 TS DNET 124 62 0 375	1 0 1 TOT 381 205	1 0 1
- - - - -	1 ANDRACKI, Billy 25 ONSTAD, Pat 29 FREEMAN, Josh TOTALS RHINOS RECORD HOME ROAD TOTAL RHINOS WHEN: Scoring First Goal Allowing First Goal Outshooting opport Shots are Tied Outshot by opport	16 14 12 9 28 23 1 nent ent e	26 2 28 4 2 1 3 3 W-L 23-1 1-3 20-3 0-0 4-1	1 26 1 28 SOW 0 1 1 1	2,362 106 2,558 <u>7</u> <u>SOL</u> 0 1	13 2	SC(2 68 1 71 INOS PONE RHI 1 1 3 3	0.50 1.70 0.5 IG INTS INTS INOS 32 28 4 3	$\frac{1}{2}$	1 16 2 0 1 7 2 1 7 1 1 7 1 1 1 1 1 1 1 1 1 1 1	1 0 2 1 1 0 4 1 0 1 1 0 1 0 1 0 1 0 1 0 1 0 1	4 0 4 70 15 15 L ST/ ER KIC SIDES FY KIC FY KIC	0 9 0 9 9 S S S S S	0 2 0 2 SHOT S RHINO OPPON ICS	S VEN	5 0 5 TS <u>ONE1</u> 124 62 0 0	1 0 1 TOT 381 205	1 0 1

ROCHESTER RAGING RHINOS 1998 REGULAR SEASON

<u>GM</u>	DATE	OPPONENT		<u>SCORE</u>	<u>W/L</u>	<u>REC</u>	GOALIE	GOAL SCORERS	<u>ATT</u>
1	5/2	@ Raleigh Flyers		2-1	W	1-0	Onstad	Tilley, Allnutt	853
2	5/8	@ Charleston Battery	У	3-0	w	2-0	Onstad	Allnutt, Miller, Kirmse	1,848
3	5/12	@ Jacksonville Cycle	ones	1-0	W	3-0	Onstad	Tilley	1,050
4	5/16	CONNECTICUT WO	OLVES	2-0	W	4-0	Onstad	Hardy, Miller	13,043
5	5/22	WORCESTER WILL	DFIRE	3-0	w	5-0	Onstad	Allnutt, Miller, DaSilva	10,830
6	5/29	@ Worcester Wildfir	е	3-0	w	6-0	Onstad	Miller (2), Steenkamp	400
7	5/31	@ Connecticut Wolv	es	1-0ot	W	7-0	Onstad	Allnutt	1,994
8	6/5	LONG ISLAND ROU RIDERS	JGH	2-1	w	8-0	Onstad	Allnutt, Tilley	8,307
9	6/7	STATEN ISLAND VI	PERS	1-0	W	9-0	Onstad	Miller	8,483
10	6/14	@ Montreal Impact		1-0	w	10-0	Onstad	Daligcon	2,458
11	6/19	TORONTO LYNX		2-1	W	11-0	Onstad	Glenn, Allnutt	12,152
12	6/21	CALIFORNIA JAGU	ARS	5-0	w	12-0	Onstad	Tanner, McKay, Glenn, Britton, Daligcon	10,880
13	6/25	@ Connecticut Wolv	es	2-1so	w	13-0	Onstad	Conn. Own-Goal, Shootout Win	6,872
14	6/27	@ Long Island Rougl	n Riders	1-2so	\mathbf{L}	13-1	Onstad	Daligcon	3,471
15	7/10	ATLANTA RUCKUS		4-0	W	14-1	Andracki	Glenn(2), Tilley(2)	12,721
16	7/12	STATEN ISLAND VI	PERS	4-1	W	15-1	Onstad	Tilley(2), Allnutt(2)	10,902
17	7/19	@ Toronto Lynx		1-2	\mathbf{L}	15-2	Onstad	Tilley	2,754
18	7/25	MONTREAL IMPA	CT	6-0	w	16-2	Onstad	Glenn(2), Allnutt(2), Tilley, Daligcon	13,427
19	7/30	HERSHEY WILDCA	TS	1-0	W	17-2	Onstad	Glenn	12,672
20	8/1	LONG ISLAND ROU RIDERS	JGH	4-0	w	18-2	Onstad	Tilley, DaSilva, Allnutt, Britton	13,313
21	8/14	HAMPTON ROADS MARINERS		3-0	w	19-2	Onstad	Tilley, Glenn, Zavala	12,452
22	8/16	MONTREAL IMPA	СТ	1-2	L	19-3	Onstad	Tilley	12,061
23	8/21	@ California Jaguars		3-0	w	20-3	Onstad	Tilley, Allnutt, Tanner	1,625
24	8/22	@ San Francisco Bay	Seals	4-0	W	21-3	Onstad	Tilley (3), Daligcon	695
25	8/30	US PRO-40 SELECT		1-2	L	21-4	Onstad	Daligcon	12,311
26	9/1	WORCESTER WILI	OFIRE	7-1	w	22-4	Onstad/Free	Tilley(2), Allnutt(2), DaSilva, Kirmse, Steenkamp	9,190
27	9/4	STATEN ISLAND VI	PERS	2-0	W	23-4	Onstad	Glenn, Tilley	11,236
28	9/6	@ Toronto Lynx		3-2	W	24-4	Freeman	Tilley(2), Glenn	1,957
		E GAMES PLAYED	ATTENDA				183,980	25,977	
	12 ROAD	GAMES PLAYED	AVERAGE	E PER GA	ME:		11,499	2,165	

ROCHESTER RAGING RHINOS 1998 REGULAR SEASON

			Rhino		HE F	{-L	EAG	JE		OTOUT		
	RECORD											
<u>TEAM</u>	GP	<u>HOME</u>	<u>ROAD</u>	<u> TOTA</u>	<u>PTS</u>	<u>G</u>	<u>GA</u>	<u>HOM</u>	<u>ROAD</u>	<u>TOTAL</u>	<u>GF</u>	GA
				L		<u>F</u>		<u>E</u>				
ATLANTA	1	1-0	0-0	1-0	3	4	0	0-0	0-0	0-0	0	0
CALIFORNIA	2	1-0	1-0	2-0	6	8	0	0-0	0-0	0-0	0	0
CHARLESTON	1	0-0	1-0	1-0	3	3	0	0-0	0-0	0-0	0	0
CONNECTICUT	3	1-0	2-0	3-0	7	4	1	0-0	1-0	1-0	3	2
HAMPTON ROADS	1	1-0	0-0	1-0	3	3	0	0-0	0-0	0-0	0	0
HERSHEY	1	1-0	0-0	1-0	3	1	0	0-0	0-0	0-0	0	0
JACKSONVILLE	1	0-0	1-0	1-0	3	1	0	0-0	0-0	0-0	0	0
LONG ISLAND	3	2-0	0-1	2-1	6	7	2	0-0	0-1	0-1	2	3
MONTREAL	3	1-1	1-0	2-1	6	8	2	0-0	0-0	0-0	0	0
RALEIGH	1	0-0	1-0	1-0	3	2	1	0-0	0-0	0-0	0	0
SAN FRANCISCO	1	0-0	1-0	1-0	3	4	0	0-0	0-0	0-0	0	0
STATEN ISLAND	3	3-0	0-0	3-0	9	7	1	0-0	0-0	0-0	0	0
TORONTO	3	1-0	1-1	2-1	6	6	5	0-0	0-0	0-0	0	0
US PRO-40 SELECT	1	0-1	0-0	0-1	0	1	2	0-0	0-0	0-0	0	0
WORCESTER	3	2-0	1-0	3-0	9	13	1	0-0	0-0	0-0	0	0
TOTALS	28	14-2	10-2	24-4	70	72	15	0-0	1-1	1-1	5	5



ROCHESTER RAGING RHINOS 1999 REGULAR SEASON

	1999 N	EGUL			N				
Pacific Division	Pts	GP	w	L	SW	SL	GF	GA	BP
San Diego Flash	90	28	20	8	2	3	65	30	11
Vancouver 86ers	84	28	19	9	2	2	77	31	10
Seattle Sounders	81	28	19	9	3	1	56	36	10
Orange County Zodiac	73	28	17	11	4	3	59	49	10
El Paso Patriots	55	28	12	16	0	2	49	59	6
San Francisco Bay Seals	41	28	9	19	2	4	38	53	5
Team Sacramento	1	28	0	28	0	1	16	91	0
Central Division	Pts	GP	w	L	SW	SL	GF	GA	BP
Minnesota Thunder	88	28	22	6	4	4	57	17	6
U.S. Pro-40 Select	66	28	17	11	2	0	44	46	4
New Orleans Storm	66	28	14	14	0	0	56	61	11
Indiana Blast	55	28	13	15	2	2	43	51	5
Milwaukee Rampage	54	28	13	15	2	1	44	49	5
Tennessee Rhythm	49	28	11	17	2	3	44	52	6
Cincinnati Riverhawks	34	28	Z	21	2	3	45	71	Z
Northeast Division	Pts	GP	w	L	SW	SL	GF	GA	BP
Rochester Rhinos	92	28	22	6	2	1	47	20	7
Staten Island Vipers	82	28	19	9	2	1	52	31	9
Long Island Rough Riders	74	28	18	10	3	0	57	44	8
Pittsburgh Riverhounds	72	28	16	12	1	1	63	43	9
Lehigh Valley Steam	63	28	15	13	2	1	42	44	6
Boston Bulldogs	61	28	12	16	0	5	49	36	8
Toronto Lynx	51	28	12	16	1	3	31	37	2
Connecticut Wolves	34	28	7	21	0	1	32	68	5
Atlantic Division	Pts	GP	w	L	sw	SL	GF	GA	BP
Hershey Wildcats	75	28	17	11	2	1	54	33	10
Richmond Kickers	69	28	17	11	3	1	51	44	6
Charleston Battery	68	28	15	13	1	4	50	34	6
Atlanta Silverbacks	62	28	15	13	3	2	43	39	6
Jacksonville Cyclones	59	28	13	15	1	1	51	61	9
Hampton Roads Mariners	57	28	15	13	5	2	46	40	5
Raleigh Capital Express	47	28	11	17	2	2	32	50	5
5 1 1									

ROCHESTER RAGING RHINOS 1999 REGULAR SEASON

Conference Quarterfinals (Single Game)

Eastern

9/10/99Rochester2-1Lehigh Valley9/11/99Staten Island3-2* Richmond9/11/99Hershey3-2Charleston9/11/99Long Island3-4Pittsburgh

Western

9/10/99 San Diego 3-1 El Paso 9/10/99 Vancouver 1-3 US Pro-40 9/11/99 Minnesota 4-0 New Orleans 9/11/99 Seattle 6-3 Orange County

<u>Conference Semifinals (Best of Three)</u> Eastern

9/16/99Hershey2-0Staten Island9/18/99Hershey2-0Staten IslandHershey advance on 2-0 series win

9/18/99 Rochester 6-2 Pittsburgh 9/25/99 Pittsburgh 1-0 Rochester 9/28/99 Rochester 2-0 Pittsburgh Rochester advance on 2-1 series win

Western

9/18/99 Minnesota 1-0* US Pro-40 9/20/99 Minnesota 2-0 US Pro-40 Minnesota advance on 2-0 series win

<u>A-League Championship</u>

10/16/99 Minnesota 2-1 Rochester

Western Conference Semifinals cont...

9/18/99 San Diego 6-0 Seattle 9/25/99 Seattle 0-1 San Diego San Diego advance on 2-0 series win

Conference Finals (Best of Three)

10/3/99 Hershey 2-1 Rochester 10/9/99 Rochester 1-0 Hershey 10/11/99 Rochester 3-1 Hershey Rochester advance on 2-1 series win

10/2/99 Minnesota 4-1 San Diego 10/7/99 San Diego 1-2 Minnesota **Minnesota advance on 2-0 series win**

A-League Championship

10/16/99 Minnesota 2-1 Rochester

1999 A-League Honors

A-League Champions: Minnesota Thunder Runner-Up: Rochester Rhinos MVP: Digital Takawira - Milwaukee Rampage Leading goal scorer: Mark Baena – Seattle Sounders Goalkeeper of the Year: John Swallen - Minnesota Thunder Rookie of the Year: Greg Simmonds – Hershey Wildcats Coach of the Year: Paul Riley – Long Island Rough Riders Defender of the Year: Scott Schweitzer – Rochester Rhinos



ROCHESTER RAGING RHINOS 1999 Regular Season

<u> 1999 All-League Teams</u>

First Team John Swallen, Minnesota Thunder	Position Goalkeeper	Second Team Pat Onstad, Rochester Rhinos
Scott Schweitzer, Rochester Rhinos	Defender	Jose Vasquez, Orange County Zodiac
Tenywa Bonseu, Pittsburgh Riverhounds	Defender	John Coughlin, Minnesota Thunder
Craig Demmin, Rochester Rhinos	Defender	Gilbert Jean Baptiste, Charleston Battery
Kalin Bankov, Minnesota Thunder	Midfielder	Ian Russell, Seattle Sounders
Carlos Farias, San Diego Flash	Midfielder	John Sulentic, Vancouver 86ers
Mauro Biello, Rochester Rhinos	Midfielder	Marvin Oliver, Staten island Vipers
Mac Cozier, Jacksonville Cyclones	Midfielder	Jamel Mitchell, Hershey Wildcats
Ernest Inneh, Staten Island Vipers	Forward	Paul Conway, Charleston Battery
Mark Baena, Seattle Sounders	Forward	Darko Kolic, Long Island Rough Riders
Niall Thompson, Vancouver 86ers	Forward	Onandi Lowe, Richmond Kickers

Leading Scorers	Goals	Assists	Points	
Niall Thompson, Van	20	7	47	
Mark Baena, Sea	20	6	46	
Eduardo Sebrango, Van	18	10	46	
Darko Kolic, LI	17	9	43	
Steve Patterson	19	4	42	
Goals		Assists		
Mark Baena, Sea	20	John Sul	entic, Van	19
Niall Thompson, Van	20	Justin Ev	rans, Pit	14
Steve Patterson, OC	19	Dan Stel	obins, Mil	12
Ernest Inneh, Sta	18	Muggur	el Dimitru, SD	12
Eduardo Sebrango, Van	18	Eduardo	Sebrango, Van	10

Leading Goalkeepers GP	MIN	SVS	GA	SO	GAA	W-L	
John Swallen, Min	24	2,104	74	13	11	0.56	17-5
Pat Onstad, Roc	21	1,878	62	13	10	0.62	16-5
Kevin Rueda, Sd	17	1,569	58	17	7	0.98	11-6
Peter Pappas, Sta	13	1,153	59	13	4	1.01	7-6
Paul Shepard, Van	18	1,678	59	19	6	1.02	13-5

Home Attendance	G	Total Avg.	
Rochester	16	183,980	11,499
Vancouver	15	62,776	4,185
Montreal	15	60,117	4,008
Hershey	14	53,118	3,794
El Paso	15	55,375	3,692
Minnesota	15	53,146	3,543
Milwaukee	15	47,638	3,176
Long Island	14	43,999	3,143
San Diego	15	46,239	3,083
Seattle	15	43,535	2,902
LEAGUE	392	992,245	2,531

ROCHESTER RAGING RHINOS 1999 REGULAR SEASON

															CARDS	SI	1001	TUOT
NO	NAME	PO	GP	GS	MIN	G	A	PTS	WG	OTG	Р	<u>ка р</u>	<u>KS SI</u>	IT FLS		E	G	ATT
20	BIELLO, Mauro	М	28	26	2,340	8	4	20	2	0				5 11	1	0	1	3
19	MILLER, Doug	F	21	14	1,174	6	4	16	3	1		0		6 18	1	1	1	1
26	TILLEY, Darren	F	27	25	2,129	5	5	15	3	0		1	1 5	4 24	2	1	1	2
10	ALLNUTT, Yari	М	25	25	2,033	6	2	14	3	0		0	0 5	7 40	7	0	0	0
18	GLENN, Jimmy	F	12	11	907	6	2	14	2	0		0	0 3	2 7	0	0	0	0
12	KIRMSE, Mike	D	28	23	2.099	3	5	11	1	0				0 30	5	0	2	3
8	TANNER, Tommy	м	23	19	1,408	2	5	9	2	0		0	0 9	32	5	0	1	1
7	DALIGCON, Nate	М	27	21	1,825	4	1	9	2	0		0	0 1	7 27	3	0	0	Ō
9	YOUNG, Paul	F	10	4	491	3	0	6	0	0		0	0 2	0 9	0	0	0	0
4	SCHWEITZER, Scott	D	21	21	1.840	1	1	3	0	Ő				1 26	7	Õ	2	2
23	STEENKAMP, Lenin	M	6	6	525	1	ī	3	Ő	Ő		-		2 7	1	Õ	0	0
11	SEDGEWICK, Bill	D	24	18	1,760	0	3	3	Õ	Ő		-		0 43	3	Õ	Ō	Õ
58	ZAVALA, Carlos	M	20	8	835	0	3	3	Ő	õ				3 4	1	õ	ĩ	2
27	HARDY, Tim	D	22	20	1,827	0	2	2	0	Ő		-		i 37	5	Õ	0	0
25	ONSTAD, Pat	GK		21	1.878	0	0	0	0	Ő		-	-) 0	1	Õ	Õ	Õ
3	DEMMIN, Craig	D	21	20	1,830	0 0	Õ	Ő	Ő	Ő		-	•	3 27	1	õ	õ	Õ
2	RESTREPO, Andrew	D	14	11	1,019	0 0	Õ	Ő	Ő	õ				3 13	1	ĩ	õ	Õ
6	WALTON, Mali	D	14	8	885	0	õ	Ő	Ő	õ		-		2 6	1	0	õ	Õ
1	ANDRACKI, Billy	GK		7	690	0	Õ	Ő	Ő	õ		-	-	0	0	õ	õ	Õ
9	SMITH, Rob	M	3	3	234	Ő	Õ	Ő	õ	Ő		-	-	54	õ	õ	õ	Õ
24	DIETRICH, Kirk	F	15	0	246	0	Õ	Ő	Ő	õ				ĺ 5	ĩ	õ	õ	Õ
9	SMITH, John	F	10	1	52	0	õ	Ő	Ő	õ				0	0	õ	õ	Õ
28	HETRICK, Daniel	M	1	0	22	0	õ	Ő	Ő	õ		-	•) 2	2	õ	õ	Õ
5	MULCAHY, Pat	D	3	0 0	29	0 0	Õ	Ő	Ő	õ		-	-	\hat{b} $\hat{0}$	0	õ	õ	Õ
21	MERCIK, Joe	D	2	0 0	34	0	õ	Ő	Ő	õ				0	õ	õ	õ	Õ
0	THOMPSON, Rett	GK		0 0	0	Ő	õ	0	ŏ	0		-	-	0	Ő	õ	õ	õ
U	OPP. OWN GOAL	01	. 0	U	0	2	U	0	2	0		0	0 (, ,	0	0	0	U
	TOTALS		28	28	2,568	47	38	132	20	1		1	1 35	54 371	48	3	9	14
					2,000			101	20	-		-				•	Ū	
													SHO	OTOUT				
										RECOR	D	SHOTS			RE	COF	D	
NO	GOALKEEPER	<u>G</u>	GS	MIN	GA	SVS	GI	AA S	SO	W		FACED	SAVE	<u> </u>	<u>w</u> 1		L	
		P																
25	ONSTAD, Pat	21	21	1.878	13	62	0.	62	10	16	5	8	4	4	2		0	
1	ANDRACKI, Billy	8	7	690	7	23	0.	91	2	6	1	5	1	2	0		1	
0	THOMPSON, Rett	0	0	0	0	0	-	0	0	0	0	0	0	0	0		0	
	TEAM TOTALS	28	28	2,568	20	85	0.	70	12	22	6	14	7	6	2		1	
	INOS RECORD	<u>GP</u>	w		<u>wc</u>	<u>SOL</u>		SCOR		<u>1st</u>	2 nd	<u>от</u>	TOT	<u>SHOTS</u>			TAL	
HO		14	11	•	0	0		RHINC		26	20	1	47	RHINOS			54	
ROA		14	9		2	1		OPPO	NENT	8	12	0	20	OPPON	ENTS	2	81	
TO	FAL	28	20	5	2	1												
	RHINOS WHEN:		<u>W-L</u>				_			<u>ADD</u>	OITIO	NAL ST	ATISTIC					
	Scoring First Goal		18-1				4	RHINC			~ ~ ~		~	<u>c</u>	PPONE	NTS		
	Allowing First Goal		3-5					149				RNER KIO			117			
	Outshooting Oppone	ent	17-3					119)			OFFSIDE			54			
	Shots Are Tied		0-1					1				ALTY KI			2			
	Outshot by Opponer	ıt	5-2					1		PEI	NALTY	KICKS	SCORED)	1			
	Leading at Halftime		14-1					371	L		_	FOULS	~		430			
	Tied at Halftime		7-2					48				AUTION			59			
	Trailing at Halftime		1-3					3			EJ	ECTION	5		4			

ROCHESTER RAGING RHINOS 1999 REGULAR SEASON

<u>GM</u>	DATE	OPPONENT	SCORE	W/L	<u>RECORD</u>	GOALIE	SCORERS	ATT
1	5/1	MINNESOTA THUNDER	0-1	L	0-1	Onstad	None	12,870
2	5/7	@ Connecticut Wolves	1-0	w	1-1	Onstad	Allnutt	498
3	5/9	@ Boston Bulldogs	2-1	W	2-1	Onstad	Steenkamp, Miller	243
4	5/15	TORONTO LYNX	3-1	w	3-1	Onstad	Biello, Own, Glenn	10,471
5	5/23	@ Maryland Mania	4-1	w	4-1	Onstad	Biello (2), Allnutt (2)	560
6	5/29	JACKSONVILLE CYCLONES	3-2	w	5-1	Andracki	Glenn (2), Own	10,575
Z	6/4	CHARLESTON BATTERY	2-1	w	6-1	Andracki	Tilley (PK) Glenn	10,828
8	6/13	@Staten Island Vipers	2-1 SO	w	7-1	Onstad	Allnutt	1,322
9	6/18	TORONTO LYNX	3-0	w	8-1	Onstad	Biello (3)	11,089
10	6/20	LEHIGH VALLEY STEAM	1-0	w	9-1	Onstad	Glenn	9,601
11	6/25	@ Milwaukee Rampage	1-2	L	9-2	Onstad/Andracki	Glenn	2,874
12	6/27	@ Minnesota Thunder	1-0 SO	w	10-2	Onstad	None	2,515
13	7/2	MILWAUKEE RAMPAGE	4-2	w	11-2	Andracki	Miller (2), Tilley,	10,614
							Daligcon	
14	7/9	RALEIGH CAPITAL EXPRES		w	12-2	Andracki	Tilley	9,845
15	7/11	PITTSBURGH RIVERHOUNI	DS 2-1	w	13-2	Onstad	Daligcon (2)	12,290
16	7/17	@Long Island Rough Riders	2-1	w	14-2	Onstad	Allnutt, Kirmse	2,805
17	7/25	@ Toronto Lynx	1-0	w	15-2	Onstad	Tanner	5,199
18	7/30	ATLANTA SILVERBACKS	2-0	w	16-2	Onstad	Allnutt, Tilley	13,439
19	8/1	BOSTON BULLDOGS	0-2	L	16-3	Onstad	None	13,183
20	8/6	@ Hampton Roads Mariners	1-2 SO	L	16-4	Andracki	Young	2,033
21	8/8	@ Richmond Kickers	2-0	W	17-4	Onstad	Tanner, Kirmse	3,538
22	8/15	CONNECTICUT WOLVES	4-1	w	18-4	Andracki	Biello, Tilley, Kirmse	e, 12,156
							Schweitzer	
23	8/19	@ Pittsburgh Riverhounds	1-0 OT	W	19-4	Onstad	Miller	4,015
24	8/21	@Hershey Wildcats	1-0	W	20-4	Andracki	Daligcon	4,901
25	8/27	@ Toronto Lynx	2-0	W	21-4	Onstad	Miller (2)	4,744
26	8/30	@ Lehigh Valley	0-1	L	21-5	Onstad	None	1,356
27	9/3	LONG ISLAND ROUGH RID		L	21-6	Onstad	None	13,051
28	9/6	STATEN ISLAND VIPERS	3-0	w	22-6	Onstad	Biello, Young (2)	11,706
14 77		non Diamod		4 - -		C1 714 T-		

14 Home Games Played 14 Road Games Played

Home Attendance Totals: 161,714 Road Attendance Totals: 36,526 Average Home Attendance: 11,551 Average Road Attandance: 2,609

RHINOS VS. THE A-LEAGUE

									SHO	OTOUT TO	TALS		
TEAM	GP	HOME	ROAD	TOTAL	PTS	<u>BP</u>	GF	GA	HOME	ROAD	TOTAL	GF	GA
ATLANTA	1	1-0	0-0	1-0	4	0	2	0	0-0	0-0	0-0	0	0
BOSTON	2	1-0	1-0	1-1	4	0	2	3	0-0	0-0	0-0	0	0
CHARLESTON	1	1-0	0-0	1-0	4	0	2	1	0-0	0-0	0-0	0	0
CONNECTICUT	2	1-0	1-0	2-0	8	1	5	1	0-0	0-0	0-0	0	0
HAMPTON ROAD	S 1	0-0	0-1	0-1	1	0	1	1	0-0	0-1	0-1	1	2
HERSHEY	1	0-0	1-0	1-0	4	0	1	0	0-0	0-0	0-0	0	0
JACKSONVILLE	1	1-0	0-0	1-0	4	1	3	2	0-0	0-0	0-0	0	0
LEHIGH VALLEY	2	1-0	0-1	1-1	4	0	1	1	0-0	0-0	0-0	0	0
LONG ISLAND	2	0-1	1-0	1-1	4	0	2	2	0-0	0-0	0-0	0	0
MARYLAND	1	0-0	1-0	1-0	4	1	4	1	0-0	0-0	0-0	0	0
MILWAUKEE	2	1-0	0-1	1-1	4	1	5	4	0-0	0-0	0-0	0	0
MINNESOTA	2	0-1	1-0	1-1	2	0	0	1	0-0	1-0	1-0	4	2
PITTSBURGH	2	1-0	1-0	2-0	8	0	3	1	0-0	0-0	0-0	0	0
RALEIGH	1	1-0	0-0	1-0	4	0	1	0	0-0	0-0	0-0	0	0
RICHMOND	1	0-0	1-0	1-0	4	0	2	0	0-0	0-0	0-0	0	0
STATEN ISLAND	2	1-0	1-0	2-0	6	1	4	1	0-0	1-0	1-0	4	2
TORONTO	4	2-0	2-0	4-0	16	2	9	1	0-0	0-0	0-0	0	0
TOTALS	28	11-3	11-3	22-6	85	7	47	20	0-0	2-1	2-1	9	6

ROCHESTER RAGING RHINOS 2000 REGULAR SEASON

Pacific Division	Pts	GP	w	L	Т	GF	GA	BP
Seattle Sounders	86	28	18	7	3	56	38	10
San Diego Flash	75	28	16	9	3	54	32	8
Vancouver 86ers	70	28	14	11	3	62	41	11
Bay Area Seals	57	28	12	13	3	48	50	7
Orange County Waves	56	28	12	15	1	42	53	5
El Paso Patriots	55	28	11	14	2	44	52	6
Central Division	Pts	GP	w	L	Т	GF	GA	BP
Minnesota Thunder	99	28	20	4	4	74	30	15
Milwaukee Rampage	89	28	18	9	1	69	47	16
Indiana Blast	46	28	9	15	4	40	57	5
U.S. Pro-40	34	28	8	19	1	35	60	3
Tennessee Rhythm	25	28	6	22	0	36	103	1
Cincinnati Riverhawks	13	28	2	23	3	25	80	2
Northeast Division	Pts	GP	w	L	Т	GF	GA	BP
Long Island Rough Riders	76	28	16	9	3	54	36	9
Rochester Rhinos	75	28	17	9	2	42	24	5
Toronto Lynx	59	28	13	11	4	35	30	3
Montreal Impact	54	28	12	13	3	34	41	3
Boston Bulldogs	39	28	9	16	3	32	41	3
Connecticut Wolves	13	28	1	19	8	22	57	1
Atlantic Division	Pts	GP	w	L	Т	GF	GA	BP
Charleston Battery	87	28	18	8	2	59	36	13
Richmond Kickers	84	28	20	7	1	42	25	3
Hershey Wildcats	70	28	15	9	3	49	30	7
Hampton Roads Mariners	62	28	14	12	2	44	38	4
Raleigh Capital Express	58	28	12	12	4	48	52	6
Atlanta Silverbacks	55	28	11	14	3	51	42	8
Pittsburgh Riverhounds	49	28	10	14	4	41	43	5

<u>Conference Quarterfinals (Single Game)</u> Eastern

9/8/00 Long Island 1-2 Toronto 9/9/00 Richmond 2-1* Hampton Roads 9/9/00 Charleston 1-0 Raleigh 9/9/00 Rochester 4-2 Hershey Western 9/9/00 Milwaukee 3-2* El Paso 9/9/00 Minnesota 7-0 Indiana 9/9/00 San Diego 1-1* Vancovuer Vancouver advance on penalty kicks, 5-4 9/10/00 Seattle 2-1 Bay Area

Conference Semifinals (2 leg. total goals) Eastern 9/15/00 Toronto 1-0 Richmond 9/17/00 Richmond 1-0 Toronto Toronto advance on 2-0 aggregate

9/15/00 Rochester 2-0 Charleston 9/16/00 Charleston 0-1 Rochester **Rochester advance on 3-0 aggregate**

<u>Conference Semifinals (2 leg, total goals)</u> Western

9/13/00 Vancouver 3-0 Minnesota 9/16/00 Minnesota 4-0* Vancouver Minnesota advance on 4-3 aggregate after extra time

9/15/00 Milwaukee 2-1 Seattle 9/17/00 Seattle 1-2 Milwaukee Milwaukee advance on 4-2 aggregate

Conference Finals (Best of Three)

9/22/00 Toronto 1-1 Rochester 9/24/00 Rochester 1-0 Toronto Rochester advance on 2-1 aggregate

9/21/00 Milwaukee 3-4 Minnesota 9/23/00 Minnesota 5-0 Milwaukee Minnesota advance on 9-3 aggregate

<u>A-League Championship</u> 9/30/00 Rochester 3-1 Minnesota

2000 A-League Honors

A-League Champions: Rochester Rhinos Runner-Up: Minnesota Thunder MVP: Digital Takawira - Milwaukee Rampage Leading goal scorer: Paul Conway – Charleston Battery Goalkeeper of the Year: Scott Vallow – Rochester Rhinos Rookie of the Year: Greg Howes – Seattle Sounders Coach of the Year: Neil Megson – Seattle Sounders Defender of the Year: Scott Cannon – Richmond Kickers



2000 All-League Teams

Scott Schweitzer, Roch Chris Fox, Richmond Kie Craig Demmin, Roche Scott Cannon, Richmond Brian Loftin, Milwaukee Yari Allnutt, Rochester Stoian Mladenov, Minne Paul Conway, Charlesto Darren Sawatzky, Seattle	Scott Vallow, Rochester Rhinos Scott Schweitzer, Rochester Rhino Chris Fox, Richmond Kickers Craig Demmin, Rochester Rhinos Scott Cannon, Richmond Kickers Brian Loftin, Milwaukee Rampage Yari Allnutt, Rochester Rhinos Stoian Mladenov, Minnesota Thunde Paul Conway, Charleston Battery Darren Sawatzky, Seattle Sounders Digital Takawira, Milwaukee Rampage					Second Team Theo Zagar, Toronto Lynx David Banks, San Diego Flash Adrian Serioux, Toronto Lynx Gilbert Jean Baptiste, Charleston Batter Rick Titus, Vancouver 86ers Lenin Steenkamp, Rochester Rhinos Gerard Lucey, LI Rough Riders Martin Nash, Rochester Rhinos Dwayne DeRosario, Richmond Kickers Johnny Menyongar, Minnesota Thunde Greg Howes, Seattle Sounders					
Leading Scorers Digital Takawira, Mil Paul Conway, Cha Darren Sawatzky, Sea Greg Howes, Seattle John Menyongar, Minu			2 2 1 1	Dals 20 20 18 17 19		As	5 sists 7 6 10 9 4	Points 47 46 46 43 42			
Goals Paul Conway, Cha Gregory Howes, Sea Johnny Menyongar, M Digital Takawira, Mil Darren Sawatzky, Sea Saul Martinez, Ham Greg Simmonds, Her		17 17 16 16 16 16									
Leading Goalkeeper Scott Vallow, Roc Michael McGinty, Rmo Thomas Tate, SD Theo Zagar, Tor John Swallen, Minn		GP 19 26 25 26 21	MIN 1,730 2,370 2,341 2,386 1,849	SVS 58 89 79 103 78	GA 16 24 26 28 22	SO 8 11 10 6 5	GAA 0.83 0.91 1.00 1.06 1.07	W-L-T 12-6-1 19-7-0 15-7-3 10-4-6 14-1-3			
Home Attendance Rochester Vancouver Pittsburgh Milwaukee Minnesota Charleston Atlanta El Paso San Diego Toronto LEAGUE	G 15 14 15 15 14 12 15 15 14 341	Total 174,42 59,378 53,308 54,816 53,813 48,795 39,925 49,230 41,802 36,681 915,24		Avg. 11,628 3,959 3,808 3,654 3,588 3,485 3,327 3,282 2,787 2,620 2,684	8						

																	CAF	2DS
NO	NAME	PO	GP	GS	MIN	<u>G</u>	<u>A</u>	PTS	FG	WG	OTG	<u>PKA</u>	PK	5 S	нт	FLS	<u>C</u>	Ē
10	ALLNUTT, Yari	M	23	21	1,774	10	3	23	2	6	0	0	0	_	55	35	3	1
18	GLENN, Jimmy	F	25	18	1,384	6	3	15	3	2	0	1	1		37	21	2	0
15	NASH, Martin	М	19	17	1,461	3	9	15	2	1	0	0	0		41	8	1	0
20	SEBRANGO, Eddy	F	24	13	1,507	6	2	14	1	1	0	0	0		30	21	1	0
9	LOWE, Onandi	F	19	11	1,082	5	3	13	3	3	0	0	0	(61	46	2	1
13	BALL, John	М	17	13	1,221	5	2	12	1	4	0	0	0	2	22	44	8	0
25	STEBBINS, Dan	F	6	5	431	3	0	6	0	0	0	0	0		7	10	0	0
8	TANNER, Tommy	М	21	21	1,523	2	2	6	2	0	0	0	0	2	21	37	6	0
23	STEENKAMP, Lenin	М	25	21	1,947	1	1	3	1	0	0	0	0	;	35	31	2	0
11	SEDGEWICK, Bill	D	19	15	1,263	0	3	3	0	0	0	0	0		15	18	3	0
58	ZAVALA, Carlos	М	23	18	1,589	0	3	3	0	0	0	0	0		16	20	2	0
7	DALIGCON, Nate	М	27	12	1,199	0	2	2	0	0	0	0	0		8	32	3	0
12	KIRMSE, Mike	D	25	12	1,217	0	2	2	0	0	0	0	0		13	24	3	0
14	INNEH, Ernest	F	1	0	33	0	1	1	0	0	0	0	0		1	0	0	0
4	SCHWEITZER, Scott	D	26	25	2,243	0	1	1	0	0	0	0	0		10	26	5	0
24	VALLOW, Scott	GK	19	19	1.730	0	0	0	0	0	0	0	0		0	0	2	0
21	MERCIK, Joe	D	1	0	21	0	0	0	0	0	0	0	0		0	0	0	0
17	ANNAN, Dan	М	1	0	33	0	0	0	0	0	0	0	0		0	1	0	0
22	GERVAIS, Gabriel	Μ	1	1	90	0	0	0	0	0	0	0	0		2	1	0	0
26	TILLEY, Darren	F	3	1	131	0	0	0	0	0	0	0	0		3	1	0	0
16	BUTCHER, Steve	Μ	12	3	326	0	0	0	0	0	0	0	0		2	2	0	0
27	HARDY, Tim	D	15	9	823	0	0	0	0	0	0	0	0		5	18	4	0
6	WALTON, Mali	D	24	14	1,303	0	0	0	0	0	0	0	0		1	9	0	0
2	RESTREPO, Andrew	D	21	14	1,321	0	0	0	0	0	0	0	0		1	11	1	0
3	DEMMIN, Craig	D	20	17	1,677	0	0	0	0	0	0	0	0		2	12	0	0
	OPP. OWN GOAL					1												
	TOTALS		28	28	2,560	42	37	119	15	17	0	1	1	3	90	448	46	2
	<u>NO</u> GO	DALKEEF	PER	GP	GS	MIN	G	A S	VS	GAA	SO	w	L	T	PKA	PKS		
	1 AN	DRACKI,	Billy	8	8	740	5	2	20	0.61	4	5	2	1	0	0		
	24 VA	LLOW, So	cott	19	19	1,730	16	3 £	58	0.83	8	12	6	1	4	1		
	42 RU	EDA, Kev	rin	1	1	90	3		3	3.00	0	0	1	0	0	0		
	0 TH	OMPSON	, Rett	0	0	0	0		0	0.00	0	0	0	0	0	0		
	TC	DTALS		28	28	2,560	24	4 8	31	0.84	12	17	9	2	4	1		
	RHINOS RECOF	D GP	w	L	T			SCOI	INC	<u>1st</u>	2 nd	от	<u>тот</u>	SHC	איזיר		гота	т.
	HOME	<u>15</u>	14	1	0			RHIN		19	23	0	42	-	NOS	-	390	-
	ROAD	13	3	8	2				NENT	13	11	õ	24		PONEN	TS	247	
	TOTAL	28	17	9	2			0110		10		Ũ		011	011211	10		
				-	_													
	DUINOS WUFN		317 T	-							***		CILI A ILLE	mice				
	<u>RHINOS WHEN:</u> Scoring First Goa	-	<u>W-L-</u> 14-1-					Ð	HINOS		ADDITI	UNAL	51A115	1105		OPPON	TNTS	ł
	Allowing First Go		3-8-0					<u>10</u>	189	2	C	ORNEE	KICKS		-	10		•
	Outshooting Opp		16-5-						86		U	OFFSI				60		
	Shots Are Tied	,onent	0-0-0						1		זס		KICKS			4	•	
	Outshot by Oppo	nent	1-4-0						1				KICKS KS SCO	RED		4 3		
	Leading at Halftin		11-1-						448		1 DIVAL	FOU				45		
	Tied at Halftime		4-2-2						46			CAUT				40 54		
	Trailing at Halftir	ne	2-6-0						2			EIECT				6		

2-6-0

Trailing at Halftime

2

EJECTIONS

6

GAMI	<u>DATI</u>	<u>OPPONENT</u>	SCORE	W/L	RECORD	GOALIE	SCORERS	ATT
1	5/6	TORONTO LYNX	1-2	L	0-1	Andracki	Glenn	13,284
2	5/12	BOSTON BULLDOGS	3-0	w	1-1	Andracki	Nash (2), Lowe	9,327
3	5/19	@ Connecticut Wolves	3-0	W	2-1	Andracki	Lowe, Sebrango (2)	463
4	5/21	@ Boston Bulldogs	0-2	\mathbf{L}	2-2	Vallow	None	570
5	5/29	@ Pittsburgh Riverhounds	0-1	\mathbf{L}	2-3	Andracki	None	4,406
6	6/3	CONNECTICUT WOLVES	2-0	w	3-3	Andracki	Sebrango (2)	9,561
Z	6/10	MONTREAL IMPACT	2-1	w	4-3	Andracki	Steenkamp, Ball	11,381
8	6/16	@ Boston Bulldogs	2-0	W	5-3	Vallow	Ball, Sebrango	565
9	6/17	@ L. I. Rough Riders	3-1	w	6-3	Andracki	Glenn, Ball (2)	5,076
10	6/23	SEATTLE SOUNDERS	3-0	w	7-3	Vallow	Lowe, Allnutt (2)	12,774
11	6/25	@ Toronto Lynx	0-0	Т	7-3-1	Andracki	None	2,627
12	6/30	L. I. ROUGH RIDERS	2-1	w	8-3-1	Vallow	Tanner, Allnutt	11,954
13	7/7	@ Vancouver 86ers	0-1	\mathbf{L}	8-4-1	Vallow	None	4,087
14	7/8	@ Seattle Sounders	0-1	\mathbf{L}	8-5-1	Vallow	None	1,636
15	7/14	L. I. ROUGH RIDERS	2-0	w	9-5-1	Vallow	Glenn (2)	11,058
16	7/16	PITTSBURGH RIVERHOUND	S 1-0	W	10-5-1	Vallow	Allnutt	10,876
17	7/22	@ Toronto Lynx	0-0	Т	10-5-2	Vallow	None	3,281
18	7/23	@ Montreal Impact	1-3	\mathbf{L}	10-6-2	Rueda	Glenn	3,177
19	7/28	TORONTO LYNX	1-0	W	11-6-2	Vallow	Allnutt	12,862
20	7/30	BOSTON BULLDOGS	2-0	w	12-6-2	Vallow	Glenn, Sebrango	10,273
21	8/4	MONTREAL IMPACT	2-1	w	13-6-2	Vallow	Tanner, Ball	13,597
22	8/9	@ Charleston Battery	1-3	\mathbf{L}	13-7-2	Vallow	Nash	2,953
23	8/12	TORONTO LYNX	2-1	w	14-7-2	Vallow	Lowe, Allnutt	12,611
24	8/13	@ Toronto Lynx	2-3	\mathbf{L}	14-8-2	Vallow	Stebbins, Allnutt	2,805
25	8/20	@ Montreal Impact	0-1	\mathbf{L}	14-9-2	Vallow	None	4,237
26	8/25	RICHMOND KICKERS	2-0	W	15-9-2	Vallow	Lowe, Stebbins	12,751
27	8/27	HERSHEY WILDCATS	2-1	W	16-9-2	Vallow	Own, Allnutt	11,245
28	9/3	L. I. ROUGH RIDERS	3-1	w	17-9-2	Vallow	Allnutt (2), Stebbins	10,872

15 Home Games Played 13 Road Games Played Home Attendance Totals: 174,426Home Average Attendance: 11,628Road Attendance Totals: 35,225Road Average Attendance: 2,709

RHINOS VS. THE A-LEAGUE

	RECORD									
<u>TEAM</u>	<u>GP</u>	GR	HOME	ROAD	<u>TOTAL</u>	<u>PTS</u>	В <u>Р</u>	<u>GF</u>	GA	
BOSTON	4	0	2-0-0	1-1-0	3-1-0	12	1	7	2	
CHARLESTON	1	0	0-0-0	0-1-0	0-1-0	0	0	1	3	
CONNECTICUT	2	0	1-0-0	1-0-0	2-0-0	8	1	5	0	
HERSHEY	1	0	1-0-0	0-0-0	1-0-0	4	0	2	1	
LONG ISLAND	4	0	3-0-0	1-0-0	4-0-0	16	2	10	3	
MONTREAL	4	0	2-0-0	0-2-0	2-2-0	8	0	5	6	
PITTSBURGH	2	0	1-0-0	0-1-0	1-1-0	4	0	1	1	
RICHMOND	1	0	1-0-0	0-0-0	1-0-0	4	0	2	0	
SEATTLE	2	0	1-0-0	0-1-0	1-1-0	4	1	3	1	
TORONTO	6	0	2-1-0	0-1-2	2-2-2	10	0	6	6	
VANCOUVER	1	0	0-0-0	0-1-0	0-1-0	0	0	0	1	
TOTALS	28	0	14-1-0	3-8-2	17-9-2	70	5	42	24	

Central Division	Pts	GP	w	L	Т	GF	GA	BP
Richmond Kickers	76	26	16	7	3	47	34	9
Charleston Battery	73	26	16	9	1	51	34	8
Charlotte Eagles	66	26	14	10	2	50	41	8
Nashville Metros	63	26	14	10	2	47	48	5
Atlanta Silverbacks	59	26	13	12	1	48	39	6
Indiana Blast	35	26	8	18	0	38	55	3
Cincinnati Riverhawks	21	26	6	20	0	39	80	3
Northern Division	Pts	GP	w	L	Т	GF	GA	BP
Hershey Wildcats	75	26	16	7	3	45	20	8
Rochester Raging Rhinos	74	26	16	6	4	43	27	6
Pittsburgh Riverhounds	50	26	10	12	4	39	39	6
Montreal Impact	45	26	10	14	2	37	37	3
Connecticut Wolves	43	26	9	11	6	37	37	1
Long Island Rough Riders	33	26	6	16	4	50	50	5
Toronto Lynx	32	26	7	16	3	41	41	1
Western Division	Pts	GP	w	L	Т	GF	GA	BP
Vancouver Whitecaps	74	26	16	8	2	44	33	8
San Diego Flash F.C.	68	26	14	11	1	55	42	11
Milwaukee Rampage	63	26	14	10	2	45	40	5
Portland Timbers	62	26	14	10	3	41	38	7
Seattle Sounders	57	26	13	12	1	40	39	4
Minnesota Thunder	41	26	9	15	2	29	34	3
El Paso Patriots	40	26	8	14	4	39	42	4

First Round (Two-leg aggregate)

Richmond, Rochester, Vancouver and Hershey receive byes 9/20/01 Charleston 1-2 Pittsburgh 9/22/01 Pittsburgh 3-1 Charleston Pittsburgh advance on 5-2 aggregate

9/19/01 San Diego 2-0 Atlanta 9/23/01 Atlanta 2-2 San Diego San Diego advance on 4-2 aggregate

9/20/01 Portland 2-0 Charlotte 9/22/01 Charlotte 2-3 Portland Portland advance on 5-2 aggregate

9/19/01 Nashville 2-3 Milwaukee 9/22/01 Milwaukee 0-1* Nashville Aggregate drawn 3-3 Milwaukee advance on penalty kicks, 4-2

Second Round (Two-legs aggregate)

9/28/01 Milwaukee 2-2 Richmond 9/30/01 Richmond 2-1* Milwaukee Toronto advance on 4-3 aggregate after extra time

9/26/01 Pittsburgh 2-1 Rochester 9/29/01 Rochester 3-0 Pittsburgh Rochester advance on 4-2 aggregate

9/27/01 Portland 0-2 Hershey 9/29/01 Hershey 1-0 Portland Hershey advance on 3-0 aggregate

9/26/01 San Diego 2-0 Vancouver 9/29/01 Vancouver 4-1 San Diego Vancouver advance on 4-3 aggregate

Semifinals (Two-legs aggregate)

10/3/01 Vancouver 0-4 Hershey 10/6/01 Hershey 0-1 Vancouver Hershey advance on 4-1 aggregate

10/4/01 Milwaukee 2-3 Rochester 10/6/01 Rochester 1-0 Milwaukee **Rochester advance on 4-2 aggregate**

<u>A-League Championship</u> 10/13/01 Rochester 2-0 Hershey

2001 A-League Honors

A-League Champions: Rochester Rhinos Runner-Up: Hershey Wildcats MVP: Paul Conway – Charleston Battery Leading goal scorer: Paul Conway – Charleston Battery Goalkeeper of the Year: Jon Busch – Hershey Wildcats Rookie of the Year: Robbie Aristodemo – Toronto Lynx Coach of the Year: Dale Mitchell – Vancouver Whitecaps Defender of the Year: Rick Titus – Vancouver Whitecaps



<u>2001 All-League Teams</u>

First TeamJon Busch, Hershey WildcatsRick Titus, Vancouver WhitecapsGilbert Jean-Baptiste, Charleston BatteryScott Schweitzer, Rochester RhinosPhillipe Godoy, Milwaukee RampageLeighton O'Brien, Seattle SoundersTemoc Suarez, Connecticut WolvesStoian Mladenov, Rochester RhinosPaul Conway, Charleston BatteryKevin Jeffrey, Richmond KickersDustin Swinehart, Charlotte EaglesLeading ScorersGoals					ion der der der der elder elder elder elder elder urd	Second Team Matt Napolean, Portland Timbers James Wall, Nashville Metros Brent Sancho, Portland Timbers Jason Anichero, Atlanta Silverbacks John Ball, Charleston battery Lenin Steenkamp, Rochester Rhinos Kevin Knight, Richmond Kickers Steve Kindel, Vancouver Whitecaps Jakob Fenger, Nashville Metros Digital Takawira, Milwaukee Rampage Rodrigo Costa, Indiana Blast					
Tooding Seever			Ceala		Assists	ъ	oints				
Paul Conway, ChaB			22		3	r	47				
Dustin Swinehart, Cha	F		18		3		41 39				
Jakob Fenger, Nash	LLL		14		6		34				
Jeff Houser, Nash			14		5		33				
Digital Takawira, Mil			13		4		30				
					-						
Goals											
Paul Conway, ChaB		22									
Dustin Swinehart, Cha	ιE	18									
Jakob Fenger, Nash		14									
Jeff Houser, Nash		14									
Digital Takawira, Mil		13									
Mark Baena, Port		13									
I and imm Constitution		CD	NATR	6376	GA	so	GAA	W-L-T			
Leading Goalkeeper Jon Busch, Her	5	GP 25	MIN 2,246	SVS 95	15	30 13	0.60	W-L-1 14-7-4			
Scott Vallow, Roc		18	1,668	72	18	6	0.00 0.97	10-6-2			
Didar Sandhu, Van		22	1,987	85	24	9	1.09	14-6-2			
John Swallen, Minn		21	1,902	64	24 24	4	1.14	8-11-2			
Dusty Hudock, ChaB		25	2,333	125	31	7	1.20	14-9-2			
,			_,000		•-	-					
	~			-							
Home Attendance	G	Total	0	Avg.	`						
Rochester	16	172,48		10,780	J						
Portland	15	89,612		5,974							
Vancouver	13	72,050		5,542							
Minnesota Pittaburgh	15 15	52,675		3,512							
Pittsburgh	15	48,390		3,226							
Charleston1546,248El Paso1545,269				3,083 3,018							
				2,911							
Toronto	Hershey 15 43,658			2,795							
Toronto 13 36,340 Milwaukee 15 40,234				2,682							
	306	904,03		2,002 2,954							
			-	_,							

<u>NO</u> 23	<u>name</u> Steen	KAMP, Len	in	<u>ро</u> М	<u>GP</u> 26	<u>GS</u> 26			<u>G</u> 9	<u>A</u> 4	<u>PTS</u> 22	<u>FG</u> 4	<u>wg</u> 4	<u>от</u> 1	<u>рка</u> 0	<u>ркs</u> 0	<u>sht</u> 61	<u>FLS</u> 39	CA <u>C</u> 0	RDS <u>E</u> 0
10		ENOV, Stoia		M	17	16	, -		7	8	22	3	2	0	2	1	47	28	2	0
11		IELL, Jamel		F	22	6	93		5	2	12	2	2	2	0	0	37	9	0	0
21 15		N, Kirk Martin		M M	25 20	17 15			4 4	3 1	11 9	2 1	3 1	1 0	0 0	0 0	53 31	40 17	2 1	0 0
22		AIS, Gabrie	1	M	20 14	9	84		4 2	3	3 7	1	0	0	0	0	18	21	1	0
7		CON, Nate	1	M	22	20			3	0	6	1	1	0	0	0	11	29	1	Ő
3		EITZER, Sco	ott	D	23	23			1	4	6	1	Ō	Õ	Õ	Õ	11	36	9	1
8		ER, Tommy		м	17	11	-		2	0	4	1	0	0	0	0	11	24	3	0
18		NIEC, John		F	15	6	62	2	1	1	3	1	1	0	0	0	12	13	0	0
16	BANK	OV, Kalin		D	6	6	540		0	0	0	0	0	0	0	0	2	6	1	0
		nnesota			10	10			1	1	3	-	-	-	-	-	12	5	1	0
=0	TOTAL			-	16	16	,		1	1	3	-	-	-	-	-	14	11	2	0
58		A, Carlos		D	20	10			1	1	3	0	1	0	0	0	7	9	1	0
9 17		EWICK, Bill N, Dan		D M	24 22	23 7	2,01 750		1 1	0 0	2 2	0 0	0 0	0 0	0 0	0 0	30 21	27 17	5 1	0 0
20		ER, Jimmy		F	12	0	318		1	0	2	0	1	0	0	0	4	5	1	0
12		E, Mike		D	14	3	54		0	2	2	0	Ō	0	0	0	1	3	1	Ő
14		/AN, Micke	v	F	11	8	62		Õ	1	1	Õ	Ő	Õ	Õ	Õ	27	22	2	Õ
30	GIBSC	N, Neathan		F	12	12	78	3	0	1	1	0	0	0	0	0	15	25	1	1
4	DAUD	A, Fuseini		D	21	21	2,01	1	0	0	0	0	0	0	0	0	4	37	6	0
5		HER, Carl		D	9	9	78		0	0	0	0	0	0	0	0	4	13	0	0
	w/ Mo				13	13	,		0	0	0	0	0	0	0	0	3	17	2	0
0.4	TOTAL			077	21	21	, ,		0	0	0	0	0	0	0	0	7	30	2	0
24 6		OW, Scott ON, Mali		GK D	18 13	18 9	1,68 92		0 0	0 0	0 0	0 0	0 0	0 0	0 0	0 0	0 0	0 9	2 1	0 0
16		IER, Steve		F	5	0	12		0	0	0	0	0	0	0	0	3	3	0	0
13		, Nasho		F	3	2	12		õ	ŏ	0	Ő	Ő	Ő	0	Ő	2	5	Ő	Ő
5		, Carlos		D	1	1	75		Õ	Ő	Õ	Õ	Ő	Õ	Õ	Õ	1	Ő	Ő	Õ
	OWN	-							1											
	тота	LS			26	26	2,40	61	43	31	115	17	16	4	2	1	420	449	41	2
	<u>NO</u>	GOALKE			<u>GР</u> 2	<u>GS</u>	<u>MIN</u> 200	<u>GA</u> 2		<u>svs</u>	<u>GAA</u>	<u>so</u> 0	<u>w</u> 1	<u>ь</u> 0	<u>T</u> 1	PKAT	<u>T</u> <u>P</u>	KSCR		
	25 24	ONSTAD, VALLOW			2 18	2 18	1,681	18		4 73	0.90 0.96	6	11	6	1	1 4		0 2		
	1	ANDRACI		,	7	6	587	7		22	1.07	1	4	õ	2	1		1		
	-	w/ Atlant			8	8	728	12		31	1.48	1	4	4	0	1		1		
		TOTAL			15	14	1,315	19		53	1.30	2	8	4	2	2		2		
		TOTALS			26	26	2,461	27		94	0.99	7	16	6	4	6		4		
	OS REC	ORD	<u>GP</u>	<u>w</u>		<u>1</u>					RING	<u>1st</u>	<u>2nd</u>	<u>OT</u>	TOT	<u>SHO</u>			TOTAL	
HOME ROAD			14 12	11 5	0 6	:	3			RHIN	IOS ONENT	16 7	23 20	4 0	43 27	RHIN	IOS ONEN'I	nc.	420 242	
TOTA			26	16		4				OFF	ONENI	1	20	U	21	OFF	JINEINI	15	242	
D				117 T	m										micini	76				
	HINOS	when: irst Goal		<u>W-L</u> 15-1						RHI	201	ADI	JITION	AL 917	<u>ATISTIC</u>	20	םם ט	ONEN	ידיכ	
		First Goal		15-1						15			CORI	NER KIC	CKS			81		
		ng Oppone	nt	14-5						64				FSIDES				77		
	ots Are			1-0						2				LTY KIC				6		
		y Opponen	t	1-1-						1		PE			SCOREE)		4		
T c	adina a	t Halftimo		70	1					11	۵		т	2 JIIO				300		

449

41

2

FOULS

CAUTIONS

EJECTIONS

390 47

5

7-0-1

9-4-3

0-2-0

Leading at Halftime

Trailing at Halftime

Tied at Halftime

GAME	DATE	OPPONENT	SCORE	<u>W/L/T</u>	RECORD	GOALIE	SCORERS	<u>ATT</u>
1	5/5	CONNECTICUT WOLVES	1-1	т	0-0-1	Onstad	T. Tanner	11,131
2	5/11	@ Western Mass	2-1	W	0-0-1	Vallow	T.Tanner, Annan	2,745
3	5/12	@ N.H. Phantoms	2-1	W	0-0-1	Onstad	Steenkamp, Butcher	2,395
4	5/19	N.H. PHANTOMS	4-0	W	0-0-1	Onstad	Mitchell (2), Steenkamp, Nash	9,147
5	5/26	WESTERN MASS	3-0	W	0-0-1	Vallow	Butcher, Wilson, Daligcon	9,245
6	5/27	@ Toronto Lynx	1-0	W	1-0-1	Vallow	Steenkamp	2,027
7	6/1	@ Hershey Wildcats	0-1	L	1-1-1	Vallow	None	2,011
8	6/6	@ Connecticut Wolves	1-0	W-OT	2-1-1	Vallow	Wilson	2,175
9	6/8	PITTSBURGH RIVERHOUN	DS2-1	W	3-1-1	Onstad	Schweitzer, Nash	9,510
10	6/16	@ Hershey Wildcats	1-0	W	4-1-1	Vallow	Wolyniec	9,015
1	6/22	MONTREAL IMPACT	0-0	T-OT	4-1-2	Vallow	None	11,475
12	6/30	L. I. ROUGH RIDERS	3-1	W	5-1-2	Vallow	Daligcon (3)	10,362
13	3 7/6	@ Charlotte Eagles	0-1	L	5-2-2	Vallow	None	1,656
14	7/8	@ Richmond Kickers	1-2	L-OT	5-3-2	Vallow	Wilson	5,018
19	5 7/14	TORONTO LYNX	2-1	W-OT	6-3-2	Vallow	Mladenov, Steenkmap	12,333
10	6 7/20	L. I. ROUGH RIDERS	6-2	W	7-3-2	Vallow	Nash, Sedgewick, Mladenov,	10,533
12	7/25	MONTREAL IMPACT	2-1	W	8-3-2	Vallow	Gervais, Steenkamp	9,517
18	3 7/27	PITTSBURGH RIVERHOUN	DS2-2	T-OT	8-3-3	Andracki	Mladenov (2)	12,072
19	7/28	@ Pittsburgh Riverhounds	4-3	W-OT	9-3-3	Vallow	Mladenov (2), Steenkamp,	3,418
							Mitchell	
20		HERSHEY WILDCATS	1-0	W	10-3-3	Vallow	Steenkamp	10,644
2		PORTLAND TIMBERS	1-0	W-OT	11-3-3	Vallow	Mitchell	9,846
22		@ Montreal Impact	0-2	L	11-4-3	Vallow	None	N/A
2:		SEATTLE SOUNDERS	2-1	W	12-4-3	Vallow	Steenkamp, Wilson	11,177
24		@ Pittsburgh Riverhounds	0-1	L	12-5-3	Vallow	None	4,930
28	8/19	@ Montreal Impact	0-2	L	12-6-3	Vallow	None	1,342
20	6 8/24	TORONTO LYNX	2-1	W	13-6-3	Andracki	Steenkamp, Zavala	2,716
22	8/25	@ Toronto Lynx	0-0	Т	13-6-4	Andracki	None	3,844
28	8 8/31	@ L. I. Rough Riders	3-1	W	14-6-4	Andracki	Nash, Mladenov, T. Tanner	801
29		CONNECTICUT WOLVES	5-2	W	15-6-4	Andracki	Nash, Steenkamp, Wilson, Ow	n 10,105
30	9/8	L.I. ROUGH RIDERS	3-1	w	16-6-4	Andracki	Mitchell (2), J. Tanner	12,647
1								

14 Home Games Played 12 Road Games Played

Home Attendance Totals: 154,068

Home Average Attendance: 11,005 Road Attendance Totals: 36,237 Road Average Attendance: 3,220

RHINOS VS. A-LEAGUE

			RECO	RD					
<u>TEAM</u>	GP	GR	<u>HOME</u>	ROAD	<u>TOTAL</u>	<u>PTS</u>	<u>BP</u>	GF	GA
CHARLOTTE	1	0	0-0-0	0-1-0	0-1-0	0	0	0	1
CONNECTICUT	3	0	1-0-1	1-0-0	2-0-1	9	1	7	3
HERSHEY	3	0	1-0-0	1-1-0	2-1-0	8	0	2	1
LONG ISLAND	4	0	3-0-0	1-0-0	4-0-0	16	4	15	5
MONTREAL	4	0	1-0-1	0-2-0	1-2-1	5	0	2	5
NEW HAMPSHIRE	2	0	1-0-0	1-0-0	2-0-0	9	1	6	1
PITTSBURGH	4	0	1-0-1	1-1-0	2-1-1	9	1	8	7
PORTLAND	1	0	1-0-0	0-0-0	1-0-0	4	0	1	0
RICHMOND	1	0	0-0-0	0-1-0	0-1-0	0	0	1	2
SEATTLE	1	0	1-0-0	0-0-0	1-0-0	4	0	2	1
TORONTO	4	0	2-0-0	1-0-1	3-0-1	13	0	4	2
WESTERN MASS	2	0	1-0-0	1-0-0	1-0-0	9	1	5	1
TOTALS	26	0	11-0-3	5-6-1	16-6-4	68	6	43	27

Central Division	Pts	GP	w	L	Т	GF	GA	BP
Milwaukee Rampage	75	28	16	7	5	48	29	6
Minnesota Thunder	70	28	14	9	5	55	35	9
Cincinnati Riverhawks	35	28	8	20	0	35	68	6
Indiana Blast	29	28	6	18	4	29	67	1
Northeast Division	Pts	GP	w	L	т	GF	GA	BP
Rochester Raging Rhinos	72	28	17	8	3	38	25	1
Montreal Impact	72	28	16	9	3	39	29	5
Toronto Lynx	48	28	10	13	5	37	35	3
Pittsburgh Riverhounds	41	28	8	15	5	39	44	4
Pacific Division	Pts	GP	w	L	Т	GF	GA	BP
Seattle Sounders	107	28	23	4	1	71	27	14
Portland Timbers	63	28	13	12	3	47	39	8
Vancouver Whitecaps	54	28	11	12	5	41	39	5
El Paso Patriots	54	28	10	11	7	38	48	7
Calgary Storm	22	28	4	21	3	26	66	3
Atlantic Division	Pts	GP	w	L	Т	GF	GA	BP
Charleston Battery	89	28	19	3	6	46	16	7
Richmond Kickers	65	28	13	9	6	44	37	7
Atlanta Silverbacks	62	28	13	13	2	47	44	8
Charlotte Eagles	50	28	10	14	4	46	46	6
Hampton Roads Mariners	29	28	6	19	3	25	57	2

First Round (Two-leg aggregate)

Charleston, Rochester, Seattle and Milwaukee receive byes 9/5/02 Richmond 1-1 Atlanta 9/8/02 Atlanta 1-2 Richmond **Richmond advance on 3-2 aggregate**

9/4/02 Charlotte 1-0 Montreal 9/8/02 Montreal 1-0 Charlotte Aggregate drawn 1-1 Montreal advance on penalty kicks, 6-5

9/5/02 Portland 0-1 Vancouver 9/7/02 Vancouver 1-0 Portland **Vancouver advance on 2-0 aggregate**

9/5/02 El Paso 1-2 Minnesota 9/7/02 Minnesota 1-1 El Paso Minnesota advance 3-2 aggregate

Second Round (Two-legs aggregate)

9/13/02 Charleston 2-1 Richmond 9/15/02 Richmond 3-1 Charleston Toronto advance on 4-3 aggregate

9/12/02 Montreal 0-0 Rochester 9/14/02 Rochester 1-0 Montreal Rochester advance on 1-0 aggregate

9/13/02 Vancouver 2-0 Seattle 9/15/02 Seattle 2-6 Vancouver Vancouver advance on 8-2 aggregate

Second Round (Two-legs aggregate)


9/12/02 Minnesota 0-0 Milwaukee 9/14/02 Milwaukee 2-1 Minnesota **Minnesota advance on 2-1 aggregate**

<u>Semifinals (Two-legs aggregate)</u>

9/19/02 Richmond 1-1 Rochester 9/21/02 Rochester 0-0* Richmond aggregate drawn 1-1 Richmond advance on penalty kicks, 9-8

9/19/02 Vancouver 0-0 Milwaukee 9/21/02 Milwaukee 2-1* Vancouver Milwaukee advance on 2-1 aggregate after extra time

<u>A-League Championship</u> 9/28/02 Milwaukee 2-1* Richmond



2002 A-League Honors

A-League Champions: Milwaukee Rampage Runner-Up: Richmond Kickers MVP: Leighton O'Brien - Seattle Sounders Leading goal scorer: Fadi Afash – Portland Timbers McKinley Tennyson – Portland Timbers Eduardo Sebrango – Montreal Impact Goalkeeper of the Year: Dusty Hudock – Charleston Battery Rookie of the Year: Niki Budalic – Toronto Lynx Coach of the Year: Brian Schmetzer – Seattle Sounders Defender of the Year: Mark Watson – Charleston Battery

2002 All-League Teams

First Team	Position	Second Team
Dusty Hudock, Charleston Battery	Goalkeeper	Preston Burpo, Seattle Sounders
Gabriel Gervais, Montreal Impact	Defender	Craig Demmin, Rochester Rhinos
Deston Makumbu, Milwaukee Rampage	Defender	Linval Dixon, Charleston Battery
Mark Watson, Charleston Battery	Defender	Mark Schulte, Minnesota Thunder
Andrew Gregor, Seattle Sounders	Midfielder	Mauro Biello, Montreal Impact
Leighton O'Brien, Seattle Sounders	Midfielder	Luis DeGama, El Paso Patriots
Brian Piesner, Atlanta Silverbacks	Midfielder	Jose Gomez, Charlotte Eagles
Lenin Steenkamp, Rochester Rhinos	Midfielder	Steve Kindel, Vancouver Whitecaps
Brian Ching, Seattle Sounders	Forward	Fadi Afash, Portland Timbers
Eduardo Sebrango, Montreal Impact	Forward	Josh Henderson, Richmond Kickers
McKinley Tennyson, Portland Timbers	Forward	Johnny Menyongar, Minnesota Thunder
Leading Scorers	Goals Ass	ists Points

Deading scorers	Guais	U221212	Fonds	
McKinley Tennyson, Port	18	6	42	
Brian Ching, Sea	16	8	40	
Leighton O'Brien, Sea	13	11	37	
Fadi Afash, Port	18	0	36	
Eduardo Sebrango, Mont	18	0	36	

Goals				Assis	sts				
Fadi Afash, Port	18			Johnr	ıy Menyc	ongar, Minn	11		
McKinley Tennyson, Port	18			Leigh	Leighton O'Brien, Sea				
Eduardo Sebrango,	18			Brian	Piesner,	Atl	10		
Brian Ching, Sea	16			Darre	en Sawatz	zky, Sea	10		
Paul Conway, ChaB	13			Nicol	Nicola Vignjevic, Tor				
Leighton O'Brien, Sea	13						9		
Leading Goalkeepers	GP	MIN	GA	SO	GAA	W-L-T			
Dusty Hudock, ChaB	24	2,264	15	13	0.60	16-2-5			
Pat Onstad, Roc	21	1,920	16	10	0.75	13-5-2			
Greg Sutton, Mont	26	2,465	27	10	0.99	14-9-3			

2,166 24

2,307 28

1.00

1.09

6

8

20-4-0

14-7-4

Home Attendance	G	Total	Avg.
Rochester	14	140,109	10,008
Portland	14	87,648	6,261
Montreal	14	72,486	5,178
Seattle	14	57,223	4,087
Minnesota	14	54,072	3,862
Vancouver	14	52,762	3,769
Charleston	14	46,483	3,320
Richmond	14	34,029	2,431
Pittsburgh	14	31,829	2,274
El Paso	14	31,165	2,226
LEAGUE	252	764,55	3,034

24

26

Preston Burpo, Sea

Dan Popik, Mil

																	CAR	DS
NO	NAME		POS	<u>GP</u>	<u>GS</u>	<u>MIN</u>	G	A	PTS	<u>FG</u>	WG	OTG	<u>PKA</u>	PKS	<u>5 SHT</u>	<u>FLS</u>	<u>C</u>	<u>E</u>
23	STEENKA	MP, Lenin	М	28	28	2,521	8	3	19	2	2	2	0	0	60	46	2	0
9	SIMMONI	DS, Greg	F	26	19	1,594	6	6	18	4	4	0	0	0	60	61	4	0
10	MLADENO	OV, Stoian	Μ	24	24	2,097	5	6	16	4	0	0	1	1	32	46	1	0
17	AMANI-D	OVE, Hamisi		12	11	779	3	1	7	1	1	0	0	0	19	12	0	0
			F															
22	STEBBINS	, Dan	F	25	13	1,179	2	2	6	1	1	1	0	0	24	21	2	0
7	SUAREZ,	Гетос	М	25	14	1,283	2	2	6	1	1	0	1	1	16	26	1	2
15	NASH, Ma	artin	М	26	21	1,827	2	2	6	1	0	0	0	0	29	20	1	0
5		NKO, Yuri	Μ	21	9	978	2	1	5	1	2	0	0	0	6	32	3	0
20	TANNER,	Jimmy	F	24	8	1,032	2	1	5	0	1	1	0	0	16	30	2	0
11	SEDGEW		М	24	21	1,879	2	1	5	0	1	1	0	0	16	40	1	1
58	ZAVALA,	Carlos	D	17	2	404	2	0	4	1	1	0	2	2	3	4	0	0
21	WILSON,	Kirk	F	16	16	1,196	1	2	4	1	1	0	0	0	28	33	1	0
16	BANKOV,	Kalin	D	27	15	1,700	1	0	2	0	0	0	0	0	7	18	0	0
13	BALLANT	YNE, Jamal	F	4	0	131	0	1	1	0	0	0	0	0	0	3	0	0
4	SCHWEIT	ZER, Scott	D	27	27	2,452	0	1	1	0	0	0	0	0	2	23	3	1
19			М	1	0	4	0	0	0	0	0	0	0	0	0	0	0	0
	STOJANO	V, Dimitri																
18	KOROL, A	leksev	F	2	0	42	0	0	0	0	0	0	0	0	0	0	0	0
2	,	,		2	0	51	0	0	0	0	0	0	0	0	0	2	0	0
	DINUNZIO), Ryan	D															
8	TANNER,	-	М	12	5	427	0	0	0	0	0	0	0	0	3	9	1	0
24	VALLOW,		G	8	7	732	Õ	Õ	Õ	Õ	Õ	Õ	Õ	Ő	0	0 0	2	Õ
25	ONSTAD,		Ğ	21	21	1,918	ŏ	õ	õ	ŏ	õ	0 0	õ	Õ	Ő	1	1	1
6	WALTON		D	27	27	2,300	Õ	õ	Õ	Ő	Õ	0 0	Ő	Ő	2	22	3	0
3	DEMMIN,	-	D	26	25	2,358	Õ	õ	Õ	Ő	Õ	Õ	Ő	Ő	1	28	2	Õ
Ũ	221111111	orang	2	28	28	2,632	38	28	108	19	17	5	4	4	339	487	32	5
	TOTALS																	
	<u>NO</u>	<u>GOALKEEP</u>	PER	G	<u>GS</u>	MIN	<u>GA</u>	<u>S</u>	<u>VS</u>	GAA	<u>so</u>	w	<u>L</u>	<u>T</u>	<u>PKATT</u>	PKSCR	2	
	05			<u>P</u> 21	01	1 0 1 0	10		70	0.75	10	10	5	2	0	^		
	25	ONSTAD, Pa			21	1,918	16		<u>8</u>	0.75	10	13			0	0		
	24	VALLOW, So		8	7	732	9	_	27 0	1.10	1	4	3	1	1	1		
	1	ANDRACKI,		0	0	0	0		•	0	0	0	0	0	0	0		
	**2	PIRES, Dann	y	0 28	0	0	0 25		0 05	0 0.85	0 12*	0 17	0 8	0 3	0 1	0		
	*	TOTALS			28	2,632		_					8	3	1	1		
		- Pat Onstad a * - No longer v			v com	Dinea Ioi	r a snu	τουτ σ	on juiy	24 aga	unst Ch	ariotte						
		5																
	HINOS REC		<u>P W</u>			<u>T</u>			SCOR		1 st	2 nd	<u>от</u>	TOT	<u>SHOTS</u>		<u>TOTAI</u>	<u>.</u>
	OME		4 1			0			RHING		9	24	5	38	RHINOS		339	
	DAD	-	4 6	-		3			OPPO	NENT	12	11	2	25	OPPONE	ENTS	268	
т	OTAL	2	8 13	78		3												

RHINOS WHEN:	<u>W-L-T</u>		ADDITIONAL STATISTICS	
Scoring First Goal	15-2-1	<u>RHINOS</u>		OPPONENTS
Allowing First Goal	2-6-1	120	CORNER KICKS	112
Outshooting Opponent	10-5-2	86	OFFSIDES	64
Shots Are Tied	0-0-1	4	PENALTY KICKS	1
Outshot by Opponent	7-2-1	4	PENALTY KICKS SCORED	1
Leading at Halftime	5-0-0	487	FOULS	443
Tied at Halftime	11-3-2	32	CAUTIONS	50
Trailing at Halftime	1-5-1	5	EJECTIONS	1

								HOME
<u>GAME</u>	<u>DATE</u>	<u>OPPONENT</u> PITTSBURGH	<u>SCORE</u>	<u>W/L</u>	<u>RECORD</u>	GOALIE	<u>SCORERS</u>	<u>ATT</u>
1	5/4	RIVERHOUNDS CHARLESTON	2-1 ot	w	1-0-0	Vallow	Nash, Sebrango	11,031
2	5/10	BATTERY	2-1 ot	w	2-0-0	Onstad	Sedgewick, J. Tanner	8,348
3	5/18	@ Charlotte Eagles @ Pittsburgh	1-2	L	2-1-0	Vallow	Simmonds	1,042
4	5/24	Riverhounds MILWAUKEE	2-0	w	3-1-0	Onstad	Wilson, Mladenov	2,480
5	5/31	RAMPAGE @ Pittsburgh	1-2 ot	L	3-2-0	Onstad	Mladenov	9,858
6	6/2	Riverhounds @ Hampton Roads	0-0 ot	Т	3-2-1	Onstad	None	2,691
7	6/8	Mariners	2-0	W	4-2-1	Onstad	Simmonds, Steenkamp	805
8	6/9	@ Richmond Kickers ATLANTA	2-0	w	5-2-1	Onstad	Simmonds, Mladenov	2,691
9	6/14	SILVERBACKS	2-1	W	6-2-1	Onstad	Steenkamp (2)	9,958
10	6/21	@ Montreal Impact	0-1	\mathbf{L}	6-3-1	Onstad	None	2,151
11	6/29	@ Minnesota Thunder	1-1 ot	Т	6-3-2		Mladenov	3,710
12	7/4	RICHMOND KICKERS	1-0 ot	W	7-3-2	Onstad	Steenkamp	10,323
13	7/6	MONTREAL IMPACT	1-0 ot	w	8-3-2	Onstad	Stebbins	9,444
14	7/10	@ Montreal Impact	0-2	L	8-4-2	Onstad	None	2,147
15	7/13	TORONTO LYNX	2-0	W	9-4-2	Onstad	Suarez, Steenkamp	11,066
16	7/14	@ Toronto Lynx	0-2	L	9-5-2	Vallow	None	1,293
17	7/24	CHARLOTTE EAGLES	1-0	W	10-5-2	Onstad/Vallow	Zavala	9,868
18	7/26	MONTREAL IMPACT HAMPTON ROADS	1-2 ot	L	10-6-2	Onstad	Zavala	10,284
19	7/28	MARINERS	1-0	W	11-6-2	Vallow	J. Tanner	8,898
20	8/1	@ Charleston Battery	2-1	W	12-6-2	Vallow	Bankov, Lavryenenko	2,854
21	8/3	@ Atlanta Silverbacks PITTSBURGH	2-1 ot	w	13-6-2	Onstad	Steenkamp (2)	1,504
22	8/9	RIVERHOUNDS	1-0	w	14-6-2	Onstad	Simmonds	11,061
23	8/16	@ Cincinnati Riverhawks	3-1	W	15-6-2	Onstad	Amani-Dive (2), Stebbins	816
24	8/17	@ Indiana Blast	2-2	Т	15-6-3	Onstad	Amani-Dove	4,557
25	8/23	@ Toronto Lynx	1-2	L	15-7-3	Onstad	Simmonds	1,87
26	8/24	TORONTO LYNX	3-0	w	16-7-3	Onstad	Simmonds, Steenkamp	10,202
27	8/30	CHARLOTTE EAGLES	1-3	L	17-8-3	Onstad	Mladenov	10,510
28	9/1	MINNESOTA THUNDER	2-0	w	17-8-3	Onstad	Lavrynenko, Nash	9,257

14 Home Games Played 14 Road Games Played Home Attendance Totals: 140,103 Road Attendance Totals: 27,242 Average Home Attendance: 10,007 Average Road Attendance: 1,946

RHINOS VS. THE A-LEAGUE

			RECORE)				
<u>TEAM</u>	GP	HOME	ROAD	TOTAL	PTS	<u>BP</u>	GF	GA
ATLANTA	2	1-0-0	1-0-0	2-0-0	8	0	4	2
CHARLESTON	2	1-0-0	1-0-0	2-0-0	8	0	4	2
CHARLOTTE	3	1-1-0	0-1-0	1-2-0	4	0	3	5
CINCINNATI	1	0-0-0	1-0-0	1-0-0	4	0	3	1
HAMPTON ROADS	2	1-0-0	1-0-0	2-0-0	8	1	3	0
INDIANA	1	0-0-0	0-0-1	0-0-1	1	0	2	2
MILWAUKEE	1	0-1-0	0-0-0	0-1-0	0	0	1	2
MINNESOTA	2	1-0-0	0-0-1	1-0-1	2	0	3	1
MONTREAL	4	1-1-0	0-2-0	1-3-0	4	0	2	5
PITTSBURGH	4	2-0-0	1-0-1	3-0-1	13	0	5	1
RICHMOND	2	1-0-0	1-0-0	2-0-0	8	0	3	0
TORONTO	4	2-0-0	0-2-0	2-2-0	8	0	5	4
TOTALS	28	11-3-0	6-5-3	17-8-3	71	1	38	25

Central Division	Pts	GP	w	L	Т	GF	GA
Milwaukee Wave United	54	28	18	10	0	61	32
Minnesota Thunder	53	28	17	9	2	44	28
El Paso Patriots	30	28	9	16	3	33	48
Cincinnati Riverhawks	24	28	9	19	0	38	62
Indiana Blast	11	28	3	23	2	28	67
Northeast Division	Pts	GP	w	L	т	GF	GA
Montreal Impact	54	28	16	6	6	40	21
Rochester Raging Rhinos	51	28	15	7	6	55	36
Pittsburgh Riverhounds	49	28	15	9	4	50	41
Syracuse Salty Dogs	38	28	11	12	5	42	38
Toronto Lynx	37	28	11	13	4	29	38
Pacific Division	Pts	GP	w	L	Т	GF	GA
Seattle Sounders	53	28	16	7	5	45	24
Vancouver Whitecaps	52	28	15	6	7	45	24
Portland Timbers	47	28	15	11	2	39	33
Team Calgary	15	28	4	21	3	16	62
Southeast Division	Pts	GP	w	L	Т	GF	GA
Charleston Battery	52	28	15	6	7	41	27
Virginia Beach Mariners	47	28	14	9	5	51	34
Richmond Kickers	43	28	12	9	7	41	32
Charlotte Eagles	25	28	12	9	7	41	32
Atlanta Silverbacks	19	28	4	17	7	27	48

2003 A-League Playoff Review

Eastern Conference Semifinals

Sept. 5 Virginia Beach 0-1 Charleston Sept. 7 Charleston 4-1 Virginia Beach **Charleston advance on 4-2 aggregate**

Sept. 5 Rochester 2-1 Montreal Sept. 7 Montreal 0-0 Rochester **Rochester advance on 2-1 aggregate**

Eastern Conference Final

Sept. 12 Rochester 0-0 Charleston Sept. 14 Charleston 1-0 Rochester Charleston advance on 1-0 aggregate

Western Conference Semifinals

Sept. 5 Milwaukee 1-0 Minnesota Sept. 7 Minnesota 2-0* Milwaukee **Minnesota advance on 2-0 aggregate**

Sept. 5 Seattle 0-0 Vancouver Sept. 7 Vancouver 1-1* Seattle Aggregate drawn 1-1 Seattle advance on penalty kicks, 6-5

Western Conference Final

Sept. 12 Seattle 0-1 Minnesota Sept. 14 Minnesota 1-0 Seattle **Minnesota advance on 2-0 aggregate**

<u>A-League Championship</u>

Sept. 20 Charleston 3-0 Minnesota

2003 A-League Honors

A-League Champions: Charleston Battery
Runner-Up: Minnesota Thunder
MVP: Thiago Martins – Pittsburgh Riverhounds
Leading goal scorer: Thiago Martins – Pittsburgh Riverhounds
Goalkeeper of the Year: Greg Sutton – Montreal Impact
Rookie of the Year: David testo – Richmond Kickers
Coach of the Year: Bob Lilley – Montreal Impact
Defender of the Year: Gabriel Gervais – Montreal Impact

<u>2003 All-League Teams</u>

First Team	Position	Second Team
Greg Sutton, Montreal Impact	Goalkeeper	Rich Cullen, Seattle Sounders
Gabriel Gervais, Montreal Impact	Defender	Scott Schweitzer, Rochester Rhinos
Danny Jackson, Seattle Sounders	Defender	Steve Shak, Minnesota Thunder
John Wilson, Charleston Battery	Defender	Alan Woods, Atlanta Silverbacks
Andrew Gregor, Seattle Sounders	Defender	Ted Chronopoulos, Charleston Battery
Marco Feruzzi, Minnesota Thunder	Midfielder	Oliver Heald, Vancouver Whitecaps
Roland "Pato" Aguilera, Richmond Kickers	Midfielder	Ze Roberto, Montreal Impact
Ricardo Villar, Pittsburgh Riverhounds	Midfielder	David Testo, Richmond Kickers
Thiago Martins, Pittsburgh Riverhounds	Forward	Byron Alvarez, Portland Timbers
Doug Miller, Rochester Rhinos	Forward	Greg Howes, Milwaukee Wave United
Dante Washington, Virginia Beach Mariners	Forward	Kevin Jeffrey, Richmond Kickers

Leading Scorers	Goals	Assists	Points
Thiago Martins, Pitt	22	7	51
Doug Miller, Roc	17	4	38
Dante Washington, VB	18	1	37
Greg Howes, Mil	11	12	34
Todd Dusosky, Mil	11	7	29

Goals

Thiago Martins, Pitt
Dante Washington, VB
Doug Miller
Byron Alvarez, Port
Todd Dusosky, Mil
McKinley Tennyson, Port
Greg Howes, Mil

Assists	
Greg Howes, Mil	12
Ricardi Villar, Pitt	12
Roland "Pato" Aguilera, Rich	9
Hugo Alcaraz, Port	9
Kevin Jeffrey, Rich	9
John Ball, Mil	8

Leading Goalkeepers	GP	MIN	GA	SO	GAA	W-L-T
Greg Sutton, Mont	26	2,463	20	11	0.73	15-6-5
Rich Cullen, Sea	19	1,814	15	9	0.74	12-3-4
Michael Franks, Van	22	2,111	18	9	0.77	13-4-5
Dusty Hudock, ChaB	23	2,083	20	11	0.86	14-5-3
Josh Saunders, Port	16	1,493	15	6	0.90	10-4-2

Home Attendance	G	Total	Avg.
Rochester	14	142,370	10,169
Montreal	14	101,307	7,236
Syracuse	14	96,385	6,885
Portland	14	82,193	5,871
Vancouver	14	60,085	4,292
Minnesota	14	57,411	4,101
Charleston	14	55,572	3,969
Seattle	14	47,000	3,357
Toronto	14	37,112	2,651
Indiana	14	34,505	2,465
LEAGUE	266	887,191	3,335



																C	ARDS
NO	NAME	PO	GP	GS	MIN	G	<u>A</u>	PTS	WG	OTG	PKA	PKS	5	SHT	FLS	<u>C</u>	<u>E</u>
19	MILLER, Doug	F	28	27	2,316	17	4	38	6	1	0	0		78	26	4	0
15	VALENCIA, Gabe	F	5	3	247	1	1	3	0	0	0	0		5	6	1	0
	<i>W/ Syracuse</i>		20		1,542	9	1	19						27	19		
	TOTALS		25		1,789	10	2	22						32	25		
24	FULLER, Ian	F	22	16	1,332	8	4	20	4	0	0	0		22	27	3	0
21	WILSON, Kirk	Μ	26	24	2,150	4	6	14	0	0	0	0		32	70	7	0
7	SUAREZ, Temoc	М	28	17	1,572	3	5	11	1	0	0	0		17	25	3	1
12	HAYES, David	Μ	28	23	2,167	3	5	11	0	0	1	1		30	19	1	0
10	MLADENOV, Stoian	Μ	24	23	2,084	2	6	10	1	0	0	0		43	30	2	0
23	STEENKAMP, Lenin	Μ	26	26	2,375	3	4	10	1	0	0	0		34	44	4	0
8	COMMODORE, Free	d F	20	5	643	4	1	9	0	0	0	0		26	19	2	0
22	MITCHELL, Jamel	F	22	0	382	2	1	5	0	0	0	0		9	3	0	0
9	PACO, Viktor	F	11	6	490	2	1	5	0	0	0	0		14	3	0	0
3	DEMMIN, Craig	D	26	26	2,384	1	2	4	0	1	0	0		3	41	2	1
5	LAVRYNENKO, Yuri	D	17	12	1,105	1	1	3	0	0	0	0		3	24	2	0
11	SEDGEWICK, Bill	D	28	28	2,557	1	1	3	0	0	0	0		13	44	5	0
6	MENDES, Carlos	D	20	15	1,425	1	0	2	0	0	0	0		4	15	0	0
16	TSAKIRIS, Shaun	М	1	0	8	0	0	0	0	0	0	0		0	0	0	0
	W/ Syracuse		14		908	0	2	2	0	0	0	0		12	19		
	TOTALS		15		916	0	2	2	0	0	0	0		12	19		
4	SCHWEITZER, Scott	D	26	26	2,375	0	2	2	0	0	0	0		2	27	6	0
20	ROCHA, Maurizio	Μ	5	0	90	0	0	0	0	0	0	0		3	1	0	0
18	KACZANOWSKI,	Μ	3	1	104	0	0	0	0	0	0	0		0	0	0	0
	Nate																
2	DiNUNZIO, Ryan	D	21	6	729	0	0	0	0	0	0	0		3	12	4	0
1	ANDRACKI, Billy	GK	25	25	2,366	0	0	0	0	0	0	0		0	0	1	0
	OWN					2			1								
	TOTALS		28	28	2,656	55	52	152	15	2	1	1		344	445	50	2
	NO GOALK	EEPER	GP	GS	MIN	GA	57	rs o	SAA	SO	<u>w</u> 1	T		PKAT	г рк	SCR	
	25 JOHNSO	N. Soren	2	2	200	2	1		.90	1	1 0			0		0	
	1 ANDRAC		26	26	2,456	34	9	8 1	.24	8	14 7	5		2		2	
	TOTALS		28	28	2,656	36	11	111	.21	9	15 7	6		2		2	
RH	IINOS RECORD	<u>GP</u>	<u>w</u> 1	<u>L</u>	T			SCORI	NG	1 st	<u>2nd (</u>	<u>T T</u>	<u>'OT</u>	SH	OTS		TOTAL
	NAL	14	o ,	.					~	00	07	0					244
	DME	14			4			RHINO		26			55	RHIN			344
	DAD D TALS	14 28			2 6			OPPON	1 CTN.I.	14	21	1	34	OPPC	DNENTS	0	284
т	JTALS	28	15	2	0												
	RHINOS WHEN:		W-L-T							ADDI	TIONAL	STATI	STIC	s			
	Scoring First Goal		12-3-2				1	RHINO	s						OPPC	ONEN	TS
	All and a River Could		404				-	100			CODATES	171 0170					

Scoring First Goal	12-3-2	<u>RHINOS</u>		OPPONENTS
Allowing First Goal	4-3-4	155	CORNER KICKS	115
Outshooting Opponent	8-3-4	99	OFFSIDES	40
Shots Are Tied	1-1-1	1	PENALTY KICKS	2
Outshot by Opponent	7-4-0	1	PENALTY KICKS SCORED	2
Leading at Halftime	12-2-1	445	FOULS	410
Tied at Halftime	2-0-6	50	CAUTIONS	67
Trailing at Halftime	1-4-0	2	EJECTIONS	6

GAME	DATE	OPPONENT	SCORE	W/L/T	RECORD	GOALIE	SCORERS	ATT
1	5/2	ATLANTA SILVERBACKS	2-2 OT	Т	0-0-1	Andracki	Miller (2)	10,026
2	5/9	@ Virginia Beach	0-3	г	0-1-1	Andracki	None	701
3	5/11	@ Atlanta Silverbacks	2-0	w	1-1-1	Andracki	Miller (2)	721
4	5/17	PITTSBURGH						
		RIVERHOUNDS	2-1	w	2-1-1	Andracki	Paco, Steenkamp	9,063
5	5/19	@ Toronto Lynx	1-1	Т	2-1-2	Andracki	Hayes	1,594
6	5/23	@ Syracuse Salty Dogs	2-0	w	3-1-2	Andracli	Miller, Wilson	8,057
7	5/24	SYRACUSE SALTY DOGS	1-2	L	3-2-2	Andracki	Own Goal	8,495
8	5/31	@ Pittsburgh Riverhounds	3-1	w	4-2-2	Andracki	Steenkamp, Miller, Fuller	1,277
9	6/7	PITTSBURGH						
		RIVERHOUNDS	2-0	W	5-2-2	Andracki	Own Goal, Suarez	9,173
10	6/14	@ Minnesota Thunder	2-1	w	6-2-2	Andracki	Fuller, Miller	4,881
11	6/15	@ Milwaukee Rampage	3-0	W	7-2-2	Andracki	Fuller, Miller, Wilson	2,468
12	6/20	MONTREAL IMPACT	2-3 OT	L	7-3-2	Andracki	Miller, Steenkamp	10,159
13	6/22	@ Montreal Impact	0-1	L	7-4-2	Andracki	None	5,961
14	6/28	MONTREAL IMPACT	2-0	W	8-4-2	Andracki	Mladenov, Miller	11,624
15	7/4	TORONTO LYNX	6-1	w	9-4-2	Andracki	Paco, Miller, Sedgewick,	11,349
							Commodore (3)	
16	7/6	@ Toronto Lynx	2-0	W	10-4-2	Andracki	Suarez, Wilson	2,884
17	7/11	VIRGINIA BEACH						
		MARINERS	3-2 OT	W	11-4-2	Andracki	Miller (2), Demmin	10,060
18	7/19	@ Charleston Battery	2-1 OT	W	12-4-2	Andracki	Miller, Mitchell	3,012
19	7/22	@ Richmond Kickers	0-2	L	12-5-2	Andracki	None	1,000
20	7/25	RICHMOND KICKERS	2-2 OT	Т	12-5-3	Andracki	Lavrinenko, Wilson	10,436
21 22	7/27 8/1	CHARLESTON BATTERY	2-2 OT 1-0	T	12-5-4 13-5-4	Andracki	Fuller, Commodore	9,487
22	8/1 8/3	TORONTO LYNX	1-0 2-2 OT	W T	13-5-4	Andracki Andracki	Fuller	10,324
23 24	8/3 8/9	SYRACUSE SALTY DOGS	2-2 OT 3-4	=	13-5-5 13-6-5		Miller, Mladenov	8,889
24 25	8/9 8/13	@ Pittsburgh Riverhounds	3-4 0-0	L T	13-6-5	Andracki	Hayes, Miller, Valencia None	2,143
25 26	8/13 8/16	@ Montreal Impact ATLANTA SILVERBACKS		w	13-6-6 14-6-6	Johnson		9,414
20	0/10	A I LANTA SILVERBACKS	3-0	w	14-0-0	Andracki	Fuller (2), Mendes	10,663
27	8/23	RICHMOND KICKERS	3-2	w	15-6-6	Johnson	Hayes, Miller, Fuller	12,622
28	8/29	@ Syracuse Salty Dogs	2-3	L	15-7-6	Andracki	Suarez, Mitchell	9,354

14 Home Games Played 14 Road Games Played Home Attendance Totals: 151,724 Home Average Attendance: 10,837 Road Attendance Totals: 41,113 Road Average Attendance: 3,163

RHINOS VS. THE A-LEAGUE

			RECORD					
TEAM	GP	HOME	ROAD	TOTAL	PTS	GF	GA	
ATLANTA	3	1-0-1	1-0-0	2-0-1	7	7	2	
CHARLESTON	2	0-0-1	1-0-0	1-0-1	4	4	3	
VIRGINIA BEACH	2	1-0-0	0-1-0	1-1-0	3	3	5	
MILWAUKEE	1	0-0-0	1-0-0	1-0-0	3	3	0	
MINNESOTA	1	0-0-0	1-0-0	1-0-0	3	2	1	
MONTREAL	4	1-1-0	0-1-1	1-2-1	4	4	4	
PITTSBURGH	4	2-0-0	1-1-0	3-1-0	9	10	6	
RICHMOND	3	1-0-1	0-1-0	1-1-1	4	5	6	
SYRACUSE	4	0-1-1	1-1-0	1-2-1	4	7	7	
TORONTO	4	2-0-0	1-0-1	3-0-1	10	10	2	
TOTALS	28	8-2-4	7-5-2	15-7-6	51	55	36	

Eastern Conference	Pts	GP	w	L	Т	GF	GA
Montreal Impact	56	28	17	6	5	36	15
Richmond Kickers	54	28	17	8	3	44	29
Syracuse Salty Dogs	50	28	15	8	5	40	29
Rochester Raging Rhinos	48	28	15	10	3	36	32
Atlanta Silverbacks	45	28	14	11	3	36	32
Virginia Beach Mariners	36	28	11	14	3	43	41
Toronto Lynx	32	28	10	16	2	38	50
Charleston Battery	27	28	7	15	6	30	39
Puerto Rico Islanders	21	28	5	17	6	22	48
Western Conference	Pts	GP	w	L	т	GF	GA
Portland Timbers	57	28	18	7	3	58	30
Vancouver Whitecaps	47	28	14	9	5	38	29
Minnesota Thunder	45	28	13	9	6	33	23
Seattle Sounders	43	28	13	11	4	40	34
Milwaukee Wave United	40	28	12	12	4	44	48
Calgary Mustangs	18	28	4	18	6	30	51
Edmonton FC	18	28	4	18	6	19	56

2004 A-League Playoff Review

Eastern Conference Semifinals

Sept. 3 Richmond 0-1 Syracuse Sept. 5 Syracuse 1-2* Richmond Aggregate drawn 2-2 after extra time Syracuse advance on penalties, 5-4

Sept. 3 Rochester 0-1 Montreal Sept. 5 Montreal 1-0 Rochester Montreal advance on 2-0 aggregate

Eastern Conference Final

Sept. 10 Syracuse 0-2 Montreal Sept. 12 Montreal 1-1 Syracuse Montreal advance on 3-1 aggregate

Western Conference Semifinals

Sept. 1 Portland 2-1 Seattle Sept. 5 Seattle 2-0* Portland Seattle advance on 3-2 aggregate

Sept. 3 Vancouver 2-0 Minnesota Sept. 5 Minnesota 0-1 Vancouver Vancouver advance on 3-0 aggregate

Western Conference Final

Sept. 10 Seattle 1-0 Vancouver Sept. 12 Vancouver 1-1 Seattle Seattle advance on 2-1 aggregate

<u>A-League Championship</u>

Sept. 18 Montreal 2-0 Seattle

2004 A-League Honors

A-League Champions: Montreal Impact
Runner-Up: Seattle Sounders
MVP: Greg Sutton – Montreal Impact
Leading goal scorer: Dante Washington - Virginia Beach Mariners Alan Gordon - Portland Timbers
Goalkeeper of the Year: Greg Sutton – Montreal Impact
Rookie of the Year: Alan Gordon - Portland Timbers
Coach of the Year: Bobby Howe – Portland Timbers
Defender of the Year: Gabriel Gervais – Montreal Impact
Executive of the Year: Jim Taylor – Portland Timbers

2004 All-League Teams

First Team	Position	Second Team
Greg Sutton, Montreal Impact	Goalkeeper	Joe Warren, Minnesota Thunder
Gabriel Gervais, Montreal Impact	Defender	Craig Demmin, Rochester Rhinos
Duston Brannan, Minnesota Thunder	Defender	Nevio Pizzolitto, Montreal Impact
Peter Luzak, Richmond Kickers	Defender	Mark Watson, Charleston Battery
Mauro Biello, Montreal Impact	Midfielder	Hugo Alcaraz-Cuellar, Portland Timbers
Sandro Grande, Montreal Impact	Midfielder	Justin Evans, Charleston Battery
Alex Pineda-Chacon, Atlanta Silverbacks	Midfielder	Alfredo Valente, Vancouver Whitecaps
Johnny Torres, Milwaukee Wave United	Midfielder	Richie Williams, Richmond Kickers
Byron Alvarez, Portland Timbers	Forward	Mac Cozier, Atlanta Silverbacks
Alan Gordon, Portland Timbers	Forward	Ali Gerba, Toronto Lynx
Dante Washington, Virginia Beach Mariners	Forward	Greg Howes, Milwaukee Wave United

Leading Scorers		Goals	Assists	Points
Dante Washington, VB		17	6	40
Byron Alvarez, Port		16	4	36
Alan Gordon, Port		17	1	35
Ali Gerba, Tor		15	4	34
Johnny Torres, Mil		11	8	30
Goals			Assists	
Alan Gordon, Port	17		Hugo Alcaraz-Cuellar, Port	10

17

16 15

12

Dante Washington, VB

Byron Alvarez, Port

Ali Gerba, Tor Mac Cozier, Atl

Hugo Alcaraz-Cuellar, Port	10
Carlos Garcia, VB	9
Chris Carrieri, Roc	8
Greg Howes, Mil	8
Johnny Torres, Mil	8

A-LEAGUE 2004 Regular Season

Leading Goalkeepers	GP	MIN	GA	SO	GAA	W-L-T
Greg Sutton, Mont	25	2,355	14	16	0.54	14-5-5
Joe Warren, Minn	27	2,621	20	15	0.69	13-8-6
Theo Zagar, Tor	20	1,820	17	9	0.84	12-7-1
Alex Marques, Van	19	1,779	17	9	0.86	12-6-1
Ronnie Pascale, Rich	28	2,662	29	8	0.98	17-8-3

Home Attendance	G	Total	Avg.
Rochester	14	142,527	10,181
Montreal	14	129,901	9,279
Syracuse	14	89,421	6,387
Portland	14	73,931	5,281
Vancouver	14	67,668	4,833
Puerto Rico	14	54,441	3,889
Charleston	14	52,005	3,742
Minnesota	14	41,454	2,961
Seattle	14	40,232	2,874
Toronto	14	34,217	2,444
LEAGUE	22	3,864,966	3,879



A-LEAGUE 2004 Regular Season

					~												
																CAR	
NO	NAME		POS	<u>GP</u>	GS	$\overline{\mathbf{MIN}}$	<u>G</u>	<u>A</u>	PTS	WG	OTG	<u>PKA</u>	PKS	<u>SHT</u>	<u>FLS</u>	<u>C</u>	<u>E</u>
15	CARRI	ERI, Chris	F	27	24	1,981	8	8	24	4	0	0	0	51	22	3	1
12	WOOL	FOLK, Corey	F	26	11	1,385	9	1	19	2	0	0	0	31	21	1	0
21	WILSO	N, Kirk	М	27	27	2,228	4	2	10	1	0	0	0	33	67	5	0
7	AGUIL	ERA, Pato	М	13	7	688	2	1	5	1	0	1	1	9	10	2	0
	w/ Vir.	Beach		5			2	1	5					18	6		
	TOTA	LS		18	7	688	4	2	10	1				27	16	2	
19	MILLEI	R, Doug	F	23	11	1,124	4	0	8	2	0	1	1	20	13	1	1
11	SEDGE	WICK, Bill	D	27	25	2,280	2	3	7	0	0	0	0	17	34	8	0
13	DELGA	ADO, Noah	F	23	18	1,396	1	3	5	1	0	0	0	14	17	2	0
17	WRIGH	IT, David	D	27	26	2,389	2	0	4	1	0	0	0	11	30	5	0
10	TROUT		М	27	16	1,453	2	0	4	1	0	0	0	14	17	1	0
8		NS, Shaun	М	20	18	1,306	0	4	4	0	0	0	0	12	16	8	1
9		TT, Yari	M	19	5	625	1	1	3	0	0	0	0	11	21	5	0
24	FULLE	,	F	14	13	985	0	3	3	Õ	Õ	Õ	Õ	16	23	3	Õ
23		KAMP, Lenin	M	25	8	1,057	1	Õ	2	ĩ	Õ	Õ	Õ	13	18	1	Õ
3		IN, Craig	D	26	26	2,400	0	1	1	0	Õ	Õ	Õ	5	34	2	Õ
26		00, Carlos	D	17	7	944	õ	i	1	õ	õ	õ	0 0	5	18	ō	õ
25		N, John	D	22	21	1,685	õ	Ō	Ō	õ	õ	õ	0 0	6	22	ĩ	õ
6		ES, Carlos	D	17	12	1,072	õ	õ	Õ	õ	Õ	õ	0	3	15	Ō	õ
20	NETO		M	16	4	618	õ	ŏ	õ	õ	Ő	Ő	Ő	3	16	1	ŏ
16	PILARS	KI lan	M	8	0	133	ŏ	õ	õ	Ő	0	0	0	0	2	Ō	0 0
17		OUT, Jefferson	F	5	0	56	ő	õ	õ	Ő	0	0	0 0	2	0	Ő	0
7	BLAKE		F	1	0	28	ŏ	Ő	õ	Ő	0	0	0	1	1	õ	0 0
22	ZAGAH		GK	20	20	1,820	õ	ŏ	õ	õ	Ő	Ő	Ő	0	Ō	1	ŏ
1		ON, Soren	GK	8	8	760	õ	õ	õ	õ	Ő	Ő	Ő	õ	õ	1	ŏ
-	TOTA	,	OI	28	28	2,580	35	28	98	15	ŏ	2	2	279	411	51	3
	<u>NO</u>	GOALKEEP	<u>ER</u>	<u>GP</u>	<u>GS</u>	MIN	<u>GA</u>	<u>svs</u>	GAI	<u>A S</u>	_	L	<u>T</u>	<u>PKATT</u>	PKS	<u>CR</u>	
	22	ZAGAR, Theo	C	20	20	1,820	17	68	0.84) 12	7	1	2	2		
	1	JOHNSON, So	oren	8	8	760	15	43	1.77	7 2	2 3	3	2	2	2		
		TOTALS		28	28	2,580	32	111	1.11	1 1	1 15	10	3	4	4		
RHIN	OS REC	ORD GI	_	L	<u>1</u>			SC	ORINO		1 st 2 nd		TOT	SHOTS	-		TAL
HOM		14		2	2				INOS		23 13		36	RHINO			79
ROAL		14		8	1			OF	PONEN	JT	9 23	0	32	OPPON	IENTS	2	85
TOT	LS	28	3 15	10	3												
	HINOS		<u>W-L</u>	<u>-T</u>						<u>i</u>	ADDITIC	NAL ST	ATISTIC	<u>'S</u>			
So	coring Fi	irst Goal	14-1-	-2				RH	INOS					<u>(</u>	OPPON	ENTS	

Scoring First Goal	14-1-2	<u>RHINOS</u>		<u>OPPONENTS</u>
Allowing First Goal	2-8-1	148	CORNER KICKS	80
Outshooting Opponent	9-3-1	100	OFFSIDES	73
Shots Are Tied	0-1-0	2	PENALTY KICKS	4
Outshot by Opponent	6-6-2	2	PENALTY KICKS SCORED	4
Leading at Halftime	11-0-1	411	FOULS	376
Tied at Halftime	4-8-2	51	CAUTIONS	45
Trailing at Halftime	0-2-1	2	EJECTIONS	6

GAI	ME	DATE OPPONENT	SCORE	RESULT	RECORD	GK	SCORERS	ATT
1	5/1	TORONTO LYNX	4-0	W	1-0-0	Zagar	Carrieri	9,698
2	5/T	PUERTO RICO ISLANDERS	3-0	W	2-0-0	Zagar	Wright,	9,051
3	5/14	@ Syracuse Salty Dogs	1-1OT	Т	2-0-1	Zagar	Woolfolk	6,845
4	5/16	@ Toronto Lynx	1-2	L	2-1-1	Zagar		2,187
EX	5/17	CHICAGO FIRE (MLS)	2-1	W		Johnson	Delgado	8,784
5	5/22	SYRACUSE SALTY DOGS	1-0	w	3-1-1	Zagar	Miller	10,080
6	5/27	@ Puerto Rico Islanders	1-0	W	4-1-1	Zagar	Woolfolk	2,751
7	5/29	@ Puerto Rico Islanders	2-1	W	5-1-1	Johnson	Woolfolk	3,190
8	6/4	TORONTO LYNX	2-0	w	6-1-1	Zagar	Carrieri	9,452
9	6/6	ATLANTA SILVERBACKS	0-1	L	6-2-1	Zagar		9,114
10	6/12	VIR. BEACH MARINERS	2-1	w	7-2-1	Zagar	Carrieri	10,156
11	6/17	@ Portland Timbers	2-1	W	8-2-1	Zagar	Miller	5,018
12	6/19	@ Seattle Sounders	1-0	W	9-2-1	Johnson	Carrieri	3,850
EX	6/23	D.C. UNITED (MLS)	0-2	L	9-2-1	Zagar/		14,426
						Johnson		
13	6/26	RICHMOND KICKERS	1-0	w	10-2-1	Zagar	K. Wilson	10,162
USOC	6/30	CHI. FIRE RESERVES (PDL)	1-0	W	10-2-1	Zagar	Demmin	7,654
14	7/7	@ Montreal Impact	0-1	L	10-3-1	Zagar		9,078
15	7/9	MONTREAL IMPACT	0-1	L	10-4-1	Zagar		11,168
16	7/11	CHARLESTON BATTERY	1-0	w	11-4-1	Johnson	Aguilera	9,857
17	7/17	@ Virginia Beach Mariners	0-4	L	11-5-1	Johnson		1,106
18	7/18	@ Richmond Kickers	1-0	W	12-5-1	Zagar	Steenkamp	1,432
USOC	7/20	@ New England (MLS)	1-1 (3-	1 PKs)W	12-5-1	Zagar	Wilson	1,512
19	7/23	@ Richmond Kickers	1-4	L	12-6-1	Zagar	Allnutt	2,579
20	7/24	@ Virginia Beach Mariners	0-3	L	12-7-1	Johnson		903
21	7/30	MINNESOTA THUNDER	2-1	W	13-7-1	Zagar	Trout	10,631
22	8/1	@ Syracuse Salty Dogs	1-2	L	13-8-1	Zagar	Miller	8,048
USOC		CHARLESTON BATTERY	0-1	L	13-8-1	Zagar		7,016
23	8/6	SYRACUSE SALTY DOGS	1-1	Т	13-8-2	Johnson	Aguilera	10,527
24	8/8	CHARLESTON BATTERY	1-1	Т	13-8-3	Johnson	Woolfolk	9,566
25	8/13	@ Charleston Battery	1-5	\mathbf{L}	13-9-3	Johnson	K. Wilson	2,928
26	8/15	@ Atlanta Silverbacks	1-2	\mathbf{L}	13-10-3	Zagar	Wright	1,642
27	8/25	ATLANTA SILVERBACKS	3-0	W	14-10-3	Zagar	Carrieri (2)	10,358
28	8/27	MONTREAL IMPACT	2-0	w	15-10-3	Zagar	Woolfolk	12,707

14 Home Games Played Home Attendance Totals: 142,527 Home Average Attendance: 10,181 14 Road Games Played Road Attendance Totals: 51,557 Road Average Attendance: 3,682

RHINOS VS. THE A-LEAGUE

TEAM	GP	HOME	ROAD	TOTAL	PTS	GF	GA
ATLANTA	3	1-1-0	0-1-0	1-2-0	1	4	3
CHARLESTON	3	1-0-1	0-1-0	1-1-1	4	3	6
MINNESOTA	1	1-0-0	0-0-0	1-0-0	3	2	1
MONTREAL	3	1-1-0	0-1-0	1-2-0	3	2	2
PORTLAND	1	0-0-0	1-0-0	1-0-0	3	2	1
PUERTO RICO	3	1-0-0	2-0-0	3-0-0	9	6	1
RICHMOND	3	1-0-0	1-1-0	2-1-0	6	3	4
SEATTLE	1	0-0-0	1-0-0	1-0-0	3	1	0
SYRACUSE	4	1-0-1	0-1-1	1-1-2	5	4	4
TORONTO	3	2-0-0	0-1-0	2-1-0	6	7	2
VIRGINIA BEACH	3	1-0-0	0-2-0	1-2-0	3	2	8
TOTALS	28	10-2-2	5-10-1	15-10-3	48	36	32

USL First Division	<u>Pts</u>	<u>GP</u>	W	L	<u>T</u>	<u>GF</u>	<u>GA</u>
Montreal Impact	61	28	18	3	7	37	15
Rochester Raging Rhinos	51	28	15	7	6	45	27
Vancouver Whitecaps	45	28	12	7	9	37	21
Seattle Sounders	44	28	11	6	11	33	25
Portland Timbers	39	28	10	9	9	40	42
Richmond Kickers	39	28	10	9	9	28	30
Puerto Rico Islanders	38	28	10	10	8	46	43
Atlanta Silverbacks	33	28	10	15	3	40	52
Charleston Battery	32	28	9	14	5	27	36
Minnesota Thunder	31	28	7	11	10	37	42
Virginia Beach Mariners	28	28	7	14	7	26	39
Toronto Lynx	17	28	3	17	8	26	50

The standard FIFA (3-1-0) system awards three points for a regulation or overtime victory. In the case of a tie, each team will be awarded one point.

2005 A-LEAGUE PLAYOFF REVIEW

<u>First Round</u>

Montreal and Rochester receive a bye Sept. 16 Richmond 0-0 Vancouver Sept. 18 Vancouver 0-0* Richmiond Aggregate drawn 0-0 Richmond advance on PK's, 5-4

Sept. 16 Portland 0-1 Seattle Sept. 18 Seattle 2-0 Portland Seattle advance on 3-0 aggregate

Semifinals

Sept. 23 Richmond 3-1 Rochester Sept. 25 Rochester 1-1 Richmond Richmond advance on 4-2 aggregate

Sept. 23 Seattle 2-2 Montreal Sept. 25 Montreal 2-1 Seattle Seattle advance on 4-3 aggregate

USL First Division Championship Oct. 1 Seattle 1-1* Richmond

Seattle win on PK's, 4-3

2005 A-League Honors

A-League Champions: Seattle Sounders Runner-Up: Richmond Kickers **MVP:** Jason Jordan – Vancouver Whitecaps Leading goal scorer: Jason Jordan – Vancouver Whitecaps Goalkeeper of the Year: Greg Sutton - Montreal Impact Rookie of the Year: Dan Kennedy – Puerto Rico Islanders Coach of the Year: Nick DeSantis - Montreal Impact **Defender of the Year:** Taylor Graham – Seattle Sounders

2005 All-League Teams

First Team

Greg Sutton, Montreal Impact	Goalkeeper	Preston Burpo, Seattle Sounders
Gabriel Gervais, Montreal Impact	Defender	Ben Hollingsworth Charleston Battery
Taylor Graham, Seattle Sounders	Defender	Peter Luzak, Richmond Kickers
Scot Thompson, Portland Timbers	Defender	Nevio Pizzolitto, Montreal Impact
Mauro Biello, Montreal Impact	Midfielder	Darren Caskey, Virginia Beach Mariners
Hugo Alcaraz-Cuellar, Portland Timbers	Midfielder	Jeff Matteo, Minnesota Thunder
Steve Klein, Vancouver Whitecaps	Midfielder	Rodrigo Rios, Atlanta Silverbacks
Kirk Wilson, Rochester Rhinos	Midfielder	Petter Villegas, Puerto Rico Islanders
Fabian Dawkins, Atlanta Silverbacks	Forward	Dan Antoniuk, Portland Timbers
Jason Jordan, Vancouver Whitecaps	Forward	Johnny Menyongar, Minnesota Thunder
Mauricio Salles, Puerto Rico Islanders	Forward	Melvin Tarley, Minnesota Thunder

Position

Second Team

Leading Scorers		Goals	Assists	Points
Dante Washington, VB		17	6	40
Byron Alvarez, Port		16	4	36
Alan Gordon, Port		17	1	35
Ali Gerba, Tor		15	4	34
Johnny Torres, Mil		11	8	30
Goals			Assists	
Jason Jordan, Van	17		Hugo Alacraz-Cuellar, Por	12
Fabian Dawkins, Atl	15		Petter Villegas, PR	6
Mauricio Salles, PR	14		Noah Delgado, PR	6
Dan Antoniuk, Port	13		Rodrigo Rios, Atl	6
Kirk Wilson, Roc	9		Kirk Wilsonm Roc	5
Byron Alvarez, Port	9		Darren Caskey, VB	5
Corey Woolfolk, PR	9		Corey Woolfolk, PR	5
Mauro Biello, Mont	9		Johnny Menyongar, Min	5
			Martin Nash, Van	5

Leading Goalkeepers	GP	MIN	GA	SO	GAA	Wins
Greg Sutton, Mon	24	2,160	11	15	0.46	15
Preston Burpo, Sea	27	2,430	23	12	0.85	11
Michael Franks, Van	17	1,530	15	7	0.88	7
Scott Vallow, Roc	25	2,250	23	9	0.92	13
Ronnie Pascale, Ric	28	2,475	28	7	1.02	10

Home Attendance	G	Total	Avg.
Montreal	14	156,458	11,176
Rochester	14	133,973	9,570
Portland	14	77,738	5,553
Puerto Rico	14	71,544	5,110
Vancouver	14	71,202	5,086
Charleston	14	51,080	3,649
Minnesota	14	43,886	3,135
Seattle	14	40,392	2,885
Richmond	14	37,155	2,654
Toronto	14	34,552	2,468
Atlanta	14	25,274	1,805
Virginia Beach	14	17,363	1,240
LEAGUE	168	760,617	4,527



																	CAR	DS
<u>NO</u>	<u>NAME</u>			<u>POS</u>	<u>GP</u>			<u>G</u>	<u>A</u>	<u>PTS</u>	WG	<u>OTG</u>	<u> PKA</u>	<u>PKS</u>	<u>SHT</u>	<u>FLS</u>	<u>C</u>	<u>E</u>
21	WILSO			M	22	20	1,758	9	5	23	3	0	0	0	42	46	6	0
6		IOS, Jonatha	n	F	20	18	1,551	5	4	14	3	0	0	0	29	36	4	0
9 17		S, Greg BAJAL, Maur	~	M F	19 18	8 18	865 1,306	5 3	1 4	11 10	2 1	0 0	0 1	0 0	33 43	21 32	1 2	0 0
35		NEZ, Rey	0	M	15	7	781	4	4	9	1	0	0	0	43 18	22	1	0
7		ERA, Pato		M	23	17	926	4	1	9	1	Ő	ŏ	ŏ	26	16	2	õ
13	BALL, J			M	18	15	1,397	4	1	9	0	Õ	Õ	Õ	24	31	4	1
2	RIVAS,			Μ	17	16	1,418	3	2	8	2	0	1	1	21	27	4	0
16	-	A, Edivaldo)	М	7	5	359	2	2	6	1	0	0	0	8	7	0	0
10	MLADE	ENOV, Stoia	n	М	27	14	1,468	1	2	4	0	0	1	0	25	22	4	1
15	SANFIL	IPPO, Frank	cie	D	27	27	2,372	1	2	4	0	0	0	0	7	27	2	0
23		KAMP, Leni	n	М	15	12	1,044	1	1	3	0	0	0	0	11	19	0	0
40		ELL, Jamel		F	8	0	102	1	0	2	1	0	0	0	2	1	1	0
19		R, Doug		F	9	5	447	1	0	2	0	0	0	0	6	8	1	0
8		US, Shaun		M	15	6	453	1	0	2	0	0	0	0	4	10	3	1
27		U, Tenywa		D	20	16	1,375	0	2	2	0	0	0	0	3	8	3	0
20 29		TA, Scott	-	D F	23 2	17 0	1,553 15	0 0	1 0	1 0	0 0	0 0	0 0	0 0	5 0	18 0	2 0	0 0
29 25		HILLA, Mik N, John	e	r D	2 2	0	34	0	0	0	0	0	0	0	0	0	0	0
30		I, Mychal		F	2	0	39	0	0	0	0	0	0	0	0	1	0	0
24	FULLER			F	2	0	40	Ő	Ő	0 0	0 0	Ő	0 0	0	0	0	1	0
16	PILARS	-		D	2	1	79	Ő	õ	õ	õ	õ	õ	õ	1	2	Ō	Õ
3		IN, Craig		D	1	1	90	0	0	0	0	0	0	0	0	1	0	0
5	TAYLO	R, Kevin		D	1	1	90	0	0	0	0	0	0	0	0	0	0	0
1		CK, Dusty		GK	3	3	270	0	0	0	0	0	0	0	0	0	0	0
22	STEELE	E, Jonny		М	7	3	381	0	0	0	0	0	0	0	1	9	1	0
9	ROUGI	ER, Anthony	7	F	6	6	489	0	0	0	0	0	0	0	7	20	1	0
11		WICK, Bill		D	14	12	1,048	0	0	0	0	0	0	0	10	29	3	1
12	PERRY	•		D	18	15	1,395	0	0	0	0	0	0	0	2	17	2	0
4		EITZER, Sco	tt	D	23	22	1,878	0	0	0	0	0	0	0	0	20	4	0
24	VALLO	W, Scott		GK	25 28	25 28	2,250 2,430	0 42	0 28	0 111	0 14	0 0	0 3	0 1	0 312	2 436	2 56	0 4
					20	20	2,430	74	20		11	U	3	•	512		50	7
	<u>NO</u>	<u>GOALKE</u>	<u>EPER</u>		<u>G</u> P	<u>GS</u>	<u>MIN</u>	<u>GA</u>	<u>svs</u>	GAA	<u>so</u>	<u>w</u>	L	T	<u>PKATT</u>	PKS	<u>CR</u>	
	24	VALLOW,	Scott		25	25	2250	23	90	0.92	9	13	7	5	6	4		
	1	HUDOCK,	Dusty		3	3	270	4	9	1.33	1	2	0	1	0	0		
		TOTALS			28	28	2520	27	99	0.96	10	15	Z	6	6	4		
RF	IINOS R	ECORD	GP	w	L	T			SCOI	RING	<u>1st</u>	2 nd	<u>TO</u>		SHOTS		тота	т.
			<u></u>	<u></u>	=	-					-		<u>T</u>		<u></u>	-		_
HC	OME		14	9	1	4			RHIN	OS	26	19	45		RHINO	s	312	
RC	DAD		14	6	6	2			OPPC	ONENT	10	17	27		OPPONEI	NTS	260	
тс	DTAL		28	15	Z	6												
в	HINOS			327 T	m							סזיינת	-	7 TTCTT	76			
	HINOS V	irst Goal		<u>W-L-'</u> 15-1-					RH	IINOS	<u>A</u>	DDIIIO	MALSI	ATISTIC		OPPON	FNTS	
		First Goal		0-6-2						116		CO	RNER KI	CKS	<u> </u>	13		
		ng Opponei	nt	10-3-														
	hots Are			2-0-0						3			IALTY KI			6		
		y Opponent		3-4-2	2					1				SCOREL)	4		
		t Halftime		10-1-	1					436			FOULS			382	2	
	ied at Ha			5-3-3						56			AUTION			41		
Trailing at Halftime0-3-24EJECTIONS8																		

Ga	me Date		Opponent	Score	Result	Record	GK	Goals	Attendance
1	4/30		@Vancouver Whitecaps	0-1	L	0-1-0	Vallow	None	4,862
2	5/7		PUERTO RICO ISLANDERS	3-1	w	1-1-0	Vallow	Miller, Aguilera,	10,323
								Martinez	
3	5/13		@ Puerto Rico Islanders	0-1	L	1-2-0	Vallow	None	N/A
4	5/15		@ Puerto Rico Islanders	1-2	L	1-3-0	Vallow	Steenkamp	N/A
5	5/21		MONTREAL IMPACT	1-2	L	1-4-0	Vallow	Tsakiris	9,022
6	5/29		@ Montreal Impact	0-0	Т	1-4-1	Hudock	None	12,086
7	5/31		@ Toronto Lynx	5-3	w	2-4-1		Wilson (3),	3,988
			©					Sanfilippo, Ball	-,
8	6/3		PORTLAND TIMBERS	3-1	w	3-4-1	Vallow	Bolanos, Wilson (2)	9,117
								Wilson (2)	-,
9	6/10		TORONTO LYNX	1-0	w	4-4-1	Vallow	Howes	8,842
10	6/18		@ Portland Timbers	5-0	W	5-4-1	Vallow	Carabajal, Ball	5,313
	0/ 20					• • •		Bolanos, Rivas	0,010
								Aquilera	
11	6/21		@ Seattle Sounders	0-1	L	5-5-1	Vallow	None	1,799
12	6/25		CHARLESTON BATTERY	1-0	w	6-5-1	Vallow	Mitchell	9,078
13	6/27		METROSTARS (MLS Friendly)	1-1	T	6-5-1	Hudock		7,950
14	7/2		@ Charleston Battery	2-1	w	7-5-1	Vallow	Ball, Bolanos	3,813
15	7/4		@ Atlanta Silverbacks	2-0	w	8-5-1	Vallow	Carabajal, Bolanos	2,183
16	7/8		MINNESOTA THUNDER	1-0	w	9-5-1	Vallow	Wilson	7,807
17	7/11		D.C. United (MLS Friendly at Cary, NC)		L	9-5-1	Hudock	Howes, Carabajal	8.347
18	7/13	(USOC)	VIRGINIA BEACH MARINERS	2-1	w	9-5-1	Vallow	Rivas, Wilson	7,838
19	7/15	(0.000)	SEATTLE SOUNDERS	1-1	т	9-5-2	Vallow	Martinez	10,906
20	7/18		@ Minnesota Thunder	3-1	w	10-5-2	Vallow	Wilson,Bolanos	2,341
20	1/10			01		1001	vanow	Aquilera	2,041
21	7/22		@ Richmond Kickers	0-0	т	10-5-3	Vallow	None	2,651
22	7/23		@ Virginia Beach Mariners	1-2	L	10-6-3	Vallow	Carabajal	1,728
23	7/30		RICHMOND KICKERS	0-0	Ť	10-6-4	Vallow	None	11,113
24	7/31		COLORADO RAPIDS (MLS Friendly)	2-4	Ē	10-6-4		DaSilva	7.753
25	8/3	(USOC)	METROSTARS-MLS	3-1	w	10-6-4	Vallow	Carabajal,	10,547
		()						Palguta, Rivas	,
26	8/6		ATLANTA SILVERBACKS	3-2	w	11-6-4	Vallow	Bolanos, Aguilera	9,412
	•, •			• -				Martinez	•,
27	8/12		TORONTO LYNX	3-1	w	12-6-4	Vallow	Wilson, Rivas,	9,906
	0/11		TORONTO LINA	0-1		10-0-1	vanow	DaSilva	0,000
28	8/14		@ Toronto Lynx	1-0	w	13-6-4	Vallow	Howes	1,900
29	8/19		PUERTO RICO ISLANDERS	2-2	T	13-6-5	Vallow	Ball, Howes	9,177
30	8/20		MONTREAL IMPACT	2-2	Ť	13-6-6	Vallow	Howes (2)	9,892
31	8/24	(USOC)	CHICAGO FIRE-MLS	1-2 PK	-	13-6-6	Vallow	Miller	11,121
32	8/28	(3200)0	@ Montreal Impact	0-2	L	13-7-6	Vallow	None	9,519
33	9/4		VANCOUVER WHITECAPS	1-0	w	13-1-0 14-7-6	Vallow	Rivas	9,513
34	9/10		VIRGINIA BEACH MARINERS	3-1	w	15-7-6		Martinez, DaSilva,	9,865
01	0,10			J-1		10-1-0	HUUVOR	Mladenov	0,000
								THE WORLDOW	

14 Home GP 14 Road GP

Home Attendance Totals (USL1 Regular season games) 133,973Road Attendance Totals: 52,219*Home Average Attendance (USL1 Regular season games): 9,570Road Average Attendance: 3,730**figures for 5/13 and 5/15 not available*figures for 5/13 and 5/15 not available

RHINOS VS. FIRST DIVISION RECORD

				RE	CORD			
	GP	GR	HOME	ROAD	TOTAL	PTS	GF	GA
ATLANTA	2	0	1-0-0	1-0-0	2-0-0	6	5	2
CHARLESTON	2	0	1-0-0	1-0-0	2-0-0	6	3	1
MINNESOTA	2	0	1-0-0	1-0-0	2-0-0	6	4	1
MONTREAL	4	0	0-1-1	0-1-1	0-2-2	2	3	6
PORTLAND	2	0	1-0-0	1-0-0	2-0-0	6	8	1
PUERTO RICO	4	0	1-0-1	0-2-0	1-2-1	4	6	6
RICHMOND	2	0	0-0-1	0-0-1	0-0-2	2	0	0
SEATTLE	2	0	0-0-1	0-1-0	0-1-1	1	1	2
TORONTO	4	0	2-0-0	2-0-0	4-0-0	12	10	4
VIRGINIA BEACH	2	2	1-0-0	0-1-0	1-1-0	3	4	3
VANCOUVER	2	0	1-0-0	0-1-0	1-1-0	3	1	1
TOTALS	28	0	9-1-4	6-6-2	15-7-6	51	45	27
	CHARLESTON MINNESOTA MONTREAL PORTLAND PUERTO RICO RICHMOND SEATTLE TORONTO VIRGINIA BEACH VANCOUVER	ATLANTA2CHARLESTON2MINNESOTA2MONTREAL4PORTLAND2PUERTO RICO4RICHMOND2SEATTLE2TORONTO4VIRGINIA BEACH2VANCOUVER2	ATLANTA20CHARLESTON20MINNESOTA20MONTREAL40PORTLAND20PUERTO RICO40RICHMOND20SEATTLE20TORONTO40VIRGINIA BEACH22VANCOUVER20	ATLANTA 2 0 1-0-0 CHARLESTON 2 0 1-0-0 MINNESOTA 2 0 1-0-0 MONTREAL 4 0 0-1-1 PORTLAND 2 0 1-0-0 PUERTO RICO 4 0 1-0-1 RICHMOND 2 0 0-0-1 SEATTLE 2 0 0-0-1 TORONTO 4 0 2-0-0 VIRGINIA BEACH 2 2 1-0-0 VANCOUVER 2 0 1-0-0	GP GR HOME ROAD ATLANTA 2 0 1-0-0 1-0-0 CHARLESTON 2 0 1-0-0 1-0-0 MINNESOTA 2 0 1-0-0 1-0-0 MONTREAL 4 0 0-1-1 0-1-1 PORTLAND 2 0 1-0-0 1-0-0 PUERTO RICO 4 0 1-0-1 0-2-0 RICHMOND 2 0 0-0-1 0-1-1 SEATTLE 2 0 0-0-1 0-1-0 TORONTO 4 0 2-0-0 2-0-0 VIRGINIA BEACH 2 2 1-0-0 0-1-0 VANCOUVER 2 0 1-0-0 0-1-0	ATLANTA 2 0 1-0-0 1-0-0 2-0-0 CHARLESTON 2 0 1-0-0 1-0-0 2-0-0 MINNESOTA 2 0 1-0-0 1-0-0 2-0-0 MONTREAL 4 0 0-1-1 0-1-1 0-2-2 PORTLAND 2 0 1-0-0 1-0-0 2-0-0 PUERTO RICO 4 0 1-0-1 0-2-0 1-2-1 RICHMOND 2 0 0-0-1 0-0-2 SEATTLE 2 0 0-0-1 0-0-2 SEATTLE 2 0 0-0-1 0-1-0 0-1-1 1-1-0 VIRGINIA BEACH 2 2 1-0-0 0-1-0 1-1-0 VANCOUVER 2 0 1-0-0 0-1-0 1-1-0	GP GR HOME ROAD TOTAL PTS ATLANTA 2 0 1-0-0 1-0-0 2-0-0 6 CHARLESTON 2 0 1-0-0 1-0-0 2-0-0 6 MINNESOTA 2 0 1-0-0 1-0-0 2-0-0 6 MONTREAL 4 0 0-1-1 0-1-1 0-2-2 2 PORTLAND 2 0 1-0-0 1-0-0 2-0-0 6 PUERTO RICO 4 0 1-0-1 0-2-2 2 2 PORTLAND 2 0 0-0-1 0-0-2 2 2 PUERTO RICO 4 0 0-0-1 0-0-1 0-0-2 2 SEATTLE 2 0 0-0-1 0-1-1 1 1 TORONTO 4 0 2-0-0 2-0-0 4-0-0 12 VIRGINIA BEACH 2 2 1-0-0 0-1-0 1-1-0 3	GP GR HOME ROAD TOTAL PTS GF ATLANTA 2 0 1-0-0 1-0-0 2-0-0 6 5 CHARLESTON 2 0 1-0-0 1-0-0 2-0-0 6 3 MINNESOTA 2 0 1-0-0 1-0-0 2-0-0 6 4 MONTREAL 4 0 0-1-1 0-1-1 0-2-2 2 3 PORTLAND 2 0 1-0-0 1-0-0 2-0-0 6 8 PUERTO RICO 4 0 1-0-1 0-2-0 1-2-1 4 6 RICHMOND 2 0 0-0-1 0-0-2 2 0 0 SEATTLE 2 0 0-0-1 0-1-0 0-1-1 1 1 TORONTO 4 0 2-0-0 2-0-0 4-0-0 12 100 VIRGINIA BEACH 2 2 1-0-0 0-1-0 1-1-0 3

USL First Division	Pts	GP	w	L	Т	GF	GA
Montreal Impact	51	28	14	5	9	31	15
Rochester Raging Rhinos	50	28	13	4	11	34	21
Charleston Battery	46	28	13	8	7	33	25
Vancouver Whitecaps	46	28	12	6	10	40	28
Miami FC	39	28	11	11	6	47	44
Puerto Rico Islanders	38	28	10	10	8	38	36
Seattle Sounders	37	28	11	13	4	42	48
Atlanta Silverbacks	35	28	10	13	5	36	42
Virginia Beach Mariners	32	28	8	12	8	26	37
Toronto Lynx	32	28	8	12	8	30	36
Portland Timbers	27	28	7	15	6	25	39
Minnesota Thunder	27	28	7	15	6	34	45

2006 Playoff Review

<u>First Round</u>

Montreal and Rochester receive a bye Sept. 15 Vancouver 4-1 Miami Sept. 17 Miami 2-0 Vancouver Vancouver advance on 6-2 aggregate

Sept. 15 Charleston 2-2 Puerto Rico Sept. 17 Puerto Rico 0-1 Charleston Charleston advance on 3-2 aggregate

Semifinals

Sept. 22 Vancouver 0-0 Montreal Sept. 24 Montreal 0-2* Vancouver Vancouver advance 2-0 aggregate after extra time

> Sept. 22 Rochester 1-0 Charleston Sept. 24 Charleston 0-0 Rochester Rochester advance on 1-0 aggregate

USL First Division Championship Sept. 30 Rochester 0-3 Vancouver

2006 A-League Honors

A-League Champions: Vancouver Whitecaps Runner-Up: Rochester Rhinos MVP: Joey Gjertsen – Vancouver Whitecaps Leading goal scorer: Romario – Miami FC Goalkeeper of the Year: Greg Sutton – Montreal Impact Rookie of the Year: Cam Weaver – Seattle Sounders Coach of the Year: Mike Anhaeuser – Charleston Battery Defender of the Year: Gabriel Gervais – Montreal Impact

2006 All-League Team

First Team	Position
Greg Sutton, Montreal Impact	Goalkeeper
Gabriel Gervais, Montreal Impact	Defender
Geordie Lyall, Vancouver Whitecaps	Defender
Mauricio Segova, Puerto Rico Islanders	Defender
Andrew Gregor, Seattle Sounders	Midfielder
Ben Hollingsworth, Charleston Battery	Midfielder
Luke Kreamalmeyer, Portland Timbers	Midfielder
Zinho, Miami FC Blues	Midfielder
Joey Gjertsen, Vancouver Whitecaps	Forward
Romario, Miami FC Blues	Forward
Cam Weaver, Seattle Sounders	Forward

Leading Scorers		Goals	Assists	Points
Dante Washington, VB		17	6	40
Byron Alvarez, Port		16	4	36
Alan Gordon, Port		17	1	35
Ali Gerba, Tor		15	4	34
Johnny Torres, Mil		11	8	30
Goals			Assists	
Romario, Mia	18		Zinho, Mia	10
Cam Weaver, Sea	18		Jamie Dodds, Tor	7
Alen Marcina, PR	13		Joey Gjertsen, Van	7

12

11

Joey Gjertsen, Van

Gavin Glinton, Cha

Leo DiLorenzo, Mon

Martin Nash, Van

6

6

Leading Goalkeepers	GP	MIN	GA	SO	GAA	Wins
Greg Sutton, Mon	14	1,260	7	9	0.50	7
Andrew Weber, Mon	14	1,260	8	7	0.57	8
Scott Vallow, Roc	28	2,520	21	14	0.75	13
Dusty Hudock, Cha	20	1,800	16	9	0.80	11
Tony Craig, Van	23	2,070	25	7	1.09	10

Home Attendance	G	Total	Avg.
Montreal	14	161,762	11,554
Rochester	14	140,892	10,064
Portland	14	78,048	5,575
Puerto Rico	14	75,328	5,381
Vancouver	14	71,191	5,085
Seattle	14	53,562	3,826
Charleston	14	50,791	3,628
Minnesota	14	36,553	2,611
Atlanta	14	32,177	2,298
Virginia Beach	14	30,413	2,172
Miami	14	29,037	2,074
Toronto	14	24,245	1,732
LEAGUE	168	783,999	4,667



										CAR	D2					
<u>NO</u>	NAME	<u>POS</u>	<u>GP</u>	<u>GS</u>	MIN	<u>G</u>	<u>A</u>	<u>PTS</u>	<u>FG</u>	<u>wg</u>	<u>PKA</u>	<u>PKS</u>	<u>SHT</u>	<u>FLS</u>	<u>C</u>	<u>E</u>
7	DELICÂTE, Matthew	F	28	20	1,869	8	3	19	4	3	0	0	45	44	4	0
10	MENYONGAR, Johnny	М	22	19	1,627	5	2	12	2	2	2	2	24	32	1	0
13	BALL, John	М	27	23	2,007	4	4	12	1	1	0	0	36	39	6	0
8	EDOZIEN, Connally	F	22	7	841	4	0	8	1	0	1	0	25	23	1	0
9	HOWES, Greg	М	25	19	1,820	4	0	8	2	3	0	0	38	32	4	0
23	GBEKE, Charles	F	21	10	929	2	1	5	0	0	0	0	35	42	5	0
18	LINES, Aaran	М	22	14	1,359	1	3	5	0	0	0	0	17	35	5	0
22	STEELE, Jonny	М	12	8	715	1	2	4	1	1	0	0	13	16	1	0
35	MARTINEZ, Rey	М	12	5	529	1	1	3	0	0	0	0	17	9	1	0
4	BERTZ, Kenney	D	26	26	2,285	1	1	3	0	1	0	0	11	36	4	0
15	SANFILIPPO, Frankie	D	26	25	2,295	0	3	3	0	0	0	0	7	32	1	0
20	PALGUTA, Scott	D	28	17	2,330	0	3	3	0	0	0	0	10	30	3	0
21	BAGLEY, Chris	М	6	3	284	1	0	2	0	0	0	0	10	3	0	0
2	LEWIS, Ricky	D	11	7	580	1	0	2	0	1	0	0	4	16	4	0
27	BONSEU, Tenywa	М	21	17	1,348	0	1	1	0	0	0	0	11	20	3	0
25	HANNIGAN, Patrick	GK	0	0	0	0	0	0	0	0	0	0	0	0	0	1
17	SEVERS, Chad	М	2	0	17	0	0	0	0	0	0	0	0	1	0	0
5	TAYLOR, Kevin	D	3	0	46	0	0	0	0	0	0	0	1	2	0	0
31	DOMBROWSKI, Neil	F	6	2	247	0	0	0	0	0	0	0	2	5	0	0
28	BOLTON, Josh	D	4	3	263	0	0	0	0	0	0	0	1	5	0	0
29	KRAMER, Danny	М	10	5	392	0	0	0	0	0	0	0	4	3	0	0
11	DaSILVA, Edivaldo	М	6	6	430	0	0	0	0	0	0	0	5	3	0	0
12	PERRY, Jason	D	11	6	554	0	0	0	0	0	0	0	0	8	3	0
30	AMBERSLEY, Mike	М	18	10	924	0	0	0	0	0	0	0	7	9	1	0
26	CRAFT, Nate	М	19	18	1,498	0	0	0	0	0	0	0	5	28	3	0
24	VALLOW, Scott	GK	28	28	2,520	0	0	0	0	0	0	0	0	0	0	0
	TOTALS		416	298	2,520	33	24	90	11	12	3	2	328	473	50	1
										REC	ORD		SHOTS			
NO	GOALKEEPER	GP	GS	MIN	GA	sv	s	GAA	so	w	L	T	FACEI	р рк	РК	G
24	VALLOW, Scott	28	28	2520		10		0.75	14	13	4	11	315	4	3	
	TOTALS	28	28	2520		10	6	0.75	14	13	4	11	315	4	3	
	<u>RECORD</u> <u>GP</u>	<u>w l</u>	T	<u>sc</u>	ORING		<u>1</u> s	t <u>2nd</u>	<u>TO:</u>	<u>r</u>	<u>SHOT</u>	<u>:s</u>	<u>T</u>	<u>OTAL</u>		
	RHINOS 28	13 4	11		INOS	TC	5	29	34		RHINO			328		
	OPPONENTS 28	4 13	11	OP	PONEN	15	8	13	21		OPPO	NENTS		315		
	DUINOS WAIFN.				DIII	NOC		<u>ADD</u>	ITION	IAL ST	ATISTI			TTATE		
	<u>RHINOS WHEN:</u> Scoring First Goal	<u>W-L-T</u> 10-0-3				<u>NOS</u> 64			CORM	JER KIC	CKS		OPPON 14			
	Allowing First Goal	3-4-2				3				LTY KI			3			
	Outshooting Opponent	6-2-2				2		PEN			SCOREL)	3			
	Shots are Tied Outshot by Opponent	2-0-2 5-2-7				11 73				'FSIDES 'OULS	ò		53 374			
	Leading at Halftime	2-0-2				13 50				UTION	s			48		
Tied at Halftime		9-1-7				1				CTION			3			
	Trailing at Halftime	2-3-2														

Game	Date	Opponent	Score	Result	Record	GK	Goals	Attendance
1	5/5	@ Miami	3-0	w	1-0-0	Vallow	Ball (2), Gbeke	3,341
2	5/7	@ Puerto Rico	1-0	W	2-0-0	Vallow	Own Goal	5,125
3	5/13	@ Toronto	2-0	W	3-0-0	Vallow	Delicâte, Ball	2,129
4	5/17	@ Seattle	2-1	w	4-0-0	Vallow	Delicâte, Howes	2,017
5	5/19	@ Portland	1-0	W	5-0-0	Vallow	Delicâte	3,875
6	5/22	@ Vancouver	0-0	Т	5-0-1	Vallow	None	4,839
7	5/27	@ Virginia Beach vs. VIRGINIA	0-0	Т	5-0-2	Vallow	None	2,438
8	6/3	BEACH	2-2	Т	5-0-3	Vallow	Gbeke, Menyongar	13,768
9	6/9	@ Virginia Beach	0-0	Т	5-0-4	Vallow	None	2,676
10	6/17	vs. PORTLAND	2-2	Т	5-0-5	Vallow	Edozien, Delicâte	9,174
11	6/24	vs. MONTREAL	0-0	Т	5-0-6	Vallow	None	10,043
12	6/28	@ Montreal	0-1	L	5-1-6	Vallow	None	11,369
13	7/3	vs. VANCOUVER	2-0	w	6-1-6	Vallow	Steele, Delicâte	11,119
14	7/8	vs. CHARLESTON	1-2	L	6-2-6	Vallow	Ball	8,397
USOC	7/12	vs. NEW HAMPSHIRE	5-1	W	N/A	Vallow	Ball, Delicâte, Gbeke, Edozien, Lines	5,412
15	7/14	vs. MIAMI	5-4	w	7-2-6	Vallow	Delicâte, Edozien (2), Howes, Lewis	10,098
16	7/21	vs. TORONTO	1-1	Т	7-2-7	Vallow Vallow/	Menyongar	9,232
EX	7/22	vs. SHEFFIELD WED.	0-2	L	N/A	Hannigan	None	6,289
17	7/28	vs. SEATTLE	2-1	W T (5-	8-2-7	Vallow	Delicâte, Menyongar	10,403
USOC	8/2	vs. NEW ENGLAND	0-0	4pk)	N/A	Vallow	None	9,503
18	8/5	vs. ATLANTA	1-0	w	9-2-7	Vallow	Howes	9,686
19	8/9	@ Montreal	0-2	L	9-3-7	Vallow	None	13,450
20	8/11	vs. MONTREAL	1-0	w	10-3-7	Vallow	Delicâte	11,069
21	8/13	@ Minnesota	0-1	L	10-4-7	Vallow	None	2,133
22	8/18	vs. TORONTO	1-1	Т	10-4-8	Vallow	Martinez	10,312
23	8/20	@ Toronto	1-1	Т	10-4-9	Vallow	Lines	1,054
24	8/26	vs. PUERTO RICO vs. VIRGINIA	1-1	Т	10-4-10	Vallow	Edozien	8,920
25	9/1	BEACH	2-0	W	11-4-10	Vallow	Howes, Menyongar	8,996
26	9/2	@ Atlanta	2-1	W	12-4-10	Vallow	Bagley, Bertz	2,492
27	9/9	vs. MINNESOTA	1-0	w	13-4-10	Vallow	Menyongar	9,675
28	9/10	@ Charleston	0-0	Т	13-4-11	Vallow	None	4,311

14 Home GP

Home Attendance Totals (USL1 Regular season games) 140,892 Home Average Attendance (USL1 Regular season games): 10,063 14 Road GP

Road Attendance Totals: 61,249 Road Average Attendance: 4,374

RHINOS VS. THE FIRST DIVISION

TEAM	GP	GR	HOME	ROAD	TOTAL	PTS	GF	GA
ATLANTA	2	0	1-0-0	1-0-0	2-0-0	6	3	1
CHARLESTON	2	0	0-1-0	0-0-1	0-1-1	1	1	2
MIAMI	2	0	1-0-0	1-0-0	2-0-0	6	8	4
MINNESOTA	2	0	1-0-0	0-1-0	1-1-0	3	1	1
MONTREAL	4	0	1-0-1	0-2-0	1-2-1	4	1	3
PORTLAND	2	0	0-0-1	1-0-0	1-0-1	4	3	2
PUERTO RICO	2	0	0-0-1	1-0-0	1-0-1	4	2	1
SEATTLE	2	0	1-0-0	1-0-0	2-0-0	6	4	2
TORONTO	4	0	0-0-2	1-0-1	1-0-3	6	5	3
VIRGINIA BEACH	4	0	1-0-1	0-0-2	1-0-3	6	4	2
VANCOUVER	2	0	1-0-0	0-0-1	1-0-1	3	2	0
TOTALS	28	0	7-1-6	6-3-5	13-4-11	50	34	21

		Overall						Home				Away					
USL First Division	Pts	Pts GP W L T GF GA V					w	L	Т	GF	GA	w	L	Т	GF	GA	
Seattle Sounders	54	28	16	6	6	37	23	9	3	2	20	9	7	3	4	17	14
Portland Timbers	51	28	14	5	9	32	18	8	0	6	19	6	6	5	3	13	12
Montreal Impact	50	28	14	6	8	32	21	7	3	4	15	8	7	3	4	17	13
Atlanta Silverbacks	43	28	12	9	7	40	30	8	3	3	26	13	4	6	4	14	17
Rochester Raging Rhinos	42	28	12	10	6	39	36	8	4	2	25	16	4	6	4	14	20
Puerto Rico Islanders	40	28	10	8	10	35	34	7	2	5	23	16	3	6	5	12	18
Vancouver Whitecaps	39	28	9	7	12	27	24	5	3	6	15	13	4	4	6	12	11
Carolina RailHawks	32	28	8	12	8	24	34	4	4	6	10	10	4	8	2	14	24
Miami FC	31	28	9	15	4	31	41	5	7	2	17	22	4	8	2	14	19
Charleston Battery	30	28	8	14	6	32	39	6	3	5	17	11	2	11	1	15	28
Minnesota Thunder	26	28	5	12	11	32	35	3	7	4	20	18	2	5	7	12	17
California Victory	19	28	4	17	7	17	43	2	10	2	7	22	2	7	5	10	21

Quarterfinals (Two-leg aggregate series) <u>First Round</u>

Sept. 14 Carolina 0-2 Seattle Sept. 16 Seattle 1-0 Carolina Seattle advance on 3-0 aggregate

Sept. 14 Atlanta 2-1 Rochester Sept. 16 Rochester 1-1 Atlanta *Atlanta advances on 3-2 aggregate*

Sept. 14 Montreal 3-2 Puerto Rico Sept. 16 Puerto Rico 3-0 Montreal **Puerto Rico advance on 5-3 aggregate**

Sept. 14 Vancouver 1-0 Portland Sept. 16 Portland 3-0 Vancouver **Portland advance on 3-1 aggregate**

<u>Semifinals</u>

Sept. 21 Puerto Rico 1-2 Seattle Sept. 23 Seattle 0-1* Puerto Rico aggregate drawn 1-1 after extra time Seattle advance on penalty kicks, 4-2

Sept. 21 Atlanta 1-1 Portland Sept. 23 Portland 0-0* Atlanta aggregate drawn 1-1 after extra time Atlanta advance on penalty kicks, 3-1

USL First Division Championship Sept. 29 Seattle 4-0 Atlanta



2007 A-League Honors

A-League Champions: Seattle Sounders Runner-Up: Atlanta Silverbacks MVP: Sebastion LeToux, Seattle Sounders Leading goal scorer: Sebastian LeToux – Seattle Sounders Goalkeeper of the Year: Josh Wicks – Portland Timbers Rookie of the Year: Jay Needham – Puerto Rico Islanders Coach of the Year: Gavin Wilkinson – Portland Timbers Defender of the Year: David Hayes – Atlanta Silverbacks

2007 All-League Team

First Team	Position
Josh Wicks, Portland Timbers	Goalkeeper
David Hayes, Atlanta Silverbacks	Defender
Cameron Knowles, Portland Timbers	Defender
Gabriel Gervais, Montreal Impact	
Stephen Armstrong, Charleston Battery	Midfielder
Andrew Gregor, Portland Timbers	Midfielder
Martin Nash, Vancouver Whitecaps	Midfielder
Zinho, Miami FC Blues	Midfielder
Daniel Anotoniuk, Atlanta Silverbacks	Forward
Hamed Diallo, Rochester Rhinos	Forward
Sebastian LeToux, Seattle Sounders	Forward

Leading Scorers	Goals	Assists	Points
Daniel Antoniuk, Atl	7	9	23
Sebastian LeToux, Sea	10	2	22
Andrew Gregor, Port	8	5	21
Roger Levesque, Sea	8	5	21
Charles Gbeke, Mon	10	1	21

Goals		Assists	
Romario, Mia	18	Daniel Antoniuk, Atl	9
Cam Weaver, Sea	18	Hugo Alcraz-Cuellar, Sea	8
Alen Marcina, PR	13	Martin Nash, Van	6
Joey Gjertsen, Van	12	Seven tied with	5
Gavin Glinton, Cha	11		

Leading Goalkeepers	GP	MIN	GA	SO	GAA	Wins
Josh Wicks, Port	27	2,382	16	14	0.60	13
Matthew Jordan, Mon	19	1,665	12	11	0.64	10
Chris Eylander, Sea	26	2,294	21	13	0.82	14
Ryan McIntosh, Atl	15	1,459	13	6	0.86	9
Chris McClellan, Car	15	2,250	25	12	1.00	8

Home Attendance	G	Total	Avg.
Montreal	14	154,497	11,036
Rochester	14	130,700	9,336
Portland	14	95,592	6,828
Vancouver	14	72,264	5,162
Carolina	14	71,735	5,124
Puerto Rico	14	66,143	4,725
Charleston	14	55,550	3,968
Seattle	14	46,545	3,325
Minnesota	14	44,110	3,151
Atlanta	14	36,003	2,572
California	14	15,619	1,116
Miami	14	12,828	916
LEAGUE	168	801,586	4,771

CARDS

														CA	RDS
<u>NO</u>	NAME	POS	<u>GP</u>	<u>GS</u>	MIN	<u>G</u>	A	<u>PTS</u>	<u>GWG</u>	<u>PKA</u>	<u>PKS</u>	<u>SHT</u>	<u>FLS</u>	<u>c</u>	<u>E</u>
11	DIALLO, Hamed	F	22	18	1,548	9	2	20	1	0	0	43	35	2	0
10	MENYONGAR, Johnny	М	28	27	2,284	6	5	17	2	2	1	45	58	4	0
7	DELICÂTE, Matthew	F	19	17	1,442	6	1	13	2	0	0	29	18	0	0
35	MARTINEZ, Rey	М	14	1	696	3	4	10	2	0	0	9	14	3	0
20	SEVERS, Chad	F	14	9	785	3	1	7	0	0	0	14	7	1	0
17	PALGUTA, Scott	D	28	28	2,477	2	4	8	1	0	0	17	36	1	0
13	BALL, John	М	23	19	1,718	2	2	6	0	0	0	30	31	5	0
21	AMBERSLEY, Mike	F	14	7	764	2	1	5	1	0	0	13	13	2	0
18	LINES, Aaran	М	21	17	1,469	1	3	5	0	0	0	15	21	2	0
27	BONSEU, Tenywa	D	25	20	1,822	2	0	4	1	0	0	17	24	4	1
4	BERTZ, Kenney	D	20	19	1,716	1	1	3	1	0	0	9	31	5	0
9	HOLMES, Jamie	F	4	1	105	1	0	2	1	0	0	6	2	0	0
16	SCHEUFELE, P.J.	М	7	3	269	1	0	2	0	0	0	4	3	0	0
29	KRAMER, Danny	Μ	17	6	696	0	1	1	0	0	0	5	8	0	0
6	SHIRLEY-BLACK, Stephen	Μ	20	17	1,363	0	1	1	0	0	0	9	30	5	0
8	NOVAK, Kevin	D	22	19	1,586	0	1	1	0	0	0	5	23	2	0
30	HARRISON, Chase	GK	18	18	1,620	0	1	1	0	0	0	0	0	0	0
15	WILEMAN, Ryan	М	5	0	73	0	0	0	0	0	0	3	4	0	0
23	LOERA, Alfonso	D	2	1	135	0	0	0	0	0	0	0	3	1	0
1	SANTOS, Nuno	GK	2	2	180	0	0	0	0	0	0	0	0	0	0
24	VALLOW, Scott	GK	8	8	720	0	0	0	0	0	0	0	2	2	0
28	BOLTON, Josh	Μ	14	4	560	0	0	0	0	0	0	7	11	2	1
26	CRAFT, Nate	D	12	9	574	0	0	0	0	0	0	0	9	1	0
12	PERRY, Jason	D	10	8	591	0	0	0	0	0	0	0	8	1	0
22	BURNS, Kevin	М	17	14	1,149	0	0	0	0	0	0	9	15	3	0
3	ALOISI, Chris	D	19	16	1,352	0	0	0	0	0	0	3	21	5	0
	TOTALS		28	28	2,520	39	28	106	12	2	1	292	427	51	2
										<u>RECO</u>	RD	<u>SHOTS</u>			
<u>NO</u>	GOALKEEPER	GP	GS	MIN	GA	<u>svs</u>	<u>c</u>	<u>SAA</u>	<u>so 1</u>	<u>v</u> <u>i</u>	<u> </u>	<u>FAC</u>	ED	<u>PK</u>	<u>PKG</u>
24	VALLOW, Scott	8	8	720	6	43	C).75	5	5 3	0	98	3	0	0
30	HARRISON, Chase	18	18	1,620	23	83	1	.28	2	Z 5	6	22	0	0	0
1	SANTOS, Nuno	2	2	180	7	8		3.50		0 2		30		1	1
-	TOTALS	28	28	2,520	36	134		84	•	2 1		34		1	1
		20	10	2,020	00	101	-		• •			01	•	•	•
1	RECORD GP W	L	T	SCOR	ING		1 st	2 nd	тот	SH	OTS		то	TAL	
	HOME 14 8	4	2	RHINC			19	20	39		NOS			92	
	ROAD 14 4 FOTALS 28 12	-	4 6	OPPO	NENTS		20	16	36	OP	PONEN	rs	3	48	
	IOTALS 28 12	10	0												
								ADD	ITIONA	L STAT	<u>ISTICS</u>				
	HINOS WHEN:	W-L-T			RHI				~~~~~			<u>0</u>	PPON		<u>5</u>
	oring First Goal lowing First Goal	11-0-1 1-10-5			13				CORNE				11		
	itshooting Opponent	2-3-1			1			PEN	IALTY KI				1		
	ots are Tied	5-0-0			9					SIDES			70		
	itshot by Opponent	5-7-5 9-0-1			42 5					ULS TONS			38 51		
	ading at Halftime ed at Halftime	9-0-1 3-2-2			5 2					TIONS			1		
	ailing at Halftime	0-8-3			_				. <u> </u>				-		

Game	Date	Opponent	Score	Result	Record	GK	Goals	Attendance
1	4/13	@ Puerto Rico	1-2	L	0-1-0	Vallow	Diallo	6,864
2	4/15	@ Miami	1-0	w	1-1-0	Vallow	Bertz	500
3	5/4	VANCOUVER	1-1	Т	1-1-1	Harrison	Palguta	9,107
4	5/6	@ Charleston	1-1	Т	1-1-2	Harrison	Menyongar	2,975
5	5/12	@ California	3-1	w	2-1-2	Harrison	Menyongar, Palguta, Martinez	1,017
6	5/13	@ Portland	2-0	\mathbf{L}	2-2-2	Harrison		3,041
7	5/18	@ Seattle	1-1	Т	2-2-3	Harrison	Menyongar	2,209
8	5/20	@ Vancouver	1-3	\mathbf{L}	2-3-3	Harrison	Menyongar	5,073
9	5/27	MIAMI	2-0	w	3-3-3	Harrison	Delicâte (2)	8,757
10	6/1	@ Miami	1-0	W	4-3-3	Harrison	Ambersley	483
11	6/3	@ Puerto Rico	1-1	Т	4-3-4	Harrison	Diallo	5,193
12	6/8	@ Carolina	2-2	Т	4-3-5	Harrison	Ambersley, Delicâte	5,147
13	6/9	PORTLAND	2-1	w	5-3-5	Harrison	Lines, Delicâte	10,042
USOC	6/12	LONG ISLAND	1-0	W	1-0	Harrison	Delicâte	3,721
							Delicâte, Bonseu, Diallo, Ball,	
14	6/17	CHARLESTON	5-2	w	6-3-5	Harrison	Martinez	8,206
15 VSOC	6/22	CALIFORNIA	1-1	T	6-3-6	Harrison	Diallo Dell'affe Lines	8,331
USOC	6/26	WESTERN MASS	2-1	W (OT)	2-0	Harrison	Delicâte, Lines	3,125
16	6/29	ATLANTA	0-2	L	6-4-6	Harrison		9,972
17	7/3	SEATTLE	0-1	L 	6-5-6	Harrison		7,856
18 USOC	7/6	CAROLINA	2-1 <i>2-4</i>	w	7-5-6 <i>2-1</i>	Harrison	Diallo (2)	9,778
	7/10	NEW ENGLAND		L		Santos	Diallo (2)	8,885
19	7/14	@ Atlanta	1-4	L -	7-6-6	Santos	Severs	2,279
20	7/21	SEATTLE	2-3	L 	7-7-6	Santos	Scheufele, Diallo	8,707
21	7/28	MINNESOTA	4-2	w	8-7-6	Harrison	Diallo (2), Bonseu, Severs	8,229
22	8/5	@ Montreal	0-1	L	8-8-6	Harrison		11,587
23	8/10	CAROLINA	2-0	w	9-8-6	Vallow	Holmes, Ball	10,029
24	8/12	PUERTO RICO	2-0	W	10-8-6	Vallow	Menyongar, Severs	8,051
25	8/18	@ Minnesota	1-0	w	11-8-6	Vallow	Menyongar	1,741
26	8/24	MONTREAL	0-2	L	11-9-6	Vallow		11,187
27	8/31	@ Montreal	0-2	L	11-10-6	Vallow		12,723
28	9/8	MONTREAL	2-0	w	12-10-6	Vallow	Martinez, Delicâte	12,448

14 Home GP

Home Attendance Totals (USL-1 Regular season games): 130,700 Home Average Attendance (USL-1 Regular season games): 9,336

14 Road GP Road Attendance Totals:60,859 Road Average Attendance: 4,347

		RH	IINOS vs.	FIRST	DIVISION			
TEAM	GP	GR	HOME	ROAD	TOTAL	PTS	GF	GA
ATLANTA	2	0	0-1-0	0-1-0	0-2-0	0	1	6
CALIFORNIA	2	0	0-0-1	1-0-0	1-0-1	4	4	2
CAROLINA	3	0	2-0-0	0-0-1	2-0-1	7	6	3
CHARLESTON	2	0	1-0-0	0-0-1	1-0-1	4	6	3
MIAMI	3	0	1-0-0	2-0-0	3-0-0	9	4	0
MINNESOTA	2	0	1-0-0	1-0-0	2-0-0	6	5	2
MONTREAL	4	0	1-1-0	0-2-0	1-3-0	3	2	5
PORTLAND	2	0	1-0-0	0-1-0	1-1-0	3	2	3
PUERTO RICO	3	0	1-0-0	0-1-1	1-1-1	4	4	3
SEATTLE	3	0	0-2-0	0-0-1	0-2-1	1	3	5
VANCOUVER	2	0	0-0-1	0-1-0	0-1-1	1	2	4
TOTALS	28	0	8-4-2	4-6-4	12-10-6	42	39	36

USL First Division	Pts	GP	w	L	Т	GF	GA
Puerto Rico Islanders	54	30	15	9	6	43	23
Vancouver Whitecaps	53	30	15	8	Z	34	28
Montreal Impact	42	30	12	6	12	33	28
Rochester Rhinos	41	30	11	9	10	35	32
Charleston Battery	40	30	10	7	12	34	36
Seattle Sounders	40	30	11	10	10	37	36
Minnesota Thunder	39	30	9	9	11	40	38
Carolina RailHawks	37	30	9 10 11	34	43		
Miami FC Blues	34	30	8	10	12	28	34
Atlanta Silverbacks	34	30	8	10	12	37	50
Portland Timbers	31	30	7	10	13	26	33

2008 PLAYOFFS

*-after extra time

Quarterfinals (Two-leg aggregate series)

Puerto Rico receive a bye Sept. 26 Rochester 2-0 Charleston Sept. 28 Charleston 1-0 Rochester **Rochester advance on 2-1 aggregate**

Sept. 26 Seattle 2-1 Montreal Sept. 28 Montreal 3-1 Seattle Montreal advance on 4-3 aggregate

Sept. 26 Vancouver 2-0 Minnesota Sept. 28 Minnesota 4-3 Vancouver Vancouver advance on 5-4 aggregate

Semifinals

Oct. 3 Rochester 2-0 Puerto Rico Oct. 5 Puerto Rico 3-0* Rochester **Puerto Rico advance 3-2 aggregate after extra time**

Oct. 3 Montreal 1-0 Vancouver Oct. 3 Vancouver 2-0 Montreal

Vancouver advance on 2-1 aggregate

USL First Division Championship

Oct. 12 Vancouver 2-1 Puerto Rico

2008 USL First Division Award Winners

A-League Champions: Vancouver Whitecaps Runner-Up: Puerto Rico Islanders Most Valuable Player: Jonathan Steele, Puerto Rico Goalkeeper of the Year: Bill Gaudette, Puerto Rico Defender of the Year: Cristian Arrieta, Puerto Rico Rookie of the Year: Osvaldo Alonso, Charleston Coach of the Year: Colin Clarke, Puerto Rico

USL First Division All-League First Team

GK	Bill Gaudette	Puerto Rico Islanders
D	Cristian Arrieta	Puerto Rico Islanders
D	Taylor Graham	Seattle Sounders
D	David Hayes	Atlanta Silverbacks
D	Nevio Pizzolitto	Montreal Impact
М	Osvaldo Alonso	Charleston Battery
М	Stephen deRoux	Minnesota Thunder
М	Martin Nash	Vancouver Whitecaps
М	Jonathan Steele	Puerto Rico Islanders
F	Alex Afonso	Miami FC Blues
F	Macoumba Kandji	Atlanta Silverbacks

USL First Division All-League Second Team

GK	Matt Jordan	Montreal Impact
D	Wesley Charles	Vancouver Whitecaps
D	Takashi Hirano	Vancouver Whitecaps
D	Cameron Knowles	Portland Timbers
D	Scott Palguta	Rochester Rhinos
Μ	Leonardo Di Lorenzo	Montreal Impact
M	Johnny Menyongar	Rochester Rhinos
Μ	Ricardo Sanchez	Minnesota Thunder
Μ	Matt Watson	Carolina RailHawks
F	Sebastien Le Toux	Seattle Sounders
F	Eduardo Sebrango	Vancouver Whitecaps

USL First Division 2008 REGULAR SEASON 2008 All-League Team

First Team

Position

Bill Gaudette, Puerto Rico Islanders Goalkeeper Cristian Arietta, Puerto Rico Islanders Defender Taylor Graham, Seattle Sounders Defender David Hayes, Atlanta Silverbacks Defender Nevio Pizzolitto, Montreal Impact Defender Midfielder Osvaldo Alonso, Charleston Battery Martin Nash, Vancouver Whitecaps Midfielder Stephen DeRoux, Minnesota Thunder Midfielder Jonathan Steele, Puerto Rico Islanders Midfielder Alex Afonso, Miami FC Blues Forward Macoumba Kandji, Atlanta Silverbacks Forward

Goals

15

14

11

12

10

Leading scorers	

Alex Afonso, Mia Sebastian LeToux, Sea Kandji Macoumba, Atl Eduardo Sebrango, Van Ricardo Sanchez, Minn

Goals

Alex Afonso, Mia
Sebastian LeToux, Sea
Eduardo Sebrango, Van
Macoumba Kandji, Atl
Melvin Tarley, Min
Ricardo Sanchez, Min

Assists					
Jonathan Steele, PR	11				
Luke Kreamalmeyer, Roc					
seven tied at 5					

Assists

4

4

5

3

4

Points

34

32

27

27

24

Leading Goalkeepers	GP	MIN	GA	so	GAA	Wins
Matt Jordan, Mon	25	2,250	19	9	0.76	10
Bill Gaudette, PR	27	2,430	23	10	0.85	14
Jay Nolly, Van	23	2,070	24	9	1.04	12
Scott Vallow, Roc	29	2,610	31	10	1.06	11
Dusty Hudock, Cha	22	1,908	24	5	1.13	8

Attendance			
Team	GP	Total	Average
Montreal	15	190,440	12,696
Portland	15	128,509	8,567
Rochester	15	109,693	7,313
Vancouver	15	74,989	4,999
Puerto Rico	15	65,579	4,372
Charleston	15	59,879	3,992
Carolina	15	58,204	3,880
Minnesota	15	53,599	3,573
Seattle	15	50,112	3,341
Atlanta	15	34,214	2,281
Miami	15	25,512	1,701
Total		850,730	5,156



CARDS

NO	NAME	POS	GP	GS	MIN	G	<u>A</u>	PTS	GWG	РКА	PKS	SHT	FLS	<u>c</u>	E
10		<u>гоз</u> М	30	27	2409	<u>G</u> 6	<u>n</u> 5	17	4	0	<u> </u>	<u>36</u>	28	<u>c</u> 4	<u>E</u> 0
	MENYONGAR, Johnny KREAMALMEYER, Luke	M/D	30 30	21 28	2409 2390		5 9	17	4 2	0	0	36 27		4	0
4	,	IVI/D F				4			2				19	-	
9 8	DELICATE, Matthew	r F	28 22	18 19	1707	5 5	3 2	13 12	1	0 1	0 1	33 49	32 25	1 4	0 0
8 15	SALLES, Mauricio ZE ROBERTO	r M	15	19	1625 1186			8	1	0	0	49 9	25 19	4 3	0
13	GREGOR, Andrew	M	15	14	832	3 2	2 1	о 5	1	0	0	9 10	19	3	0
12	EARLS, Danny	M	14	10	032 1619	1	3	5	0	0	0	5	12	1	0
16	•	D	19 25	19 25	2250	1	3 0		0	0	0	о 8	36	7	0
	PALGUTA, Scott	D				2 2		4		0	0	-			
18 6	SMITH, Ross	_	15 27	15 27	1192	2	0	4 3	1 0	0	0	8	20 32	4 3	0 0
6 11	FITZPATRICK, Tiger ANTUNEZ, Daniel	M D	8	21 8	1412 640	1	1 0	3 2	1	0	0	15 2	32 11	3	0
23	LOERA, Alfonso	D	0 17	0 15	1196	1	0	2	0	0	0	5	16	1	1
25	HEINS, Ryan	D	7	2	271	1	0	2	0	0	0	5	8	0	0
25 7	GUPPY, Steve	M	21	19	1502	0	2	2	0	0	0	16	15	3	1
35	MARTINEZ, Rey	M	7	0	76	0	1	1	0	0	0	0	3	0	0
13	BALL, John	M	27	20	1862	0	0	0	0	0	0	5	27	3	1
2	CRAFT, Nate	M/D	13	10	821	0	0	0	0	0	0	0	7	0	0
27	BONSEU, Tenywa	D	13	8	720	0	0	0	0	0	0	2	5	2	0
21	MILWARD, Evan	F	12	2	211	0	0	0	0	0	0	3	6	0	0
20	SEVERS, Chad	F	9	0	64	0	0	0	0	0	0	1	1	0	0
11	DIALLO, Hamed	F	8	5	474	0	0	0	0	1	0	6	11	0	0
44	BERTZ, Ken	D	5	2	245	0	0	0	0	0	0	1	6	1	0
12	CHARLES, Atiba	D	5	5	346	0	0	0	0	0	0	1	7	0	0
3	SEMBALUK, Leigh	F	4	0	86	0	0	0	0	0	0	0	0	0	0
35	MARCINA, Alen	F	4	2	139	0	0	0	0	0	0	2	1	0	0
5	REYES, J.P.	M/D	4 3	1	63	0	0	0	0	0	0	0	0	0	0
22	LOREI, Andrew	F	2	0	12	0	0	0	0	0	0	0	0	0	0
16	MARPLES, Nigel	D	1	0	45	0	0	0	0	0	0	0	0	0	0
24	VALLOW, Scott	GK	29	29	2610	0	0	0	0	0	0	0	0	1	0
1	MELIA, Tim	GK	1	1	90	0	0	0	0	0	0	0	0	0	0
1	Own Goal	OR	1	1	00	1	0	Ū	U	0	U	0	U	0	Ŭ
	TOTALS		30			35	29	97	11	2	1	249	359	43	3
	1011110							•-		-	-				Ŭ
NO	GOALKEEPER	GP	GS	MIN	GA	<u>svs</u>	GAA	<u>so</u>	w	L	D	FACE	D	PKF	PKG
24	VALLOW, Scott	29	29	2610	31	94	1.07	10	11	9	9	308		2	2
1	MELIA, Tim	1	1	90	1	3	1.00	0	0	1	0	12		0	0
	TOTALS	30	30	2700	32	97	1.07	10	11	10	9	320		2	2
	RECORD	<u>GP</u>	W	L	D		SCOR	ING	<u>1ST</u>	2ND	TOT		<u>SHO</u>	<u>TS</u>	<u>TOT</u>
	HOME	15	7	3	5		RHIN	IOS	17	18	35		RHIN	OS	249
	ROAD	15	4	7	4		OF	P	15	17	32		OP	P	320
	TOTALS	30	11	10	9										
									A	DDITI	ONAL S	STATIS'	TICS		
	RHINOS WHEN		W	L	D			RH	INOS					ОРР	
	SCORING FIRST GOAL		10	0	3				164	С	ORNER I	KICKS		142	
	ALLOWING FIRST GOAL		1	10	3				61	•	OFFSIE			78	
	OUTSHOOTING OPP		6	2	3				2	PI	ENALTY			2	
	SHOTS TIED		0	0	1				2		PKs SCO			2	
	OUTSHOT BY OPP		5	8	5				350		FOUL			203	
	LEADING AT HALFTIME		10	0	1				43		CAUTIC			42	
	TIED AT HALFTIME		0	4	6				3		EJECTIC			2	
	TRAILING AT HALFTIME		1	6	2						-				

<u>GM</u>	DATE	OPPONENT	SCORE	W/L/D	<u>RECORD</u>	GOAL SCORERS	GOALKEEPER	<u>SHOTS</u>	ATT
1	5/2	at Charleston	0-2	\mathbf{L}	0-1-0	None	Vallow	3-6	3,355
2	5/4	at Minnesota	0-1	L	0-2-0	None	Vallow	1-6	4,215
3	5/8	at Portland	0-0	D	0-2-1	None	Vallow	4-11	7,519
4	5/10	at Vancouver	0-1	L	0-3-1	None	Vallow	3-14	4,762
5	5/14	at Seattle	1-1	D	0-3-2	Palguta	Vallow	17-17	1,861
6	5/17	CHARLESTON	0-1	L	0-4-2	None	Vallow	11-9	7,138
7	5/24	at Carolina	1-1	D	0-4-3	Salles	Vallow	7-9	4,510
8	6/1	PORTLAND	2-1	w	1-4-3	Delicate, Menyongar	Vallow	10-9	5,123
9	6/7	MIAMI FC	0-0	D	1-4-4	None	Vallow	18-15	7,026
10	6/13	VANCOUVER	3-0	w	2-4-4	Salles (2), Menyongar	Vallow	15-12	7,471
11	6/20	CAROLINA	3-3	D	2-4-5	Salles,Palguta, OwnGoal	Vallow	10-6	8,309
12	6/28	at Charleston	1-3	L	2-5-5	Ze Roberto	Vallow	7-16	3,639
13	7/5	VANCOUVER	3-1	w	3-5-5	Ze Roberto(2), Johnny Menyongar	Vallow	13-8	7,356
14	7/11	SEATTLE	1-0	W	4-5-5	Kreamalmeyer	Vallow	10-7	8,167
15	7/13	MIAMI FC	0-0	D	4-5-6	None	Vallow	8-10	7,296
16	7/18	at Seattle	3-1	w	5-5-6	Kreamalmeyer,Gregor, Delicate	Vallow	6-16	2,965
17	7/20	at Minnesota	1-0	w	6-5-6	Menyongar	Vallow	8-11	3,176
18	7/25	MONTREAL	1-1	D	6-5-7	Earls	Vallow	6-14	8,948
19	7/27	at Montreal	2-0	w	7-5-7	Kreamalmeyer, Delicate	Vallow	6-17	13,034
20	8/3	ATLANTA	3-4	L	7-6-7	Gregor, Delicate, Salles	Vallow	12-16	6,852
21	8/8	at Puerto Rico	0-4	L	7-7-7	None	Vallow	5-12	4,303
22	8/10	PUERTO RICO	1-1	D	7-7-8	Loera	Vallow	11-4	6,062
23	8/13	at Montreal	0-1	L	7-8-8	None	Vallow	9-10	10,137
24	8/16	MINNESOTA	3-1	W	8-8-8	Menyongar, Antunez	Vallow	9-11	8,834
24	8/23	ATLANTA	2-0	W	9-8-8	Smith, Fitzpatrick	Vallow	13-9	8,763
25	8/30	at Atlanta	1-0	W	10-8-8	Menyongar	Vallow	3-9	2,417
27	9/6	PORTLAND	2-0	W	11-8-8	Delicate, Heins	Vallow	9-7	6,570
28	9/12	PUERTO RICO	0-2	L	11-9-8	None	Vallow	10-7	5,787
29	9/14	at Carolina	1-1	D	11-9-9	Smith	Vallow	6-10	3,015
30	9/17	at Miami FC	0-1	L	11-10-9	None	Melia	8-12	593

15	= Home Games	ATTE	NDANCE TOTALS	109,702	69,501	
		15	= Road Games	AVE	RAGE PER GAME	7,313

OVERALL								HOME					ROAD						
TEAM	GP	GR	w	L	D	<u>GF</u>	GA	PTS		GP	GR	w	Ŀ	D	<u>GP</u>	GR	W	Ŀ	D
ATLANTA	3	0	2	1	0	6	4	6		2	0	1	1	0	1	0	1	0	0
CAROLINA	3	0	0	0	3	5	5	3		1	0	0	0	1	2	0	0	0	2
CHARLESTON	3	0	0	3	0	1	6	0		1	0	0	1	0	2	0	0	2	0
MIAMI FC	3	0	0	1	2	0	1	2		2	0	0	0	2	1	0	0	1	0
MINNESOTA	3	0	2	1	0	4	2	6		1	0	1	0	0	2	0	1	1	0
MONTREAL	3	0	1	1	1	3	2	4		1	0	0	0	1	2	0	1	1	0
PORTLAND	3	0	2	0	1	4	1	7		2	0	2	0	0	1	0	0	0	1
PUERTO RICO	3	0	0	2	1	1	7	1		2	0	0	1	1	1	0	0	1	0
SEATTLE	3	0	2	0	1	5	2	7		1	0	1	0	0	2	0	1	0	1
VANCOUVER	<u>3</u>	<u>0</u>	<u>2</u>	1	<u>0</u>	<u>6</u>	<u>2</u>	<u>6</u>		<u>2</u>	<u>0</u>	<u>2</u>	<u>0</u>	<u>0</u>	<u>1</u>	<u>0</u>	<u>0</u>	1	<u>0</u>
TOTALS	30	0	11	10	9	35	32	42	*	15	0	7	3	5	15	0	4	7	4

1 point USL1 deduction for use of inelegible player = 41

USL First Division	Pts	GP	w	L	Т	GF	GA
Portland Timbers	58	30	16	4	10	45	19
Carolina RailHawks	55	30	16	7	7	43	19
Puerto Rico Islanders	53	30	15	7	8	44	31
Charleston Battery	53	30	14	5	11	33	21
Montreal Impact	43	30	12	11	7	32	31
Rochester Rhinos	43	30	11	9	10	34	32
Vancouver Whitecaps	42	30	11	10	9	42	36
Minnesota Thunder	31	30	7	13	10	39	44
Miami FC Blues	29	30	8	17	5	26	52
Austin Aztex (-2)	21	30	5	17	8	28	51
Cleveland City Stars	19	30	4	19	7	22	52

2009 PLAYOFFS

*-after extra time

Quarterfinals (Two-leg aggregate series) Portland receive a bye Sept. 24 Rochester 2-1 Puerto Rico

Sept. 24 Rochester 2-1 Puerto Rico Sept. 27 Puerto Rico 4-1 Rochester **Puerto Rico advance on 4-2 aggregate**

Sept. 24 Montreal 2-0 Charleston Sept. 27 Montreal 2-1 Charleston Montreal advance on 4-1 aggregate

Sept. 24 Vancouver 1-0 Carolina Sept. 27 Carolina 0-0 Vancouver Vancouver advance on 1-0 aggregate

Semifinals

Oct. 1 Montreal 2-1 Puerto Rico Oct. 4 Montreal 2-1 Puerto Rico Montreal advance 4-2 aggregate

Oct. 1 Vancouver 2-1 Portland Oct. 4 Vancouver 3-3 Portland Vancouver advance on 5-4 aggregate

USL First Division Championship

Oct. 10 Montreal 3-2 Vancouver Oct. 17 Montreal 3-1 Vancouver Montreal wins 6-3 aggregate

2009 USL First Division Award Winners

A-League Champions: Montreal Impact Runner-Up: Vancouver Whitecaps Most Valuable Player: Cristian Arrieta, Puerto Rico Goalkeeper of the Year: Steve Cronin, Portland Defender of the Year: Cristian Arrieta, Puerto Rico Rookie of the Year: Marcus Haber, Vancouver Whitecaps

Coach of the Year: Gavin Wilkinson, Portland Timbers

USL First Division All-League First Team

GK	Steve Cronin	Portland Timbers
D	Cristian Arrieta	Puerto Rico Islanders
D	Matt Bobo	Charleston Battery
D	Nelson Akwari	Charleston Battery
D	David Hayes	Portland Timbers
Μ	Ricardo Sanchez	Minnesota Thunder
Μ	Daniel Paladini	Carolina RailHawks
Μ	Ryan Pore	Portland Timbers
F	Johnny Menyongar	Rochester Rhinos
F	Charles Gbeke	Vancouver Whitecaps
F	Keita Mandjou	Portland Timbers

USL First Division All-League Second Team

GK	Bill Gaudette	Puerto Rico Islanders
D	Stephen DeRoux	Montreal Impact
D	Cameron Knowles	Portland Timbers
D	John Krause	Puerto Rico Islanders
D	Mark Schulte	Carolina RailHawks
М	Martin Nash	Vancouver Whitecaps
М	Lawrence Olum	Minnesota Thunder
М	Jonathan Steele	Puerto Rico Islanders
М	David Testo	Montreal Impact
F	Marlon James	Vancouver Whitecaps
F	Eddie Johnson	Austin Aztex

Leading Scorers	Goals	Assists	Points
Mandjou Keita, Por	11	7	29
Cristian Arrietta, PR	10	8	28
Charles Gbeke, Van	12	4	28
Johnny Menyongar, Roc	11	4	26
Ryan Pore, Por	10	3	23

Goals

Charles Gbeke , Van	12
Johnny Menyongar, Roc	11
Mandjou Keita, Por	11
Ryan Pore, Por	10
Cristian Arrietta, PR	10

	Ricardo Sanchez, Min	8
	Wesley Knight, Van	8
	Mandjou Keita, Por	7
)	Tiger Fitzpatrick, Roc	6
)	John Ball, Roc	6
	-	

Assists

Leading Goalkeepers	GP	MIN	GA	SO	GAA	W	
Dusty Hudock, Cha	18	1,611	5	12	0.28	10	
Caleb Patterson-Sewell, Car	15	1,350	8	10	0.53	9	
Steve Cronin, Por	28	2,508	11	10	0.68	15	
Eric Reed, Car	15	1,350	19	7	0.73	7	
Bill Gaudette, PRI	27	2,430	20	12	0.74	15	

Attendance

Team	GP	Total	Average
Montreal	15	180,494	12,033
Portland	15	146,008	9,734
Rochester	15	96,425	6,428
Vancouver	15	79,678	5,312
Charleston	15	53,013	3,534
Puerto Rico	15	49,391	3,293
Minnesota	15	48,135	3,209
Austin	15	44,611	2,974
Carolina	15	40,953	2,730
Cleveland	15	22,362	1,491
Miami FC	15	15,952	1,491
Total		777,022	4,709



																		CA	RDS
]	NO	NAME			<u>PC</u>	DS	GP	GS	MIN	<u>G</u>	<u>A</u>	<u>PTS</u>	<u>GWG</u>	<u>PKA</u>	<u>PKS</u>	<u>SHT</u>	<u>FLS</u>	<u>C</u>	<u>E</u>
	10	MENYONG	AR, Johi	nny	F	2	25	23	2,162	11	1	23	5	0	0	47	19	3	1
	6	FITZPATRIC	K, Tige	r	N	/I	28	23	2,094	2	6	10	1	0	0	32	20	3	0
	20	UKAH, Wari	ren		F	2	12	6	481	4	1	9	1	0	0	18	12	1	0
	29	ATIENO, Ta	i		F	2	17	13	1,252	2	2	6	1	1	1	31	26	4	1
	13	BALL, John			Γ)	28	26	1,891	0	6	6	0	0	0	14	22	6	1
	21	AMBERSLEY	Y, Mike		F	2	23	13	1,003	2	1	5	1	0	0	13	10	0	0
	17	NURSE, Chr	ris		N	/I	21	20	1,493	2	1	5	1	0	0	12	58	8	0
	12	GREGOR, A	ndrew		N	/I	24	17	1,490	2	1	5	0	0	0	32	24	8	0
	23	McFARLAN	-		F	2	12	8	754	2	0	4	1	1	0	19	7	0	0
	27	SHORT, Nar			Γ)	21	15	1,307	2	0	4	0	0	0	10	19	3	1
	2	SARKODIE,		•	N		24	6	721	1	2	4	1	0	0	12	12	2	0
	11	HEINS, Ryaı			F	2	24	17	1,395		2	4	0	0	0	23	14	3	0
	15	ROBERTO, 2			N		16	12	1,059		1	3	0	0	0	6	17	2	0
	8	KINDEL, Ste			Γ)	11	11	965	0	2	2	0	0	0	1	9	0	0
	22	KENTON, D			Γ		14	9	634	1	0	2	0	0	0	9	11	2	0
	5	SANCHO, B			Γ)	23	21	1,690	1	0	2	0	0	0	2	27	3	1
	16	EARLS, Dan	-		N		22	19	1,431		1	1	0	0	0	15	12	4	1
	4	BERTZ, Ken	-		Γ		29	29	2,610		0	0	0	1	0	22	28	4	0
	8	SALLES, Mai			F		11	6	565	0	0	0	0	0	0	10	11	1	0
	7	LOREI, And			N		11	8	548	0	0	0	0	0	0	3	7	1	0
	3	VELTEN, Ti			I		4	2	208	0	0	0	0	0	0	0	0	0	0
	30	HARDEN, T			I		1	1	90	0	0	0	0	0	0	0	0	0	0
	25	NUNES, Am	-		N		2	0	44	0	0	0	0	0	0	3	0	0	0
	24	VALLOW, S			G		19	18	1,575		0	0	0	0	0	0	1	2	0
	1	MELIA, Tim			G	ĸ	13	12	1,125	0	0	0	0	0	0	0	0	0	0
	HC	TILLEY, Dar	ren																1
		TOTATC					20	20	2 700	> 24	20	06	11	2	1	242	276	61	7
		TOTALS					30	30	2,700) 34	28	96	11	3 totals inc	l lude Re	343 d Card o	376 iven to I	61 Head (7 Coach
		TOTALS					30	30	2,700) 34	28	96		-	l clude Rea			-	
_		TOTALS					30	30	2,700) 34	28	96		-	-			-	
_		TOTALS					30	30	2,700) 34	28	96		-	-		iven to l	-	
_	GC	TOTALS DALKEEPE	R	GP		GS	30 <u>MI</u>		2,700 <u>GA</u>		28 <u>GAA</u>		* 1	totals inc	clude Ree	d Card g	iven to I	-	
<u>NO</u> 24				<u>GP</u> 19		<u>GS</u> 18		<u>N</u>	-) 34 <u>SVS</u> 67			* 1 <u>• w</u>	-	-	d Card g SHOTS	iven to I S D PI	Head (Coach
<u>NO</u>	VA	DALKEEPE					MI	<u>N</u> 75	GA	<u>svs</u>	GAA	<u>so</u>	* 1 <u>• w</u>	totals inc <u>L</u>	Llude Reo <u>D</u>	d Card g SHOTS <u>FACEI</u>	iven to I S D PI	Head (Coach <u>PKS</u>
<u>NO</u> 24	VA ME	DALKEEPE LLOW, Scott		19		18	<u>MI</u> 1,53 1,12	N 75 25	<u>GA</u> 20	<u>SVS</u> 67	<u>GAA</u> 1,21	<u>. SO</u> 4 6	* 1 0 7 4	totals inc <u>L</u> 7	elude Reo <u>D</u> 3	d Card g SHOTS <u>FACEI</u> 191	iven to I 5 <u>5</u> <u>P1</u>	Head (<u>KF</u> 3	Coach <u> PKS</u> 2 1
<u>NO</u> 24	VA ME	DALKEEPE LLOW, Scott LLA, Tim		19 13		18 12	<u>MI</u> 1,52	N 75 25	<u>GA</u> 20 12	SVS 67 59	GAA 1,21 0.98	<u>. SO</u> 4 6	* 1 0 7 4	totals inc <u>L</u> 7 2	Elude Red D 3 7	d Card g SHOTS FACEI 191 142	iven to I 5 <u>5</u> <u>P1</u>	Head (<u>KF</u> 3 2	Coach <u>PKS</u> 2
<u>NO</u> 24	VA ME	DALKEEPE LLOW, Scott LLA, Tim		19 13		18 12	<u>MI</u> 1,53 1,12	N 75 25	<u>GA</u> 20 12	SVS 67 59	GAA 1,21 0.98	<u>. SO</u> 4 6	* 1 0 7 4	totals inc <u>L</u> 7 2	Elude Red D 3 7	d Card g SHOTS FACEI 191 142	iven to I 5 <u>5</u> <u>P1</u>	Head (<u>KF</u> 3 2	Coach <u> PKS</u> 2 1
<u>NO</u> 24 1	VA ME TC	DALKEEPE LLOW, Scott LIA, Tim DTALS		19 13 32	:	18 12 30	<u>MII</u> 1,52 1,12 2,7 (<u>N</u> 75 25 00	<u>GA</u> 20 12 32	SVS 67 59	<u>GAA</u> 1,21 0.98 1.13	<u>. SO</u> 4 6	* • 9 <u>W</u> 7 4 11	L T 2 9	D 3 7 10	d Card g SHOTS <u>FACEI</u> 191 142 333	iven to I	Head (<u>KF</u> 3 2 5	Coach <u>PKS</u> 2 1 3
<u>NO</u> 24 1	VA ME TC	DALKEEPE LLOW, Scott LIA, Tim DTALS	GP	19 13 32 <u>W</u>	Ŀ	18 12 30 <u>D</u>	<u>MII</u> 1,52 1,12 2,7 (<u>N</u> 75 25 00	<u>GA</u> 20 12 32 RING	SVS 67 59	<u>GAA</u> 1,21 0.98 1.13 <u>1ST</u>	<u>. SO</u> 4 6	* • 2 <u>W</u> 7 4 11	<u>L</u> 7 2 9	D 3 7 10 TOT	d Card g SHOTS <u>FACEI</u> 191 142 333	iven to I	Head (<u>KF</u> 3 2 5 5 <u>S</u>	Coach <u>PKS</u> 2 1 3 <u>TOT</u>
<u>NO</u> 24 1 <u>R</u> H	VA ME TC RECO	DALKEEPE LLOW, Scott LIA, Tim DTALS	<u>GP</u> 15	19 13 32 <u>W</u> 3	: <u>ل</u> 4	18 12 30 <u>D</u> 8	<u>MII</u> 1,52 1,12 2,7 (<u>N</u> 75 25 00 <u>SCOI</u> RHI	<u>GA</u> 20 12 32 RING	SVS 67 59	<u>GAA</u> 1,21 0.98 1.13 <u>1ST</u> 14	<u>. SO</u> 4 6	* 1 2 4 11 <u>2</u> NJ 20	L 7 2 9 D	D 3 7 10 TOT 34 34 34	d Card g SHOTS <u>FACEI</u> 191 142 333	iven to I	Head (<u>KF</u> 3 2 5 5 <u>S</u>	Coach <u>PKS</u> 2 1 3 <u>TOT</u> 343
<u>NO</u> 24 1 H R	VA ME TC AECO IOME IOME	DALKEEPE LLOW, Scott LIA, Tim DTALS RD	GP 15 15	19 13 32 <u>W</u> 3 8	L 4 5	18 12 30 <u>D</u> 8 2	<u>MII</u> 1,52 1,12 2,7 (<u>N</u> 75 25 00 <u>SCOI</u> RHI	<u>GA</u> 20 12 32 RING	SVS 67 59	<u>GAA</u> 1,21 0.98 1.13 <u>1ST</u>	<u>. SO</u> 4 6	* • 2 <u>W</u> 7 4 11	L 7 2 9 D	D 3 7 10 TOT	d Card g SHOTS <u>FACEI</u> 191 142 333	iven to I	Head (<u>KF</u> 3 2 5 5 <u>S</u>	Coach <u>PKS</u> 2 1 3 <u>TOT</u>
<u>NO</u> 24 1 H R	VA ME TC RECO	DALKEEPE LLOW, Scott LIA, Tim DTALS RD	<u>GP</u> 15	19 13 32 <u>W</u> 3	: <u>ل</u> 4	18 12 30 <u>D</u> 8	<u>MII</u> 1,52 1,12 2,7 (<u>N</u> 75 25 00 <u>SCOI</u> RHI	<u>GA</u> 20 12 32 RING	SVS 67 59	<u>GAA</u> 1,21 0.98 1.13 <u>1ST</u> 14	. <u>SO</u> 4 6 10	* 1 7 4 11 <u>201</u> 20 23	L 7 2 9	D 3 7 10 TOT 34 32	d Card g SHOT FACEI 191 142 333	iven to I	Head (<u>KF</u> 3 2 5 5 <u>S</u>	Coach <u>PKS</u> 2 1 3 <u>TOT</u> 343
<u>NO</u> 24 1 <u>F</u> H R T	VA ME TC COME COAD	DALKEEPE LLOW, Scott LLA, Tim DTALS RD LS	GP 15 15	19 13 32 <u>W</u> 3 8 11	<u>L</u> 4 5 9	18 12 30 <u>D</u> 8 2 10	<u>MII</u> 1,52 1,12 2,7 (<u>N</u> 75 25 00 <u>SCOI</u> RHI	<u>GA</u> 20 12 32 RING	SVS 67 59	<u>GAA</u> 1,21 0.98 1.13 15T 14 9	 4 6 10	* 1 2 4 11 <u>2</u> NJ 20	L 7 2 9	D 3 7 10 TOT 34 32	d Card g SHOT FACEI 191 142 333	SHOT RHINO	Head (<u>KF</u> 3 2 5 <u>S</u> S	Coach <u>PKS</u> 2 1 3 <u>TOT</u> 343
<u>NO</u> 24 1 H R T	VA ME TC COME COAD COTA	DALKEEPE LLOW, Scott LLA, Tim DTALS RD LS DS WHEN	<u>GP</u> 15 15 30	19 13 32 <u>W</u> 3 8 11 <u>W</u>	<u>L</u> 4 5 9 <u>L</u>	18 12 30 <u>D</u> 8 2 10 <u>D</u>	<u>MII</u> 1,52 1,12 2,7 (<u>N</u> 75 25 00 <u>SCOI</u> RHI	<u>GA</u> 20 12 32 RING	SVS 67 59	<u>GAA</u> 1,21 0.98 1.13 <u>1ST</u> 14 9 <u>RHI</u>	 4 6 10	* 1 7 4 11 <u>201</u> 20 23	L 7 2 9 D	D 3 7 10 <u>TOT</u> 34 32 ATISTIC	d Card g SHOT FACEI 191 142 333	SHOT RHINO OPP	Head (<u>KF</u> 3 2 5 <u>S</u> <u>P</u>	Coach <u>PKS</u> 2 1 3 <u>TOT</u> 343
<u>NO</u> 24 1 R H R T S	VA ME TC COME COAD COTAL	DALKEEPE LLOW, Scott LLA, Tim DTALS RD LS DS WHEN IG FIRST GO	<u>GP</u> 15 15 30 AL	19 13 32 <u>W</u> 3 8 11 <u>W</u> 10	<u>L</u> 4 5 9 <u>L</u> 0	18 12 30 <u>D</u> 8 2 10 <u>D</u> 1	<u>MII</u> 1,52 1,12 2,7 (<u>N</u> 75 25 00 <u>SCOI</u> RHI	<u>GA</u> 20 12 32 RING	SVS 67 59	GAA 1,21 0.98 1.13 154	 4 6 10	* 1 7 4 11 <u>201</u> 20 23	L 7 2 9 D VAL ST	D 3 7 10 <u>TOT</u> 34 32 ATISTIC	d Card g SHOT FACEI 191 142 333	SHOT RHINO OPP	Head (<u>KF</u> 3 2 5 5 <u>S</u> <u>P</u> 3	Coach <u>PKS</u> 2 1 3 <u>TOT</u> 343
NO 24 1 R H R T S A	VA ME TC IOME IOME IOAD COTAL	DALKEEPE LLOW, Scott LLA, Tim DTALS TALS RD LS DS WHEN IG FIRST GO ING FIRST GO	<u>GP</u> 15 15 30 AL COAL	19 13 32 <u>W</u> 3 8 11 10 1	L 4 5 9 L 0 9	18 12 30 D 8 2 10 D 1 2	<u>MII</u> 1,52 1,12 2,7 (<u>N</u> 75 25 00 <u>SCOI</u> RHI	<u>GA</u> 20 12 32 RING	SVS 67 59	GAA 1,21 0.98 1.13 154 76	 4 6 10	* (2 4 11 20 23 0011101	L 7 2 9 D VAL ST CORNE OFFS	D 3 7 10 TOT 34 32 ATISTIC R KICKS IDES	d Card g SHOT FACEI 191 142 333	iven to 1 5 P SHOT RHINO OPP 14: 71	Head (<u>KF</u> 3 2 5 5 <u>S</u> 8 8 8 8 8 1 1 1 1 1 1 1 1 1 1 1 1 1	Coach <u>PKS</u> 2 1 3 <u>TOT</u> 343
<u>NO</u> 24 1 H R T T	VA ME TC IOME IOME IOAD IOTAI	DALKEEPE LLOW, Scott LLA, Tim DTALS TALS RD LS DS WHEN IG FIRST GO ING FIRST GO OOTING OPE	<u>GP</u> 15 15 30 AL COAL	19 13 32 W 3 8 11 10 1 5	<u>L</u> 4 5 9 <u>L</u> 0 9 4	18 12 30 <u>D</u> 8 2 10 <u>D</u> 1 2 7	<u>MII</u> 1,52 1,12 2,7 (<u>N</u> 75 25 00 <u>SCOI</u> RHI	<u>GA</u> 20 12 32 RING	SVS 67 59	<u>GAA</u> 1,21 0.98 1.13 151 14 9 RHII 154 76 3	 4 6 10	* (2 4 11 20 23 0011101	L 7 2 9 D VAL ST CORNE OFFS PENALT	D 3 7 10 <u>TOT</u> 34 32 ATISTIC R KICKS VIDES Y KICKS	d Card g SHOT FACEI 191 142 333	SHOT SHOT RHINO: OPP 14: 71 5	Head (<u>KF</u> 3 2 5 5 <u>S</u> 8 8 8 1 1	Coach <u>PKS</u> 2 1 3 <u>TOT</u> 343
<u>NO</u> 24 1 H R T S S A C S	COAD COAD COAD COAD COAD COAD COAD COAD	DALKEEPE LLOW, Scott LLA, Tim DTALS TALS RD LS LS JG FIRST GO ING FIRST GO ING FIRST GO OOTING OPP TIED	<u>GP</u> 15 15 30 AL COAL	19 13 32 W 3 8 11 10 1 5 1	<u>L</u> 4 5 9 <u>L</u> 0 9 4 0	18 12 30 D 8 2 10 D 1 2 7 0	<u>MII</u> 1,52 1,12 2,7 (<u>N</u> 75 25 00 <u>SCOI</u> RHI	<u>GA</u> 20 12 32 RING	SVS 67 59	GAA 1,21 0.98 1.13 IST 14 9 RHII 154 76 3 1	 4 6 10	* (2 4 11 20 23 0011101	L 7 2 9 D VAL ST CORNE OFFS PENALT PKs SC	D 3 7 10 <u>TOT</u> 34 32 ATISTIC R KICKS SIDES Y KICKS CORED	d Card g SHOT FACEI 191 142 333	iven to J <u>S</u> <u>P</u> <u>S</u> <u>S</u> <u>S</u> <u>S</u> <u>S</u> <u>S</u> <u>S</u> <u>S</u>	Head (<u>KF</u> 3 2 5 5 <u>S</u> 8 9 1	Coach <u>PKS</u> 2 1 3 <u>TOT</u> 343
NO 24 1 H R T S S A C S S C	VA ME TC OME OAD CORIN LLOW OUTSHO	DALKEEPE LLOW, Scott LLA, Tim DTALS DTALS IS IS IS IS FIRST GO ING FIRST G OOTING OPP TIED OT BY OPP	GP 15 15 30 AL SOAL	19 13 32 W 3 8 11 10 1 5 1 5	<u>L</u> 4 5 9 <u>L</u> 0 9 4 0 5	18 12 30 <u>D</u> 8 2 10 <u>D</u> 1 2 7 0 3	<u>MII</u> 1,52 1,12 2,7 (<u>N</u> 75 25 00 <u>SCOI</u> RHI	<u>GA</u> 20 12 32 RING	SVS 67 59	GAA 1,21 0.98 1.13 151 14 9 RHII 154 76 3 1 376	 4 6 10	* (2 4 11 20 23 0011101	L 7 2 9 D UAL ST CORNE OFFS PENALT PKs SC FOI	D 3 7 10 TOT 34 32 ATISTIC R KICKS SIDES Y KICKS CORED JUS	d Card g SHOT FACEI 191 142 333	iven to I S P SHOT RHINO OPP 144 71 5 3 35	Head (<u>KF</u> 3 2 5 5 <u>S</u> 8 9	Coach <u>PKS</u> 2 1 3 <u>TOT</u> 343
NO 24 1 H R T S S C C L	VA ME TC OME OME OAD COTAI CORIN LLOW DUTSHO EADIN	DALKEEPE LLOW, Scott LLA, Tim DTALS DTALS IS DS WHEN IG FIRST GO ING FIRST GO ING FIRST GO OOTING OPH TIED OT BY OPP IG AT HALFT	GP 15 15 30 AL SOAL	19 13 32 W 3 8 11 10 1 5 1 5 7	L 4 5 9 L 0 9 4 0 5 0	18 12 30 D 8 2 10 D 1 2 7 0 3 0	<u>MII</u> 1,52 1,12 2,7 (<u>N</u> 75 25 00 <u>SCOI</u> RHI	<u>GA</u> 20 12 32 RING	SVS 67 59	GAA 1,21 0.98 1.13 1.13 1.13 1.14 9 RHII 154 76 3 1 376 61	 4 6 10	* (2 4 11 20 23 0011101	L 7 2 9 D UAL ST CORNE OFFS PENALT PENALT FOI CAUT	D 3 7 10 TOT 34 32 ATISTIC R KICKS CORED ULS TONS	d Card g SHOT FACEI 191 142 333	iven to I S P SHOT RHINO OPP 144 71 5 3 355 54	Head (<u>KF</u> 3 2 5 5 <u>S</u> 8 9 4	Coach <u>PKS</u> 2 1 3 <u>TOT</u> 343
NO 24 1 H R T S S S C C L I T	CORIN CONE C	DALKEEPE LLOW, Scott LLA, Tim DTALS DTALS IS IS IS IS FIRST GO ING FIRST G OOTING OPP TIED OT BY OPP	GP 15 15 30 AL SOAL P	19 13 32 W 3 8 11 10 1 5 1 5	<u>L</u> 4 5 9 <u>L</u> 0 9 4 0 5	18 12 30 <u>D</u> 8 2 10 <u>D</u> 1 2 7 0 3	<u>MII</u> 1,52 1,12 2,7 (<u>N</u> 75 25 00 <u>SCOI</u> RHI	<u>GA</u> 20 12 32 RING	SVS 67 59	GAA 1,21 0.98 1.13 151 14 9 RHII 154 76 3 1 376	 4 6 10	* (2 4 11 20 23 0011101	L 7 2 9 D UAL ST CORNE OFFS PENALT PKs SC FOI	D 3 7 10 TOT 34 32 ATISTIC R KICKS CORED ULS TONS	d Card g SHOT FACEI 191 142 333	iven to I S P SHOT RHINO OPP 144 71 5 3 35	Head (<u>KF</u> 3 2 5 5 <u>S</u> 8 9 4	Coach <u>PKS</u> 2 1 3 <u>TOT</u> 343

<u>GM</u>	DAY	DATE	OPPONENT	SCORE	W/L/D	RECORD	GOAL SCORERS	GOALKEEPER	ATT
1	Sat	4/18	at Carolina	0-1	\mathbf{L}	0-1	None	Vallow	3,427
2	Fri	4/24	at Puerto Rico	0-0	Т	0-1-1	None	Vallow	4,078
3	Sun	4/26	at Miami FC	2-1	W	1-1-1	Menyongar (2)	Vallow	1,570
4	Fri	5/1	at Cleveland	3-0	W	2-1-1	Atieno, Menyongar, Amberlsey	Melia	2,087
5	Sat	5/9	at Montreal	2-1	W	3-1-1	Nurse, Fitzpatrick	Vallow	12,246
6	Thur	5/14	at Portland	1-2	\mathbf{L}	3-2-1	Kenton	Vallow	7,556
7	Sat	5/16	at Vancouver	2-1	W	4-2-1	Nurse, Menyongar	Vallow	5,288
8	Sat	5/23	at Charleston	0-2	L	4-3-1	None	Vallow	3,874
9	Sat	5/30	Montreal	0-1	L	4-4-1	None	Vallow	10,137
10	Sat	6/6	Minnesota	0-0	Т	4-4-2	None	Melia	6,902
11	Sat	6/13	at Cleveland	0-3	\mathbf{L}	4-5-2	None	Vallow	1,512
12	Sun	6/21	at Austin	2-0	W	5-5-2	Sarkodie, Sancho	Melia	3,114
13	Sat	6/27	at Minnesota	2-1	W	6-5-2	Gregor, Ambersley	Melia	3,421
14	Sun	7/5	Austin	4-1	w	7-5-2	Menyongar, Ukah Short, Heins	Vallow/Melia	6,894
15	Fri	7/10	Puerto Rico	0-0	Т	7-5-3	None	Melia	7,369
16	Wed	7/15	Montreal	0-0	Т	7-5-4	None	Melia	5,391
17	Sat	7/18	Charleston	1-1	Т	7-5-5	Menyongar	Melia/Vallow	5,789
18	Sat	7/25	Cleveland	4-1	w	8-5-5	Ukah, Menyongar (2) Atieno	Vallow	4,853
19	Fri	7/31	Vancouver	1-3	L	8-6-5	Fitzpatrick	Melia	6,411
20	Wed	8/5	Carolina	0-1	L	8-7-5	None	Vallow	5,734
21	Sat	8/8	Austin	1-0	w	9-7-5	Menyongar	Vallow	4,752
22	Sat	8/15	Portland	1-4	L	9-8-5	Ukah	Vallow	6,071
23	Wed	8/19	Minnesota	3-3	т	9-8-6	Ukah, Gregor, Short	Melia	5,190
24	Sat	8/22	Carolina	0-0	Т	9-8-7	None	Melia	7,758
24	Sat	8/29	at Vancouver	1-1	Т	9-8-8	Roberto	Melia	5,288
25	Thur	9/3	at Portland	2-1	W	10-8-8	McFarlane (2)	Vallow	11,683
27	Sun	9/6	at Puerto Rico	0-2	\mathbf{L}	10-9-8	None	Melia	1,447
28	Tue	9/8	at Miami FC	2-1	W	11-9-8	Menyongar (2)	Vallow	460
29	Sun	9/13	Miami FC	0-0	Т	11-9-9	None	Vallow	6,381
30	Fri	9/18	Charleston	0-0	т	11-9-10	None	Vallow	6,795

15 15 = Home Games = Road Games 96,427

63,971

6,428

4,264

USL First Division 2009 Regular Season

OVERALL TEAM GP GR W L D GF GA P									н	OME				ROAD					
<u>TEAM</u>	<u>GP</u>	<u>GR</u>	W	L	<u>D</u>	<u>GF</u>	GA	<u>PTS</u>	<u>GP</u>	<u>GR</u>	W	L	<u>D</u>	<u>GP</u>	<u>GR</u>	W	L	<u>D</u>	
AUSTIN	3	0	3	0	0	7	1	9	2	0	2	0	0	1	0	1	0	0	
CAROLINA	3	0	0	2	1	0	2	1	2	0	0	1	1	1	0	0	1	0	
CHARLESTON	3	0	0	1	2	1	3	2	2	0	0	0	2	1	0	0	1	0	
CLEVELAND	3	0	2	1	0	7	4	6	1	0	1	0	0	2	0	1	1	0	
MIAMI FC	3	0	2	0	1	4	2	7	1	0	0	0	1	2	0	2	0	0	
MINNESOTA	3	0	1	0	2	5	4	5	2	0	0	0	2	1	0	1	0	0	
MONTREAL	3	0	1	1	1	2	2	4	2	0	0	1	1	1	0	1	0	0	
PORTLAND	3	0	1	2	0	4	7	3	1	0	0	1	0	2	0	1	1	0	
PUERTO RICO	3	0	0	1	2	0	2	2	1	0	0	0	1	2	0	0	1	1	
VANCOUVER	<u>3</u>	<u>0</u>	1	1	1	<u>4</u>	<u>5</u>	<u>4</u>	<u>1</u>	<u>0</u>	1	<u>0</u>	0	<u>2</u>	<u>0</u>	1	<u>0</u>	1	
TOTALS	30	0	11	9	10	34	32	43	15	0	3	4	8	15	0	8	5	2	

USSF D2 Pro League 2010 REGULAR SEASON

USL Conference	GP	W	\mathbf{L}	Т	GF	GA	PTS
Rochester Rhinos	30	16	8	6	38	24	54
Austin Aztex	30	15	7	8	53	40	53
Portland Timbers	30	13	7	10	34	23	49
NSC Minnesota Stars	30	11	12	7	32	36	40
Puerto Rico Islanders	30	9	11	10	37	35	37
FC Tampa Bay	30	7	12	11	41	46	32
NASL Conference	GP	W	\mathbf{L}	Т	GF	GA	PTS
NASL Conference Carolina RailHawks	GP 30	W 13	L 9	T 8	GF 44	GA 32	PTS 47
			_	-	-		
Carolina RailHawks	30	13	9	8	44	32	47
Carolina RailHawks Vancouver Whitecaps	30 30	13 10	9 5	8 15	44 32	32 22	47 45
Carolina RailHawks Vancouver Whitecaps Montreal Impact	30 30 30	13 10 12	9 5 11	8 15 7	44 32 36	32 22 30	47 45 43

2010 PLAYOFFS

*-after extra time

Quarterfinals (Two-leg aggregate series)

Oct. 7 Puerto Rico 2-0 Rochester Oct. 9 Rochester 2-1 Puerto Rico **Puerto Rico advance on 3-2 aggregate**

Oct. 7 Vancouver 2-0 Portland Oct. 10 Portland 1-0 Vancouver Vancouver advance on 2-1 aggregate

Oct. 6 Montreal 2-0 Austin Oct. 9 Montreal 3-2 Austin **Montreal advance on 5-2 aggregate**

Oct. 6 Carolina 0-0 NSC Minnesota Oct. 9 Carolina 4-0 NSC Minnesota **Carolina advance on 4-0 aggregate**

Semifinals

Oct. 14 Vancouver 0-0 Puerto Rico Oct. 17 Puerto Rico 2-0 Vancouver **Puerto Rico advance 2-0 aggregate**

Oct. 14 Montreal 1-0 Carolina Oct. 17 Carolina 2-0 Montreal Carolina advance on 2-1 aggregate

USSF D2 Championship

Oct. 24 Puerto Rico 2-0 Carolina Oct. 30 Puerto Rico 1-1 Carolina **Puerto Rico wins 3-1 aggregate**

2010 USSF D2 Award Winners

USSF D2 Champions: Puerto Rico Islanders Runner-Up: Carolina RailHawks Most Valuable Player: Ryan Pore, Portland Timbers Goalkeeper of the Year: Jay Nolly, Vancouver Whitecaps

Defender of the Year: Greg Janicki, Vancouver Whitecaps

Rookie of the Year: Maxwell Griffin, Austin Aztex Coach of the Year: Bob Lilley, Rochester Rhinos

USSF D2 Best XI

GK	Jay Nolly	Vancouver Whitecaps
D	Greg Janicki	Vancouver Whitecaps
D	Aaron Pitchkolan	Rochester Rhinos
D	Troy Roberts	Rochester Rhinos
Μ	Ryan Pore	Portland Timbers
Μ	Martin Nash	Vancouver Whitecaps
Μ	Jamie Watson	Austin Aztex
Μ	Daniel Paladini	Carolina RailHawks
F	Eddie Johnson	Austin Aztex
F	Ali Gerba	Montreal Impact

USSF D2 Pro League 2010 REGULAR SEASON

Leading Scorers		Go	bals		Ās	sists	Points
Ryan Pore, Port]	15			4	34
Edward Johnson, Aus]	13			4	30
Paulo Araujo, Jr., Mia			8			4	20
Maxwell Griffin, Aus			7			5	19
Mike Ambersley, AC Stl			9			0	18
Jamie Watson, Aus			6			6	18
Aaron King, Tam			9			0	18
Goals				Assis	sts		
Ryan Pore, Port	15			Marti	n Nash, N	7an	7
Edward Johnson, Aus	13			Jamie	Watson,	Aus	6
Mike Ambersley, AC Stl.	9			Andr	ew Hoxi	e, Roc	5
Aaron King, Tam	9			Corn	elius Stev	vart, Van	5
Paulo Araujo, Jr.	8			Leona	ardo DiLo	orenzo	5
David Foley, PR	8			Maxv	vell Griffi	n, Aus	5
				Luke	Kreamal	meyer, AC S	stl 5
Leading Goalkeepers	GP	MIN	GA	so	GAA	w	
Jay Nolly, Van	30	2,692	22	18	0.74	10	
Neal Kitson, Roc	17	1,506	13	Z	0.79	9	
Steve Cronin, Port	28	2,509	22	12	0.79	11	
Scott Vallow, Roc	14	1,184	11	3	0.82	Z	
Eric Reed, Car	20	1,800	18	8	0.90	13	

Attendance		
Team	GP	Average
Montreal	15	12,397
Portland	15	10,727
Rochester	15	6,464
Vancouver	15	5,152
Tampa Bay	15	3,866
Puerto Rico	15	3,765
Austin	15	3,733
AC St. Louis	15	2,750
Carolina	15	2,241
Minnesota	15	1,374
Miami FC	15	1,254
Crystal Palace	15	1,073
Total		



USSF D2 Pro League 2010 Regular Season

_					_			_								
NO	NAME	POS	GP	GS	MIN	G	A	PTS	GWG	GTG	PKA	PKS	SHT	FLS	C	E
18	KISSI, Isaac	F	24	12	1,203	8	2	18	4	0	0	0	22	18	0	0
7	HAMILTON, Anthony	F	28	17	1,449	5	1	11	2	0	0	0	27	13	0	0
23	HOXIE, Andrew	F	17	8	778	3	5	11	0	0	1	1 0	19	9	1	0
11 13	HEINS, Ryan ROSENLUND, Tyler	D M	25 28	15 23	1,239 1,997	4 2	2 5	10 9	2 1	1 0	1 0	0	18 19	19 25	3 5	0 0
13 4	PITCHKOLAN, Aaron	M/D	20 25	23 23	2,156	2	5 2	9 6	0	0	0	0	19	25 37	5 7	1
+ 12	ROBERTS, Troy	D	30	30	2,700	3	0	6	1	0	0	0	9	24	2	0
6	COSTANZO, Rich	D	14	6	2,100 605	2	1	5	2	0	0	0	6	12	2	1
25	NUNEZ, Tino	F	15	4	499	2	1	5	0	0	0	0	15	5	0	0
15	SANFILIPPO, Frankie	D	28	28	1,920	1	1	3	1	0	0	0	6	19	2	0
28	GREENFIELD, Jonathan	D	28	28	2,460	1	1	3	0	1	1	1	14	21	3	0
21	FERDINAND, Max	м	9	4	263	1	1	3	0	0	0	0	5	7	0	0
3	WEST, Adam	D	7	2	160	1	1	3	0	0	0	0	1	7	0	0
9	SPICER, Darren	М	25	21	1,612	0	3	3	0	0	0	0	13	19	2	0
16	VERSAILLES, Kenold	М	13	8	715	1	0	2	1	0	0	0	2	12	2	0
8	FRANKS, Jamie MOTAGALVAN,	М	24	20	1,558	0	2	2	0	0	0	0	13	8	2	0
5	Alfonso	М	28	28	2,189	0	2	2	0	0	0	0	13	37	4	0
27	BENNETT, Ian	F	11	5	407	0	1	1	0	0	0	0	8	10	0	0
10	AGUILAR, Carlos	D	3	1	105	0	1	1	0	0	0	0	0	9	1	0
2	BELLAMY, Tyler	D	23	20	1,945	0	0	0	0	0	0	0	7	15	5	1
17	SHORT, Nathaniel	M	18	2	452	0	0	0	0	0	0	0	5	15	4	0
20	GORE, T.J	F	13	1	273	0	0	0	0	0	0	0	1	3	1	0
29 24	CLARK, Roy	M GK	0 14	0 13	0 1,184	0 0	0 0	0 0	0 0	0 0	0 0	0 0	0 0	0 0	0 1	0 0
24 1	VALLOW, Scott KITSON, Neal	GK	14	13	1,184	0	0	0	0	0	0	0	0	0	1	0
-	Own Goal	OR			1,000	2	0	Ū	2	0	0	Ū	Ū	Ū	-	Ŭ
HC	LILLEY, Bob					-			-							0
	TOTALS		30	30	2,700	38	28	104	16	1	4	3	226	350	49	2
					_,					_	-	-				
NO	GOALKEEPER	GP	GS	MIN	GA	SVS	GAA	SO	w	L	D	SHTS	PKF	PKSCR		
24	VALLOW, Scott	14	13	1,184	11	33	0.82	3	7	2	4	125	2	2 2		
1	KITSON, Neal	17	17	1,506	13	61	0.79	7	9	6	2	138	2	1		
-	TOTALS	30	30	2,700	24	94	0.80	11*	16	8	6	263	4	3		
				-	nd Scott V								r	5		
	COPD								•	-	-			CILO	TC	
	CORD	<u>GP</u>	<u>w</u>	L	<u>D</u>			ORIN		<u>ST</u>	<u>2ND</u>	<u>TOT</u>		<u>SHO</u>		
	ME	15	9	3	3		I	RHINOS		18	20	38		RHINOS		
RO		15	7	5	3			OPP		9	14	24		OPP – 26	3	
тс	DTALS	29	16	7	6					***				C C		
RH	IINOS WHEN		<u>w</u>	L	<u>D</u>				RHI		01110	NAL STA	11211		<u>OPP</u>	
	ORING FIRST GOAL		<u>vv</u> 14	<u>n</u> 0	3				_	02		CORNER	KICKS		95	
	LOWING FIRST GOAL		14	8	0				1	4		PENALTY			95 4	
	TSHOOTING OPP		5	1	1					3		PKs SC			3	
	OTS TIED		3	1	0					350		FOU			226	
	TSHOT BY OPP		6	7	5					48		CAUTI			36	
	ADING AT HALFTIME		9	0	3					2		EJECT			2	
	D AT HALFTIME		4	4	3							,				
	AILING AT HALFTIME		1	5	0											

USSF D2 Pro League 2010 Regular Season

<u>GM</u>	<u>DAY</u>	<u>DATE</u>	<u>OPPONENT</u>	<u>SCORE</u>	<u>W/L/D</u>	<u>RECORD</u>	GOAL SCORERS	<u>GOALKEEPER</u>	<u>HOME</u>	<u>ROAD</u> ATTN
1	Sat	4/10	Miami FC	1-1	D	0-0-1	Heins (1)	Vallow		
2	Sat	4/17	Portland	0-1	L	0-1-1		Vallow		15,418
3	Sun	4/25	Austin	2-1	W	1-1-1	Hoxie, Hamilton	Vallow		2,819
4	Wed	4/28	Minnesota	3-0	W	2-1-1	Costanzo Nunes (2)	Kitson		637
5	Sat	5/1	Carolina	1-1	Т	2-1-2	Roberts	Vallow	7,142	
6	Sat	5/8	St. Louis	2-1	w	3-1-2	Hamilton, Heins	Vallow	1,447	
7	Wed	5/19	Crystal Palace	0-1	L	3-2-2		Kitson	4,449	
8	Sat	5/22	Vancouver	0-2	L	3-3-3		Kitson		4,996
9	Sat	5/29	Vancouver	2-1	w	4-3-2	Pitchkolan, Hamilton	Kitson	7,744	
10	Fri	6/4	Minnesota	0-0	Т	4-3-3	None	Vallow	5,284	
11	Sat	6/12	Crystal Palace	2-1	w	5-3-3	Kissi (2)	Vallow	6,676	
ос	Tue	6/15	Dayton (PDL)	2-0	W	1-0-0	Nunez, Franks	Vallow	3,127	
12	Sun	6/20	Montreal	1-1	Т	5-3-4	Pitchkolan	Vallow		11,920
ос	Tue	6/22	Pittsburgh (USL2)	3-0	W	2-0-0	Rosenlund (2) Pitchkolan	Kitson	1,788	
13	Sat	6/26	Puerto Rico	3-0	w	6-3-4	Heins, Hamilton, Ferdinand	Vallow	7,012	
OC	Tue	6/29	Columbus (MLS)	1-2	L	6-3-4	Spicer	Vallow		1,769
14	Sat	7/3	Montreal	2-1	w	7-3-4	Roberts, Costanzo	Kitson	6,505	
15	Fri	7/9	Austin	0-0	Т	7-3-5	None	Kitson	4,544	
16	Wed	7/14	Crystal Palace	0-0	Т	7-3-6	None	Kitson		757
17	Sat	7/17	Carolina	0-1	L	7-4-6	None	Kitson	7,339	
18	Thur	7/22	Tampa Bay	1-0	W	8-4-6	Kissi	Vallow		3,882
19	Sat	7/24	Puerto Rico	1-3	L	8-5-6	Kissi	Kitson		1,322
20	Tue	7/27	Carolina	1-0	W	9-5-6	Own Goal	Kitson		2,212
21	Wed	8/4	Portland	1-0	w	10-5-6	Versailles	Kitson	6,978	
22	Wed	8/11	Carolina	2-0	W	11-5-6	Rosenlund, Heins	Kitson		2,305
23	Sat	8/14	Montreal	2-1	w	12-5-6	Sanfilippo, Kissi	Vallow	7,717	
24	Wed	8/18	Crystal Palace	2-0	W	13-5-6	Own Goal, West	Kitson		850
24	Sat	8/21	Miami FC	3-1	W	14-5-6	Hoxie (2), Roberts	Kitson	9,157	
25	Fri	8/27	Montreal	0-2	L	14-6-6	None	Kitson		13,034
27	Sat	9/11	Tampa Bay	3-0	w	15-6-6	Greenfield, Kissi, Rosenlund	Kitson/Vallow	8,197	
28	Fri	9/17	Miami FC	1-2	L	15-7-6	Hamilton	Vallow	6,794	
29	Sat	9/25	Miami FC	0-1	L	15-8-6	None	Kitson		1,127
30	Sat	10/2	St. Louis	2-1	W	16-8-6	Kissi (2)	Kitson		3,447
PO	Thur	10/7	Puerto Rico	0-2	L	0-1-0	None	Kitson		n/a

BOLD = Home Matches

			ov	ERA	LL					H	OME				RC	DAD		
TEAM	GP	GR	<u>w</u>	Ŀ	D	<u>GF</u>	GA	<u>PTS</u>	<u>GP</u>	GR	W	Ŀ	D	<u>GP</u>	GR	w	Ŀ	D
AUSTIN	2	0	1	0	1	2	1	4	1	0	0	0	1	0	1	1	0	0
CAROLINA	4	0	2	1	1	4	2	7	2	0	0	1	1	2	0	2	0	0
CRYSTAL PALACE	4	0	2	1	1	4	2	7	0	2	1	1	0	2	0	1	0	1
MIAMI FC	4	0	1	2	1	5	5	4	2	0	1	1	0	2	0	0	1	1
MINNESOTA	2	0	1	0	1	3	0	4	1	0	0	0	1	0	0	1	0	0
MONTREAL	4	0	2	1	1	5	5	7	2	0	2	0	0	2	0	0	1	1
PORTLAND	2	0	1	1	0	1	1	3	1	0	1	0	0	1	0	0	1	0
PUERTO RICO	2	0	1	1	0	4	3	3	1	0	1	0	0	1	0	0	1	0
ST. LOUIS	2	0	2	0	0	4	2	6	1	0	1	0	0	1	0	1	0	0
TAMPA BAY	2	0	2	0	0	4	0	6	1	0	1	0	0	1	0	1	0	0
VANCOUVER	<u>2</u>	<u>0</u>	<u>1</u>	1	<u>0</u>	<u>2</u>	<u>3</u>	<u>3</u>	<u>1</u>	<u>0</u>	1	<u>0</u>	<u>0</u>	<u>1</u>	<u>0</u>	<u>0</u>	1	<u>0</u>
TOTALS	30	0	16	8	6	38	24	54	15	0	9	3	3	15	0	Z	5	3

NO	NAME	POS	YRS	GP	GS	MIN	G	A	PTS	SHT	FLS	С	Е	GA
10	AGUILAR, Carlos	М	10	3	1	105	0	1	1	0	9	1	0	0 0
7	AGUILERA, Roland	М	04-05	36	24	1,614	6	2	14	35	26	4	0	0 0
15	ALAMO, Ezikeil	М	97-98	33	6	1,094	1	3	5	7	27	3	0	02
9,10	ALLNUTT, Yari	М	98-00,04	94	77	6,537	31	11	73	181	140	18	1	0 1
15	ALLEN, Howard	F	96	1	0	26	0	0	0	1	1	0	0	0 0
17	AMANI –DOVE,	F	02	12	11	779	3	1	7	19	12	0	0	0 0
3	Hamisi ALOISI, Chris		07		16	1,352		0	0	3	21	5	0	
30, 21	AMBERSLEY, Mike	D F	01 06-07, 09	19 55	30	4,379	0 4	2	10	33	32		0	0 0 0 0
	-					-	4 0	0	0	0		3		
1, 18 17	ANDRACKI, Billy ANNAN, Dan	GK M	96-03 00-01	105 23	103 7	9,533 783	1	0	0 2	0 21	0 1	6 0	0 0	0 0 0 0
11	ANTUNEZ, Daniel	M	00-01	23 8	8	640	1	0	2	21	11	1	0	0 0
3	ASHE, Tim	D	96	о 8	0 1	840 144	0	0	2	0	3	1	0	0 0
29	ATIENO, Tai	D F	96 09	0 17	13	144	2	2	6	31	26	4	1	1 1
29 21	BAGLEY, Chris	M	09	6	3	284	1	0	0 2	10	20 3	4 0	0	0 0
13	-	M	00, 05-09	140	116	10,096	15	15	45	10	180	32	3	0 0
13	BALL, John BALLANTYNE, Jamal	F	00, 03-09 02		0	10,096	0	15	45 1	0	3	32 0	0	
13	· •	r D	01-02	4 33	21	2,240	1	0	1 2	9	3 24	1	0	0 0 0 0
	BANKOV, Kalin					-	0	0	2					
2 27	BELLAMY, Tyler	D	10	23	20	1,945 407	0			7 8	15 10	5	1	0 0
	BENNETT, ian	M	10	11	5			1	1		10	0	0	0 0
4,44	BERTZ, Kenney	D	06-09	80	76	6,856	2	2	6	43		14	0	1 0
20	BIELLO, Mauro	M	99	28	26	2,340	8	4	20	35	11	1	0	1 3
7	BLAKE, Alex	F	04	1	0	28	0	0	0	1	1	0	0	0 0
6	BOLANOS, Jonathan	F	05	20	18	1,551	5	4	14	29	36	4	0	0 0
28	BOLTON, Josh	M	06-07	18	7	823	0	0	0	8	16	2	1	0 0
27	BONSEU, Tenywa	D	05-08	78	61	5,265	2	3	7	33	57	12	1	0 0
9	BRITTON, Mike	M	98	6	1	175	2	1	4	5	2	0	0	0 0
22	BURNS, Kevin	M	07	17	14	1,149	0	0	0	9	15	3	0	0 0
16	BUTCHER, Steve	M	00-01	17	3	455	0	0	0	5	5 32	0	0	0 0
17	CARABAJAL, Mauro	F	05	18	18	1,306	3	4	10	43		2	0	0 1
15 12	CARRIERI, Chris	F D	04 08	27 5	24 5	1,981 346	8 0	8 0	24 0	51 1	22 7	3 0	1 0	0 0 0 0
8	CHARLES, Atiba COMMODORE, Fred	D F	08	20		546 643		1	9	26	19		0	0 0 0 0
6	COSTANZO, Rich	r D	10	20 14	5 6	643 605	4 2	1	9 5	20 6	19	2 2	1	
							2 0	0		5				
26,2	CRAFT, Nate	D	06-08	44	37	2,893	2	2	0 6		44	4	0	0 0
16 2	DaSILVA, Edivaldo	M	05-06 98	13 23	11	789	ے 3	2 2	6 8	13	10 14	0 0	0	0 0
2 20,7	DaSILVA, Mauro DALIGCON, Nate	D	98 97-01	23 107	21 60	1,791 5,859	3 16	2 9	8 41	15 59	14 106	8	1	00
20,1 17	DARGOUT, Jefferson	M F	04	5	0	5,659 56	0	9	41 0	2	0	0	0	0 2
4,17	DAUDA, Fuseini	r D	04 96-97, 01	5 62	58	50 5,407	0	3	3	19	140	21	0	0 2
4,17	DEBRAH, Kofi	D F	96-97, 01 96	62 18	30 8	5,401 711	4	2	10	19 14	140	1	0	0 2
11	DELGADO, Noah	F	98 04	23	。 18	1,396	4 1	3	5	14 14	10	2	0	0 0
	DELICÂTE, Matthew			23 75		-	19	3 7	5 45				0	
7,9	-	F	06-08 98-00,		55	5,018				107	94	5		0 0
3	DEMMIN, Craig	D	02-05	147	142	13,156	1	6	8	14	162	9	2	0 0
11	DIALLO, Hamed	F	07-08	30	23	2,022	9	2	20	49	46	3	0	0 1
24	DIETRICH, Kirk	F	98-99	19	0	351	0	0	0	2	7	1	0	0 0
2	DiNUNZIO, Ryan	D	02-03	23	6	780	0	0	0	3	14	4	0	0 0
31	DOMBROWSKI, Neil	F	06	6	2	247	0	0	0	2	5	0	0	0 0
22	DOMM, Mike	F	98	3	1	112	0	0	0	1	2	0	0	0 0
16	EARLS, Danny	M/D	08-09	41	38	3,050	1	4	6	20	24	5	1	0 0
8	EDOZIEN, Connally	F	06	22	7	841	4	0	8	25	23	1	0	0 1
15	ERCOLI, Pat	М	96	1	0	7	0	0	0	0	0	0	0	0 1
15	,													

NO	NAME	POS	YRS	GP	GS	MIN	G	A	PTS	SHT	FLS	С	E	GA
6	FITZPATRICK, Tiger	М	08-09	55	50	3,506	3	7	13	47	52	6	0	0 0
5	FLETCHER, Carl	D	01	9	9	785	0	0	0	4	13	0	0	0 0
8	FRANKS, Jamie	М	10	24	20	1,558	0	2	2	13	8	2	0	0 0
24	FULLER, Ian	F	03-05	38	29	2,357	8	7	23	38	50	7	0	0 0
23	GBEKE, Charles	F	06	21	10	929	2	1	5	35	42	5	0	0 0
22	GERVAIS, Gabriel	D	00-01	15	10	935	2	3	7	20	22	1	0	0 0
30	GIBSON, Neathan	F	01	12	12	783	0	1	1	15	25	1	1	0 0
18	GLENN, Jimmy	F	97-00	85	75	5,968	35	20	90	173	61	4	0	15
20	GORE, T.J.	D	10	13	1	273	0	0	0	1	3	1	0	0 0
28	GREENFIELD, Jonathan	D	10	28	28	2,460	1	1	3	14	21	3	0	0 0
12	GREGOR, Andrew	Μ	08-09	38	27	2,322	4	2	10	42	36	11	0	0 0
7	GUPPY, Steve	Μ	08	21	19	1,502	0	2	2	16	15	3	1	0 0
7	GUTIERREZ, Henry	Μ	96-97	30	29	2,418	4	8	16	66	58	10	0	03
7	HAMILTON, Anthony	F	10	28	17	1,449	5	1	9	27	13	0	0	0 0
25	HANNIGAN, Pat	GK	06	0	0	0	0	0	0	0	0	0	0	0 1
30	HARDEN, TY	D	09	1	1	90	0	0	0	0	0	0	0	0 0
27	HARDY, Tim	D	98-00	63	55	4,809	1	6	8	15	85	14	1	0 0
30, 32	HARRISON, Chase	GK	07	18	18	1,620	0	1	1	0	0	0	0	0 0
12	HAYES, David	М	03	28	23	2,167	3	5	11	30	19	1	0	0 0
22,25, 11	HEINS, Ryan	M/D	08-10	56	34	2,905	6	6	18	47	41	6	0	0 0
28	HETRICK, Dan	Μ	99	1	0	22	0	0	0	0	2	2	0	0 0
9	HOLMES, Jamie	F	07	4	1	105	1	0	2	6	2	0	0	0 0
18	HOPFINGER, Carl	F	96	4	1	60	0	0	0	0	0	0	0	0 0
3	HOUSER, Nate	D	97	21	16	1,400	0	2	2	7	32	5	0	34
9	HOWES, Greg	М	05-06	44	27	2,685	9	1	19	71	53	5	0	0 0
23	HOXIE, Andrew	F	10	17	8	778	3	5	11	19	9	1	0	0 0
1	HUDOCK, Dusty	GK	05	3	3	270	0	0	0	0	0	0	0	0 0
14	INNEH, Ernest	F	00	1	0	33	0	1	1	1	0	0	0	0 0
1	JOHNSON, Soren	GK	03-04	10	10	960	0	0	0	0	0	1	0	0 0
18	KACZANOWSKI, Nate	D	03	3	1	104	0	0	0	0	0	0	0	0 0
7	KARIC, Zoran	М	96	6	5	303	0	1	1	22	6	0	1	12
9	KELLY, Danny	Μ	96	20	20	1,725	2	3	7	22	19	3	0	23
16	KENNEL, Chris	D	96-97	29	15	1,739	1	1	3	9	23	0	0	0 0
8	KINDEL, Steve	D	09	11	11	965	0	2	2	1	9	0	0	0 0
18	KISSI, Isaac	F	10	24	12	1,203	8	2	18	22	18	0	0	0 0
1	KITSON, Neal	GK	10	17	17	1,506	0	0	0	0	0	1	0	0 0
22	KENTON, Darren	D	09	14	9	634	1	0	2	9	11	2	0	0 0
12	KIRMSE, Mike	D	97-01	102	47	5,171	6	12	24	69	76	12	0	24
13	KIROV, Nasho	Μ	01	3	2	125	0	0	0	2	5	0	1	0 0
27	KOETTERS, Kevin	D	97	22	20	1,782	0	1	1	18	18	0	0	03
18	KOROL, Aleksey	F	02	2	0	42	0	0	0	0	0	0	0	0 0
29	KRAMER, Danny	М	06-07	27	11	1,088	0	1	1	9	12	0	0	0 0
4	KREAMALMEYER, Luke	М	08	30	28	2,390	4	9	17	27	19	1	0	0 0
5	LAVRINENKO, Yuri	Μ	02-03	38	21	2,083	3	2	8	9	56	5	0	0 0
2	LEWIS, Ricky	D	06	11	7	580	1	0	2	4	16	4	0	0 0
18	LINES, Aaran	Μ	06-07	49	34	3,799	1	6	8	25	56	7	0	0 0
23	LOERA, Alfonso	D	07-8	19	16	1,331	1	0	2	5	19	2	0	0 0
22,7	LOREI, Andrew	Μ	08-09	13	8	560	0	0	0	3	7	1	0	0 0
10	LOWE, Onandi	F	00	19	11	1,082	5	3	13	61	46	2	1	0 0
23	McFARLANE, Errol	F	09	12	8	754	2	0	4	19	7	0	0	0 0
35	MARCINA, Alen	F	08	4	2	139	0	0	0	2	1	0	0	0 0

NO	NAME	POS	YRS	GP	GS	MIN	G	A	PTS	SHT	FLS	С	E	G	A
21	MARINARO, Hector	М	96	23	19	1,758	4	7	15	51	14	4	1	3	5
26	MAROJEVIC, Novica	М	97	2	1	57	0	0	0	0	0	0	0	0	0
16	MARPLES, Nigel	D	08	1	0	45	0	0	0	0	0	0	0	0	0
35	MARTINEZ, Rey Angel	м	05-08	48	13	2,082	8	7	23	44	48	5	0	0	0
10,13	McKAY, Yogi	м	96-98	70	62	5,115	2	8	12	36	100	5	2	3	7
1	MELIA, Tim	GK	08-09	14	13	1,215	0	0	0	0	0	0	0	0	0
6	MENDES, Carlos	D	03-04	37	27	2,497	1	0	2	5	42	6	0	0	0
10	MENYONGAR, Johnny	М	06-09	105	96	8,428	28	13	69	152	137	12	1	4	3
21	MERCIK, Joe	D	97-99	8	3	415	0	0	0	1	2	0	0	0	0
19	MILLER, Doug	F	96-99, 03-05	146	113	10,321	75	16	166	328	123	11	3	4	1 0
25	MILLER, Scott	Μ	97	1	0	6	0	0	0	0	0	0	0	0	0
21	MILWARD, Evan	Μ	08	11	2	211	0	0	0	3	6	0	0	0	0
4	MINOTT, Leon	D	96-97	40	35	3,075	0	0	0	5	48	5	0	0	0
9,11 22,40	MITCHELL, Jamel	F	01, 03, 05	52	6	1,419	8	3	19	48	13	1	0		0
10	MLADENOV, Stoian	Μ	01-03, 05	92	77	7,192	15	22	52	147	126	9	1		1
9	MONTEIRO, Darci	Μ	97	11	5	604	2	2	6	16	21	6	1	0	0
5	MOTAGALVAN, Alfonso	М	10	28	28	2,189	0	2	2	13	37	4	0		0
15	MULCAHY, Pat	D	99	3	0	29	0	0	0	0	0	0	0		0
15	NASH, Martin	Μ	00-02	65	53	4,644	9	12	30	101	45	3	0		0
20	NETO, Adauto	Μ	04	16	4	618	0	0	0	3	16	1	0		0
8	NOVAK, Kevin	D	07	22	19	1,586	0	1	1	7	23	2	0		0
25	NUNES, Amaury	Μ	09	2	0	44	0	0	0	3	0	0	0		0
25	NUNEZ, Tino	F	10	15	4	499	2	1	5	15	5	0	0		0
17	NURSE, Chris	Μ	09	21	20	1,493	2	1	5	12	58	8	0	0	0
25	ONSTAD, Pat	GK	98-99, 01-02	70	70	6,358	0	0	0	0	1	5	1		0
9	PACO, Viktor	F	03	11	6	490	2	1	5	14	3	0	0		0
20,17	PALGUTA, Scott	D	05-08	104	97	8,610	4	8	16	40	120	8	0		0
5	PARRA, Carlos	M	01	1	1	75	0	0	0	1	0	0	0		0
12	PERRY, Jason	D	05-07	39	29	2,540	0	0	0	2	33	6	0		0
16	PILARSKI, Ian	M	04-05	10	1	212	0	0	0	1	4	0	0		0
4	PITCHKOLAN, Aaron	M	10	25	23	2,156	2	2	6	15	37	7	1		0
2	RESTREPO, Andrew	D	99-00	35	25	2,340	0	0	0	4	24	2	1		0
5	REYES, J.P.	D	08	3	1	63	0	0	0	0	0	0	0		0
6,2 2	RIVAS, Rene RIZI. Marco	D D	96-97, 05 96	49 10	48 7	4,271 540	7 0	6 0	20 0	46	100 7	12	0 1		4 0
15	,	M	96 08-09	31	26		•	-	11	4 14	36	1	0	-	0
15	ROBERTO, Ze ROBERTS, Troy	D	10	30	20 30	2,245 2,700	4 3	3 0	6	14 9	36 24	5 2	0		0
20	ROCHA, Maurizio	M	03	5	0	2,100 90	0	0	0	9 0	3	1	0		0
12	ROMANELLO, Gustavo	F	96	4	3	215	0	0	0	4	0	0	0		1
12	ROSENLUND, Tyler	M	30 10	4 28	23	1,997	2	5	9	4 19	25	5	0		0
9	ROUGIER, Anthony	F	05	6	6	489	0	0	0	7	20	1	0		0
8	SALLES, Mauricio	F	08-09	33	25	2,173	5	2	12	59	36	5	0		1
5	SANCHO, Brent	D	09	23	21	1,690	1	0	2	2	27	3	1		0
15	SANFILIPPO, Frankie	D	05-06, 10	81	80	6,917	2	6	10	20	78	5	0		0
10	SANTOS, Nuno	GK	00-00, 10	2	2	180	0	0	0	0	0	0	0		0
2	SARKODIE, Kwame	M/D	09	24	6	721	1	2	4	12	12	2	0		0
16	SCHEUFELE, P.J.	M	07	7	3	269	1	0	2	4	3	0	0		0
4,3	SCHWEITZER, Scott	D	98-03, 05	172	170	15,221	2	12	16	46	186	36	2		2
20	SEBRANGO, Eduardo	F	00 00, 00	24	13	1,507	6	2	10	30	21	1	0		0
9,11	SEDGEWICK, Bill	D	99-05	160	142	12,865	6	11	24	121	235	28	2		0
3	SEMBALUK, Leigh	D	08	4	0	86	0	0	0	0	0	0	0		0
Ũ	, boigh	-		•	5		5	5	5	Ŭ	5	2	Ŭ	2	-

NO	NAME	POS	YRS	GP	GS	MIN	G	A	PTS	SHT	FLS	С	Е	GA
0	SEMEDO, Carlos	D	04	17	7	944	0	1	1	5	18	0	0	0 0
17,20	SEVERS, Chad	F	06-08	25	9	866	3	1	7	15	9	1	0	0 0
6	SHIRLEY-BLACK,	М	07	20	17	1,363	0	1	1	9	30	5	0	0 0
	Stephen													
27,17	SHORT, Nano	M/D	09-10	39	17	1,759	2	0	4	15	34	7	1	0 0
9	SIMMONDS, Greg	F	02	26	19	1,594 52	6	6 0	18 0	60 0	61	4	0 0	0 0
9	SMITH, John	M	99	1	0		0				0	0		0 0
9	SMITH, Rob	M	99 08	3	3 15	234	0	0	0	5	4	0	0	0 0
18	SMITH, Ross SMOTRICH, Yurij	D		15	15 32	1,192	2	0	4	8	20	4	0	0 0
5,14 9	· ·	D	96-97 10	34	32 21	2,910 1,612	0 0	1 3	1 3	1 13	44 19	2 0	1 0	1 4 0 0
	SPICER, Darren	M F		25		-			3 12	31	31	2		
25,22 22	STEBBINS, Dan	г М	00,02 05-06	31 19	18 11	1,610 1,096	5 1	2 2	12 4	31 14	25	2 2	0 0	0 0 0 0
22	STEELE, Jonny		96-05		190	-			4 100	381	25 284	16	2	
23 7	STEENKAMP, Lenin	M	96-05 97	219 5		17,328	35	30	0		284 7	2		
1 19	STODDARD, Justin	D	97 02		1	197	0	0		1			0	0 0
	STOJANOV, Dimitri	F	02 96-97	1	0	4	0	0	0	0	0	0	0	0 0
22	STUART, Darrell	F		4	1	81	0	0	0	0	2	1	0	0 0
7	SUAREZ, Temoc	M	02-03	53	31	2,855	5	7	17	33	51	4	3	0 0
20	TANNER, Jimmy	F	01-02	36	8	1,350	3	1	7	20	35	3	0	0 0
8	TANNER, Tommy	M	96-02	141	119	9,259	11	21	43	97	118	28	1	27
5	TAYLOR, Kevin	D	05-06	4	1	136	0	0	0	1	2	0	0	0 0
26	TILLEY, Darren	F	98-00	51	47	4,082	26	12	64	118	55	7	1	1 2
20	TOMETSKO, Ken	M	96	1	1	90	0	0	0	0	1	0	0	0 0
29,33	TRANCHILLA, Mike	F F	05	2	0	15 623	0	0	0	0 27	0	0	0 0	0 0
14	TROTMAN, Mickey		01	11	8		0 2	1 0	1		22 17	2		0 0
10	TROUT, Ryan	M	04	27	16	1,453			4	14 16	26	1	0	0 0
16, 8	TSAKIRIS, Shaun	M	03-05	36	24	1,767 39	1	4	6			11	2	0 0
30 20	TURPIN, Mychal	F F	05 09	2 12	0 6	39 481	0	0	0 9	0 18	1 12	0 1	0 0	0 0 0 0
20 15	UKAH, Warren VALENCIA, Gabriel	F	09	5	3	401 247	4 1	1	9 3	18 5	6	1	0	0 0 0 0
	-		00-02,			241		1						
24	VALLOW, Scott	GK	05-10	168	166	15,053	0	0	0	0	6	13	0	0 0
3	VELTEN, Tim	D	09	4	2	208	0	0	0	0	0	0	0	0 0
16	VERSAILLES, Kenold	Μ	10	13	8	715	1	0	2	2	12	2	0	0 0
11	VIGNJEVIC, Nikola	М	97	21	11	1,194	3	3	9	35	12	1	0	1 3
14, 5	VILLAGRA, Gustavo	М	96-97	37	35	3,067	0	3	3	33	91	9	0	02
13	VUCKOVIC, Bo	F	97	4	2	199	0	0	0	8	4	1	0	0 1
5,6	WALTON, Mali	D	97-02	108	86	7,987	0	3	3	15	76	5	0	03
3	WEST, Adam	D	10	7	2	160	1	1	3	1	7	0	0	0 0
15	WILEMAN, Ryan	Μ	07	5	0	73	0	0	0	3	4	0	0	0 0
25	WILSON, John	D	04-05	24	21	1,719	0	0	0	6	22	1	0	0 0
21	WILSON, Kirk	F	01-05	116	104	9,098	22	18	62	188	256	21	0	0 0
12	WOOLFOLK, Corey	F	04	26	11	1,385	9	1	19	31	21	1	0	0 0
18	WOLYNIEC, John	F	01	15	6	622	1	1	3	12	13	0	0	0 0
17	WRIGHT, David	D	04	27	26	2,389	2	0	4	11	30	5	0	0 0
14	WURDAK, Tom	М	96	4	3	273	0	0	0	3	2	0	0	0 0
12	YOUNG, Paul	F	96,99	14	6	691	7	0	14	28	11	0	0	0 0
22	ZAGAR, Theo	GK	04	20	20	1,870	0	0	0	0	0	1	0	0 0
						4,004								

												SHOOT	OUT	
NO.	NAME	GP/GS	YRS	svs	GA	MIN	GAA	so	w	L	т	SVS/ G	w	L
1	ANDRACKI, Billy	105/103	96-03	446	137	9,533	0.98	29	55	35	8	23/27	3	9
29	FREEMAN, Josh	2/1	98	1	2	106	1.70	0	1	0	0	0/0	0	0
30	HARRISON, Chase	18/18	07	83	23	1,620	1.28	2	7	5	6	0/0	0	0
1	HUDOCK, Dusty	3/3	05	9	4	270	1.33	1	2	0	1	0/0	0	0
25	JOHNSON, Soren	10/10	03-04	56	17	960	1.34	3	4	3	3	0/0	0	0
1	KITSON, Neal	17/17	10	61	13	1,506	0.79	7	9	6	2	0/0	0	0
1	MELIA, Tim	14/13	08-09	62	13	1,215	0.96	6	4	2	7	0/0	0	0
25	ONSTAD, Pat	70/70	98-99, 01-02	212	44	6,358	0.69	36	52	14	3	6/5	3	1
0	THOMPSON, Rett	3/0	96-99	5	5	78	7.03	0	0	0	0	0/0	0	0
42	RUEDA, Kevin	1/1	00	3	3	90	3.00	0	0	1	0	0/0	0	0
1	SANTOS, Nuno	2/2	07	8	7	180	3.50	0	0	2	0	0/0	0	0
24	VALLOW, Scott	168/166	00-02, 05-10	591	155	15,053	0.91	60	83	47	35	0/0	0	0
22	ZAGAR, Theo	20/20	04	68	17	1,820	0.84	9	12	7	1	0/0	0	0

RECORD	GP	w	L	Т	sow	SOL	SCORING	1 st	2 nd	ОТ	тот
Rhinos	420	233	123	64	6	9	Rhinos	287	354	15	656
Opponents	420	123	233	64	9	6	Opponents	171	262	3	437

RHINOS WHEN:	W-L-T		ADDITIONAL STATISTICS	
Scoring First Goal	204-21-19	RHINOS		OPPONENT
				1,654
Allowing First Goal	28-102-15	2,056	CORNER KICKS	
Outshooting Opponent	147-53-30	1,190	OFFSIDES	880
Shots are Tied	19-5-5	38	PENALTY KICKS	45
Outshot by Opponent	65-66-29	20	PENALTY KICKS SCORED	34
Leading at Halftime	141-11-10	5,875	FOULS	5,223
Tied at Halftime	78-54-44	672	CAUTIONS	672
Trailing at Halftime	11-60-10	50	EJECTIONS	65

		RHINOS V	S. THE A-LEA	AGUE/USL-1			SHC	OTOUT			
TEAM	GP	HOME	ROAD	TOTAL	GF	GA	HOME	ROAD	TOTAL	GF	GA
AC St. Louis	2	1-0-0	1-0-0	2-0-0	4	2	0-0	0-0	0-0	0	0
Atlanta Ruckus	5	3-0-0	2-0-0	5-0-0	20	4	0-0	1-0	1-0	3	2
Atlanta Silverbacks	17	7-3-1	5-2-0	11-5-1	31	20	0-0	0-0	0-0	0	0
Austin Aztex	5	2-0-1	2-0-0	4-0-1	9	2	0-0	0-0	0-0	0	0
Bay Area Seals	1	0-0-0	1-0-0	1-0-0	4	0	0-0	0-0	0-0	0	0
Boston Bulldogs	6	2-1-0	2-1-0	4-2-0	9	5	0-0	0-0	0-0	0	0
California Jaguars	2	1-0-0	1-0-0	2-0-0	8	0	0-0	0-0	0-0	0	0
California Victory	2	0-0-1	1-0-0	1-0-1	4	2	0-0	0-0	0-0	0	0
Carolina Dynamo	2	1-0-0	1-0-0	2-0-0	4	2	0-0	0-0	0-0	0	0
Carolina RailHawks	13	2-2-3	2-1-3	4-3-6	15	12	0-0	0-0	0-0	0	0
Charleston Battery	24	6-2-4	5-5-2	11-7-6	32	31	0-0	0-0	0-0	0	0
Charlotte Eagles	4	1-1-0	0-2-0	1-3-0	3	6	0-0	0-0	0-0	0	0
Cincinnati Riverhawks	1	0-0-0	1-0-0	1-0-0	3	1	0-0	0-0	0-0	0	0
Cleveland City Stars	3	1-0-0	1-1-0	2-1-0	7	4	0-0	0-0	0-0	0	0
Colorado Foxes	4	1-1-0	0-2-0	1-3-0	2	12	1-0	0-0	1-0	2	1
Connecticut Wolves	13	5-1-1	6-0-0	11-1-1	29	10	0-0	1-0	1-0	3	2
Crystal Palace Baltimore	4	1-0-0	1-0-1	2-0-1	4	2	0-0	0-0	0-0	Ő	0
Hamp. Rds./Vir. Be.	14	4-0-1	2-5-2	6-5-3	18	22	0-0	0-0	0-0	õ	Ő
Mariners	14	401	202	000	10		00	00	00	Ū	Ū
Hershey Wildcats	9	4-0-0	3-2-0	7-2-0	12	8	0-0	0-0	0-0	0	0
Indiana Blast	1	0-0-0	0-0-1	0-0-1	2	2	0-0	0-0	0-0	ŏ	Ő
Jacksonville Cyclones	4	2-0-0	2-0-0	4-0-0	10	6	0-0	0-0	0-0	õ	Ő
Lehigh Valley Steam	2	1-0-0	0-1-0	1-1-0	10	1	0-0	0-0	0-0	Ő	0
Long Island Rough Riders	16	9-1-0	3-3-0	12-4-0	40	15	0-0	0-0	0-2	4	6
Maryland Mania	10	0-0-0	1-0-0	12-4-0	40 4	10	0-0	0-2	0-0	ů.	0
Miami FC	15	3-1-3	5-2-1	8-3-4	21	12	0-0	0-0	0-0	0	0
Milwaukee Rampage	5	1-2-0	1-1-0	2-3-0	11	6	0-0	0-0	0-0	2	4
Minnesota Thunder	18	6-1-2	6-2-1	12-3-3	26	13	0-0	0-0 1-0	1-0	4	4 2
	51	13-8-5	3-19-3	16-27-8	20 44	60	0-0	0-0	0-1	4 1	2
Montreal Impact New York Fever	51	2-1-0	2-0-0	4-1-0	44 11	5	0-1	0-0 1-0	0-1 1-1	4	4 4
	5 2	2-1-0 0-0-1	2-0-0 1-0-0	4-1-0 1-0-1	3	5 0	0-1	0-0	0-0	4 0	4 0
NSC Minnesota Stars		8-0-1	1-0-0 5-3-1	13-3-2	3 32	18	0-0	0-0	0-0	0	
Pittsburgh Riverhounds	18										0
Portland Timbers	16	6-1-1	4-3-1	10-4-3	25	16	0-0	0-0	0-0	0 0	0
Puerto Rico Islanders	20	4-1-4	3-6-2	7-7-6	23	24	0-0	0-0	0-0	-	0
Raleigh Capital Express	1	1-0-0	0-0-0	1-0-0	1	0	0-0	0-0	0-0	0	0
Raleigh Flyers	3	0-1-0	1-1-0	1-2-0	4	4	0-1	0-0	0-1	1	2
Richmond Kickers	15	4-1-2	4-3-1	8-4-3	19	15	0-0	0-0	0-0	0	0
Seattle Sounders	16	5-3-1	3-4-2	8-7-3	22	18	0-1	0-0	0-1	3	4
Staten Island Vipers	5	4-0-0	1-0-0	5-0-0	11	2	0-0	1-0	1-0	4	2
Syracuse Salty Dogs	8	1-1-2	1-2-1	2-3-3	11	11	0-0	0-0	0-0	0	0
Tampa Bay Rowdies	2	1-0-0	1-0-0	2-0-0	4	0	0-0	0-0	0-0	0	0
Toronto Lynx	38	16-2-1	8-7-4	24-9-5	69	36	0-0	0-1	0-1	0	1
U.S. Pro 40 Select	1	0-1-0	0-0-0	0-1-0	1	2	0-0	0-0	0-0	0	0
Vancouver	19	7-2-1	2-6-2	8-8-3	24	23	0-0	0-0	0-0	0	0
86ers/Whitecaps	_					_					
Worcester Wildfire	5	3-0-0	1-1-0	4-1-0	19	3	0-0	0-1	0-1	1	0
TOTALS	420	138-37-35	95-86-27	233-123-64	656	437	1-5	5-4	6-9	32	32

Coaching History

	Regular Season							Play	7off s	5				U .	s. Or	oen C	up		
Year	Coach	W	L	Т	Pct.	ОТ	SO	w	L	т	Pct	PK's	SO	w	г	т	Pct	ОТ	PK's
1996	Pat Ercoli	14	13	-	.519	-	3-3	2	1	0	.667	-	0-0	2	1	0	.667	1-0	0-0
1997	Pat Ercoli	14	14	-	.500	-	5-5	0	2	0	1.000	-	0-2	1	1	0	.500	0-0	0-0
1998	Pat Ercoli	24	4	-	.857	-	1-1	6	0	0	1.000	-	1-0	1	1	0	.500	0-1	0-0
1999	Pat Ercoli	22	6	-	.786	-	2-1	6	3	0	.667	-	0-0	5	0	0	1.000	2-0	0-0
2000	Pat Ercoli	17	9	2	.625	-	-	5	0	1	.917	-	-	1	1	0	.500	0-0	0-0
2001	Pat Ercoli	16	6	4	.642	4-1-3	-	4	1	0	.800	-	-	0	1	0	.000	0-0	0-0
2002	Pat Ercoli	17	8	3	.661	5-2-2	-	1	0	3	.625	0-1	-	1	1	0	.500	1-1	0-0
2003	Pat Ercoli	15	7	6	.643	2-1-4	-	1	1	2	.500	-	-	1	1	0	.500	0-0	0-0
2004	Pat Ercoli	15	10	3	.589	0-1-1	-	0	2	0	.000	-	-	1	1	1	.500	0-0	1-0
2005	Laurie Calloway	15	7	6	.642	-	-	0	1	1	.250	-	-	2	0	1	.833	0-0	0-1
2006	Laurie Calloway	13	4	11	.661	-	-	1	1	1	.500	-	-	1	0	1	.750	0-0	0-1
2007	Laurie Calloway	12	10	6	.536	-	-	0	1	1	.250	-	-	2	1	0	.667	1-0	0-0
2008	Darren Tilley	11	10	9	.554	-	-	2	2	0	.500	-	-	2	1	0	.667	1-0	0-0
2009	Darren Tilley	11	9	10	.533	-	-	1	1	0	.500	-	-	2	1	2	.600	1-0	2-0
2010	Bob Lilley	16	8	6	.733	-	-	1	1	0	.500	-	-	2	1	0	.666	0-0	0-0

Attendance History

		Home			Road	1	l	
Year	Games	Total	Average	Games	Total	Average	Home Rank	Largest Home Crowd
1996	14	134,269	9,591	13	43,994	3,384	1 st	14,717 vs. Mont real – July 12
1997	14	143,481	10,677	14	35,562	2,540	1 st	13,510 vs. L.I. –August 29
1998	16	183,980	11,499	12	25,977	2,165	1 st	13,313 vs. L.I. – August 1
1999	14	161,714	11,551	14	36,526	2,609	1 st	13,439 vs. Atlanta – July 30
2000	15	174,426	11,628	13	35,225	2,709	1 st	13,597 vs. Montreal – August 4
2001	14	154,068	11,005	12	36,237	3,220	1 st	12,716 vs. Toronto – August 24
2002	14	140,103	10,007	14	27,242	1,946	1 st	11,066 vs. Toronto – July 13
2003	14	151,724	10,837	14	41,113	3,163	1 st	12,622 vs. Richmond – August 23
2004	14	142,527	10,181	14	51,557	3,682	1 st	11,168 vs. Montreal – July 9
2005	14	133,973	9,570	14	52,219	3,730	2 nd	11,113 vs. Richmond – July 30
2006	14	140,892	10,064	14	61,249	4,374	2 nd	13,768 vs. Virginia Beach – June 3
2007	14	130,700	9,336	14	60,859	4,347	2 nd	12,448 vs. Montreal – September 8
2008	15	109,702	7,313	15	69,504	4,633	3 rd	8,948 vs. Montreal – July 25
2009	15	96,427	6,428	15	63,971	4,264	3 rd	10,137 vs. Montreal – May 30
2010	15	96,960	6,464	15	57,735	3,849	3 rd	9,157 vs. Miami FC – August 21

							MINUTES	
RANK	GAMES PLAYED		RANK	GAMES STARTED		RANK	PLAYED	
1	Lenin Steenkamp	219	1	Lenin Steenkamp	190	1	Lenin Steenkamp	17,328
2 3	Scott Schweitzer	172	2 3	Scott Schweitzer	170	2 3	Scott Schweitzer	15,121
3 4	Scott Vallow	168 160	34	Scott Vallow	166 142	3 4	Scott Vallow Craig Demmin	15,053 13,156
4 5	Bill Sedgewick Craig Demmin	147	÷	Bill Sedgewick Craig Demmin	142	÷	Bill Sedgewick	12,865
6	Doug Miller	141	6	Tommy Tanner	119	6	Doug Miller	10,321
7	Tommy Tanner	140	0 7	John Ball	115	0 7	John Ball	10,096
8	John Ball	140	8	Doug Miller	113	8	Billy Andracki	9,533
9	Kirk Wilson	116	9	Kirk Wilson	104	9	Tommy Tanner	9,259
10	Mali Walton	108	10	Billy Andracki	103	10	Kirk Wilson	9,098
RANK	POINTS		RANK	GOALS		RANK	ASSISTS	
1	Doug Miller	166	1	Doug Miller	75	1	Lenin Steenkamp	30
2	Lenin Steenkamp	100	2t	Jimmy Glenn	35	2	Stoian Mladenov	22
3	Jimmy Glenn	90		Lenin Steenkamp	35	3	Tommy Tanner	21
4	Yari Allnutt	73	4	Yari Allnutt	31	4	Jimmy Glenn	20
5	John Menyongar	69	5	John Menyongar	28	5	Kirk Wilson	18
6	Darren Tilley	64	6	Darren Tilley	26	6	Doug Miller	16
7	Kirk Wilson	62	7	Kirk Wilson	22	7	John Ball	15
8	Stoian Mladenov	52	8	Matthew Delicate	19	8	John Menyongar	13
9t	Matthew Delicate	45	9	Nate Daligcon	16	9t	Mike Kirmse	12
	JohnBall	45	10	Stoian Mladenov	15		Martin Nash	12
				John Ball	15		Scott Schweitzer	12 12
							Darren Tilley GOALKEEPER	12
RANK	SHOTS		RANK	FOULS		RANK	WINS	
1	Lenin Steenkamp	381	1	Lenin Steenkamp	284	1	Scott Vallow	83
2	Doug Miller	328	2	Kirk Wilson	256	2	Billy Andracki	55
3	Kirk Wilson	188	3	Bill Sedgewick	235	3	Pat Onstad	52
4	Yari Allnutt	181	4	Tommy Tanner	188	4	Theo Zagar	12
5	Jimmy Glenn	173	5	Scott Schweitzer	186	5	Neal Kitson	9
6	Johnny Menyongar	152	6	John Ball	180	6	Chase Harrison	7
7 8	Stoian Mladenov	147	7 8	Craig Demmin Yari Allnutt	167	7t	Soren Johnson	4
8	Bill Sedgewick	121 118	8	Fuseini Dauda	140 140	9	Tim Melia Dusty Hudock	4 2
10	Darren Tilley John Ball	109	10	Johnny Menyongar	140	10	Josh Freeman	1
	GOALS AGAINST	105		GOALKEEPER	101		GOALKEEPER	1
RANK	AVERAGE*		RANK	TIES		RANK	SAVES	
1	Pat Onstad	0.63	1	Scott Vallow	31		1 Scott Vallow	591
2	Neal Kitson	0.79	2	Billy Andracki	8		2 Billy Andracki	420
2	Theo Zagar	0.84	3	Tim Melia	7		3 Pat Onstad	212
3	Scott Vallow	0.92	4	Chase Harrison	6		4 Theo Zagar	68
4	Billy Andracki	0.98	5t	Pat Onstad	3		5 Neal Kitson	61
0	Tim Melia	0.98	-	Soren Johnson	3		6 Tim Melia	59
6	Chase Harrison	1.28	7	Neal Kitson	2		7 Soren Johnson 8 Dusty Hudock	56
			8t	Theo Zagar Dusty Hudock	1 1	9t	· · · · · · · · · · · · · · · · · · ·	9 8
				Dusty Huddek	1	51	Nuno Santos	8
RANK	GOALKEEPER							
	SHUTOUTS Scott Vallow	57						
1 2	Pat Onstad	51 36						
3	Billy Andracki	29						
3 4	Theo Zagar	29 9						
5	Neal Kitson	7						
6	Tim Melia	6						
0 7	Soren Johnson	3						
8	Chase Harrison	2						
9t	Dusty Hudock	1						
	Other	1						

Dusty Hudock Other

1

*- Totals based on a minimum of 1,000 minutes played **- Pat Onstad and Scott Vallow shared a shutout July 26, 2002

RANK	GAMES	YEAR		RANK	GAMES STARTED	YEAR	
NAME	PLAYED	ILAK		ANIX	GAMES STARTED	ILAK	
lt	Johnny Menyongar	2008	30	1	Troy Roberts	2010	30
	Luke Kreamalmeyer	2008	30	2t	Scott Vallow	2008	29
	Troy Roberts	2010	30		Kenney Bertz	2009	29
4t	Scott Vallow	2008	29	3t	Luke Kreamalmeyer	2008	28
	Kenney Bertz	2009	29		Scott Vallow	2006	28
					Billy Andracki	1997	28
					Jimmy Glenn	1997	28
					Lenin Steenkamp	2002	28
RANK	MINUTES	YEAR		RANK	POINTS	YEAR	
1	PLAYED	2010	2,700	1	Doug Millor	1007	E 1
1 2t	Troy Roberts Scott Vallow	2010 2008	2,100 2,610	1	Doug Miller Darren Tilley	1997 1998	51 49
21	Kenney Bertz	2008	2,610	2 3t	Doug Miller	1998	49 38
4	Billy Andracki	1997	2,559	51	Doug Miller	2003	38
- 5	Bill Sedgewick	2003	2,557	5	Jimmy Glenn	1997	34
6	Lenin Steenkamp	2002	2,521	6	Yari Allnutt	1998	33
7	Scott Vallow	2002	2,520	7	Jimmy Glenn	1998	27
8	Jonathan Greenfield	2010	2,460	8	Chris Carrieri	2004	24
9	Scott Schweitzer	2002	2,452	9	Johnny Menyongar	2009	23
10	Lenin Steenkamp	2001	2,422	· ·	Kirk Wilson	2005	23
	r		_,		Yari Allnutt	2000	23
RANK	GOALS	YEAR		RANK	ASSISTS	YEAR	
1	Doug Miller	1997	23	lt	Luke Kreamalmeyer	2008	9
2	Darren Tilley	1998	21	0.	Martin Nash	2000	9
3	Doug Miller	1996	18	3t	Chris Carrieri	2004	8
4 5	Doug Miller	2003	17 14		Jimmy Glenn Stoian Mladenov	1997	8 8
6	Yari Allnutt Jimmy Glenn	1998 1997	14	6t	Hector Marinaro	2001 1996	о 7
0 7	Johnny Menyongar	2009	13	01	Jimmy Glenn	1998	7
8t	Jimmy Glenn	1998	10		Lenin Steenkamp	1998	7
01	Yari Allnutt	2000	10		Darren Tilley	1998	7
10t	Hamed Diallo	2007	9	10t	Tommy Tanner	1996	6
101	Kirk Wilson	2005	9	100	Yoqi McKay	1998	6
	Corey Woolfolk	2004	9		Stoian Mladenov	2002	6
	Lenin Steenkamp	2001	9		Greg Simmonds	2002	6
	r				Stoian Mladenov	2003	6
					John Ball	2009	6
					Tiger Fitzpatrick	2009	6
RANK	SHOTS	YEAR		RANK	FOULS	YEAR	
lt	Doug Miller	1997	78	1	Kirk Wilson	2003	70
	Doug Miller	2003	78	2	Kirk Wilson	2004	67
3	Doug Miller	1996	71	3	Greg Simmonds	2002	61
4t	Lenin Steenkamp	1998	61	4	Johnny Menyongar	2007	58
	Darren Tilley	1998	61		Chris Nurse	2009	58
	Onandi Lowe	2000	61	5	Rene Rivas	1996	56
	Lenin Steenkamp	2001	61	6	Fuseini Dauda	1997	54
8t	Lenin Steenakmp	2002	60	7	Gustavo Villagra	1997	54
	Stoian Mladenov	2002	60	8	Fuseini Dauda	1996	49
10t	Jimmy Glenn	1997	58	9	Stoian Mladenov	2002	46
	Yari Allnutt	1998	58		Lenin Steenkamp	2002	46
					Onandi Lowe	2000	46
					Kirk Wilson	2005	46

DENT	(IIIOOTOUT	VDED		D 7 3117		VERD	
RANK	SHOOTOUT GOALS	YEAR		RANK	GOALKEEPER WINS	YEAR	
lt	Hector Marinaro	1996	3	1	Pat Onstad	1998	22
	Nate Houser	1997	3	2	Pat Onstad	1999	16
	Doug Miller	1998	3	3	Billy Andracki	1997	14
					Scott Vallow	2006	13
4t	Danny Kelly	1996	2	4	Scott Vallow	2005	13
	Yogi McKay	1996	2	5t	Pat Onstad	2002	13
	Lenin Steenkamp	1996	2		Scott Vallow	2000	12
	Mike Kirmse	1999	2	7	Theo Zagar	2004	12
	Scott Schweitzer	1999	2		Billy Andracki	1996	11*
9	Nine tied with		1		Scott Vallow	2008	11
RANK	GOALKEEPER	YEAR		RANK	GOALKEEPER	YEAR	
	SHUTOUTS				SAVES		
1	Pat Onstad	1998	16	1	Billy Andracki	1997	151
2	Scott Vallow	2006	14	2	Billy Andracki	1996	120
3t	Pat Onstad	1999	10	3	Scott Vallow	2008	94
	Pat Onstad	2002	10	4	Scott Vallow	2005	90
	Scott Palguta	2008	10	5	Chase Harrison	2007	83
6t	Scott Vallow	2005	9	6	Pat Onstad	2002	78
	Theo Zagar	2004	9	7	Pat Onstad	1998	68
8	Scott Vallow	2000	8		Theo Zagar	2004	68
9t	Billy Andracki	1996	7	9	Scott Vallow	2009	67
	Neal Kitson	2010	7	10	Neal Kitson	2010	61
RANK	GOALS	YEAR					
	AGAINST						
	AVERAGE **						
1	Pat Onstad	1998	0.50				
2	Pat Onstad	1999	0.62				
3t	Scott Vallow	2006	0.75				
	Pat Onstad	2002	0.75				
4	Neal Kitson	2010	0.79				
5	Scott Vallow	2010	0.82				
6	Scott Vallow	2000	0.83				
7	Theo Zagar	2004	0.84				
8	Scott Vallow	2005	0.92				
9	Tim Melia	2009	0.98				
10	Scott Vallow	2008	1.07				

 \ast - Shootout wins were not included in goalkeeper win totals in 1996. And racki had three shootout victories in addition to 11 regular season wins

A-League Regular season records have been italicized ** - minimum 1,000 minutes played

<u>Wins</u>

Most Wins: 24 (1998) Most Home Wins: 14 (1998, 2000) Most Road Wins: 11 (1999) Most Regulation Wins: 22 (1998) Most Home Regulation Wins: 14 (1998, 2000) Most Road Regulation Wins: 8 (1998, 1999) Most Overtime Wins: 5 (2002) Most Home Overtime Wins: 4 (2001, 2002) Most Road Overtime Wins: 2 (2001) Most Shootout Wins: 3 (1996) Most Home Shootout Wins: 1 (1996) Most Road Shootout Wins: 2 (1996, 1999) Most Consecutive Wins: 13 (1998) Most Consecutive Home Wins: 14 (2000) Most Consecutive Road Wins: 7 (1998, 1999)

Fewest Wins: 12 (2007) Fewest Home Wins: 7 (2006) Fewest Road Wins: 3 (2000) Fewest Regulation Wins: 11 (1996) Fewest Home Regulation Wins: 6 (1997) Fewest Road Regulation Wins: 3 (1996, 2000) Fewest Overtime Wins: 1 (1998, 1999) Fewest Home Overtime Wins: 0 (1998, 1999, 2000) Fewest Road Overtime Wins: 0 (1996, 2000) Fewest Shootout Wins: 0 (1997) Fewest Home Shootout Wins: 0 (1997, 1998, 1999) Fewest Road Shootout Wins: 0 (1997)

Longest Winning Streak: 16 (8/24/07 - 6/25/98) Longest Home Winning Streak: 14 2x (1997-1998, 2001) Longest Home Unbeaten Streak: 30 (2000-2002) Longest Road Winning Streak: 8 (1997-1998) Longest Road Unbeaten Streak: 7 (1998, 1999) Largest Home Margin of Victory: 6 (1996, 1998) Largest Road Margin of Victory: 5 (2005)

Losses

Most Losses: 14 (1997) Most Home Losses: 6 (1997) Most Road Losses: 8 (1996, 1997, 2000) Most Regulation Losses: 10 (1996) Most Home Regulation Losses: 4 (1997, 2007) Most Road Regulation Losses: 8 (1996, 2000) Most Overtime Losses: 1 (2001) Most Shootout Losses: 5 (1997) Most Home Shootout Losses: 3 (1996) Most Road Shootout Losses: 3 (1997) Most Consecutive Losses: 8 (1997) Most Consecutive Home Losses: 4 (1997) Most Consecutive Road Losses: 5 (1997)

Fewest Losses: 4 (1998, 2006) Fewest Home Losses: 0 (2001) Fewest Regulation Losses: 3 (1998) Fewest Home Regulation Losses: 0 (2001) Fewest Road Regulation Losses: 1 (1998) Fewest Overtime Losses: 0 (1997, 1998) Fewest Shootout Losses: 1 (1998) Fewest Home Shootout Losses: 0 (1998) Fewest Road Shootout Losses: 0 (1996) Largest Home Margin of Defeat: 3 (1997, 1999, 2002) Largest Road Margin of Defeat: 6 (1996)

<u>Ties</u>

Most Ties: 11 (2006) Fewest Ties: 2 (2000) Most Home Ties: 8 (2009) Most Road Ties: 5 (2006) Fewest Road Ties: 1 (2001)

Standings Points

Most Points: 92 (1999) Fewest Points: 36 (1996) Most Home Points 59 (2000) Fewest Home Points: 17 (2009) Most Road Points: 42 (1999) Fewest Road Points: 11 (1996)

<u>Goals</u>

Most Goals (season): 72 (1998) Most Goals (game): 8 (8/30/96 vs. Atlanta) Most Goals (half): 5, 2x (last 5/31/05 @ Toronto) Most Goals Combined (game): 10 (8/30/96 vs. Atlanta) Most Goals Combined (game): 10 (8/30/96 vs. Atlanta) Most Home Goals: 48 (1998) Most Road Goals: 25 (1998) Most Shootout Goals (season): 12 (1996) Most Shootout Goals (game): 4 (6/13/99 @ Staten Island) Most Shootout Attempts (game): 12 (7/7/96 @ Atlanta) Highest Goals Per Game Average: 2.57 (1998) Highest Home Goals Per Game Average: 1.79 (2007) Highest Road Goals Per Game Average: 2.08 (1998)

Most Goals Allowed (season): 49 (1997) Most Goals Allowed (game): 6, 2x (last 7/6/97 @ Montreal) Most Goals Allowed (half): 4 (6/27/96 @ Colorado) Most Home Goals Allowed: 25 (1997) Most Road Goals Allowed: 22 (1997) Most Shootout Goals Against: 4, 2x (last 8/17/97 vs. Milwaukee)

Fewest Goals (season): 38 (2002) Fewest Goals (game): 0, many times (last 9/18/09 vs. Charleston) Fewest Goals Combined (game): 0, (last 9/18/09 vs. Charleston) Fewest Home Goals (season): 15 (2009) Fewest Road Goals (season): 11 (2008) Lowest Goals Per Game Average: 1.35 (2002) Lowest Home Goals Per Game Average: 1.00 (2009) Lowest Road Goals Per Game Average: 0.73 (2008)

Fewest Goals Allowed (season): 15 (1998) Fewest Home Goals Allowed (season): 8 (1998, 2000) Fewest Road Goals Allowed (season): 7 (1998)

Largest Margin of Victory: 6, 3x (last 9/1/98 vs. Worchester Largest Margin of Defeat: 6 (8/30/96 @ Colorado)

<u>Assists</u>

Most Assists (season): 62 (1998) Most Assists (game): 7, (8/30/96 vs. Atlanta) Most Assists (half): 4, (8/30/96 vs. Atlanta) Most Combined Assists (game):

Fewest Assists (season): 24 (2006)

Corners

Most Corners (season): 487 (2002) Most Corners (game): 13, (9/6/08 vs. Portland) Most Corners (half): 9 (5/5/06 @ Miami)

Most Corners Allowed (season): 143 (2006) Most Corners Allowed (game): 12 (5/10/08 @ Vancouver) Most Corners Allowed (half): 7 2x(last 5/10/08 @ Vancouver)

Fewest Corners (season): 116 (2005) Fewest Corners (game): 0 (many times) Fewest Corners Allowed (season): 80 (2004) Fewest Corners Allowed (game): 0 (many times)

<u>Shots</u>

Most Shots (season): 420 (2001) Most Shots (game): 33 (5/2/03 vs. Atlanta) Most Shots (half): 14 (5/2/03 vs. Atlanta)

Most Shots Allowed (season): 393 (2007) Most Shots Allowed (game): 30 (6/1/97 @ Hershey)

Fewest Shots (season): 279 (2004) Fewest Shots (game): 3 (6/9/06 @ Virginia Beach)

Fewest Shots Allowed (season): 205 (1998) Fewest Shots Allowed (half): 0 (6/21/98 vs. California)

Offsides

Most Offsides (season): 128 (1998) Most Offsides (game): 14 (5/7/99 @ Connecticut)

Most Offsides by Opponent (season): 113 (2005) Most Offsides by Opponent (game): 10, (5/4/08 at Minnesota)

Fewest Offsides (season): 62 (1996) Fewest Offsides by Opponent (season): 40 (2003)

Fouls

Most Fouls (season): 487 (2002) Most Fouls (game): 27 (8/8/99 @ Richmond)

Most Fouls Suffered (season): 457 (2000) Most Fouls Suffered (game): 30 (6/25/00 @ Toronto) Most Fouls Combined (game): 54 (6/26/00 @ Toronto)

Fewest Fouls (season): 341 (1998) Fewest Fouls Suffered (season): 203 (2008)

Shutouts

Most Shutouts: 17 (1998) Most Home Shutouts: 10 (1998) Most Road Shutouts: 7 (1998) Most Shutouts by Opponent: 8 (1996) Most Shutouts by Home Opponents: 3 (1996, 2007, 2008) Most Shutouts by Road Opponents: 7 (2000) Most Consecutive Shutouts: 6 (1998) Longest Shutout Streak :Pat Onstad: 638 minutes (5/2/98 - 6/5/98)

Most Times Shutout: 13 (2009) Most Times Shutout at Home: 8 (2009) Most Times Shutout on Road: 7 (2006) Most Consecutive Games Shutout: 4 (2008)

Fewest Shutouts: 6 (1997) Fewest Home Shutouts: 3 (2001) Fewest Road Shutouts: 2 (1997) Fewest Shutouts by Opponents: 0 (1998) Fewest Shutouts by Home Opponents: 0 (1998, 2002) Fewest Shutouts by Road Opponents: 0 (1998)

<u>Cautions/Ejections:</u> Most Cautions (season): 65 (1997) Most Cautions by Opponent (season): 67 (2003)

Fewest Cautions (season): 31 (1998) Fewest Cautions by Opponent (season): 32 (1996)

Most Ejections (season): 7 (1997) Most Ejections by Opponent (season): 9 (1997)

Fewest Ejections (season): 1 (2006) Fewest Ejections by Opponent (season): 1 (1996, 2002)

<u>Goals</u>

Most Goals (game): 3, 11x – last Kirk Wilson (5/31/05 @ Toronto) Most Goals (half): 2, many times – last Issac Kissi (10/2/10 at AC St. Louis) Most Goals (season): 23 – Doug Miller (1997) Most Overtime Goals (season): 2 – Lenin Steenkamp (2002) Most Overtime Goals (career): 3 – Doug Miller, Lenin Steenkamp Most Game-Winning Goals (season): 9 – Darren Tilley (1998) Most Game Winning Goals (career): 12 – Doug Miller Most Penalty Kicks Scored (career): 4 – Doug Miller Most Shootout Goals (career): 4 – Doug Miller Most Consecutive Games with a Goal: 7 – Doug Miller (6/7/96-7/4/97)

<u>Assists</u>

Most Assists (game): 3 – Tommy Tanner (8/30/96 vs. Atlanta) Most Assists (half): 2, many times – last Martin Nash (5/12/00 vs. Boston) Most Assists (season): 9 – Martin Nash (2000), Luke Kreamalmeyer (2008) Most Consecutive Games with an Assist: 3 – Hector Marinaro (7/12/96-7/26/96)

<u>Points</u>

Most Points (game): 6, many times – last Kirk Wilson (5/31/05 @ Toronto) Most Points (half): 5, many times – last Martin Nash (5/12/00 vs. Boston) Most Points (season): 51 – Doug Miller (1997) Most Consecutive Games with a Point: 14 – Darren Tilley (7/10/98-9/6/98)

<u>Shots</u>

Most Shots (game): 11, 2x – last Doug Miller (5/2/03 vs. Atlanta) Most Shots (season): 78 – Doug Miller (1996)

<u>Fouls</u>

Most Fouls (game): 8 – Anthony Rougier (5/13/05 @ Toronto) Most Fouls (season): 61, 2x – last Kirk Wilson (2003)

<u>Goalkeeper</u>

Most Saves (game): 13 – Billy Andracki (6/7/97 vs. Jacksonville) Most Saves (half): 7, 2x – last Billy Andracki (7/12/97 vs. Richmond) Most Consecutive Shutouts: 6 – Pat Onstad (5/8/98-5/31/00) Most Consecutive Scoreless Minutes: 581 – Pat Onstad (5/8/98-5/31/00)

Atlanta Ruckus (5-0-0)

July 7, 1996 – away – W (1-1 SO) July 26, 1996 – home – W (3-1) August 30, 1996 – home – W (8-2) September 1, 1996 – away – W (4-0) July 10, 1998 – home – W (4-0)

<u>Atlanta Silverbacks (11-5-1)</u>

July 30, 1999 – home – W (2-0) June 14, 2002 - home - W (2-1) August 3, 2002 – away – W (2-1 OT) May 2, 2003 – home – T (2-2 OT) May 11, 2003 – away – W (2-0) August 16, 2003 - home - W (3-0) June 6, 2004 - home - L(1-0)August 15, 2004 - away - L (2-1) August 25, 2004 – home – W (3-0) July 4. 2005 - away - W (2-0) August 6, 2005 – home – W (3-2) August 5, 2006 – home – W (1-0) September 2, 2006 – away – W (2-1) June 29, 2007 – home – L (2-0) July 14, 2007 – away – L (4-1) August 3, 2008 - home - L (4-3) August 23, 2008 - home - W (2-0) August 30, 2008 – away – W (1-0)

Austin Aztex (4-0-1)

June 21, 2009 – away – W (2-0) July 5, 2009 – home – W (4-1) August 8, 2009 – home -W (1-0) April 25, 2010 – away – W (2-1) July 9, 2010 – home – T (0-0)

Bay Area Seals (1-0-0)

August 22, 1998 - away - W (4-0)

Boston Bulldogs (4-2-0)

May 9, 1999 – away – W (2-1) August 1, 1999 – home – L (2-0) May 12, 2000 – home – W (3-0) May 21, 2000 – away – L (2-0) June 16, 2000 – away – W (2-0) July 30, 2000 – home – W (2-0)

California Jaguars (2-0-0)

June 21, 2002 – home – W (5-0) August 22, 2002 – away – W (3-0)

<u>California Victory (1-0-1)</u>

May 12, 2007 – away – W (3-1) June 22, 2007 – home – T (1-1)

Carolina Dynamo (2-0-0)

May 16, 1997 – away – W (1-0) June 25, 1997 – home – W (3-2)

Carolina RailHawks (4-3-6)

June 8, 2007 – away – T (2-2)

Carolina RailHawks cont...

July 6, 2007 - home - W (2-1) August 10, 2007 - home - W (2-0) May 24, 2008 - away - T (1-1) June 20, 2008 - home - T (3-3) September 14, 2008 - away - T (1-1) April 18, 2009 - away - L (1-0) August 5, 2009 - home - L (1-0) August 22, 2009 - Home - T (0-0) May 1, 2010 - home - T (1-1) July 17, 2010 - home - L (1-0) July 27, 2010 - away - W (1-0) August 11, 2010 - away - W (2-0)

Charleston Battery (11-7-6)

May 9, 1997 - away - W (2-1) August 15, 2002 - home - W (1-0) May 8, 1998 – away – W (3-0) June 4, 1999 - home - W (2-1) August 9, 2000 - away - L (3-1) May 10, 2002 - home - W (2-1 OT) August 1, 2002 - away - W (2-1) July 19, 2003 - away - W (2-1 OT) July 27, 2003 – home – T (2-2) July 11, 2004 – home – W (1-0) August 8, 2004 - home - T(1-1)August 13, 2004 - away - L(5-1)June 25, 2005 – home – W (1-0) July 2, 2005 – away – W (2-1) July 8, 2006 - home - L(2-1)September 10, 2006 - away - T (0-0) May 6, 2007 - away - T(1-1)June 17, 2007 - home - W (5-2) May 2, 2008 - away - L (2-0)May 17, 2008 - home - L (1-0) June 28, 2008 – away – L (3-1) May 23, 2009 - away - L(2-0)July 18, 2009 – home – T (1-1) September 18, 2009 – T (0-0)

Charlotte Eagles (1-3-0)

July 6, 2001 – away – L (1-0) May 18, 2002 – away – L (2-1) July 24, 2002 – home – W (1-0) August 30, 2002 – home – L (3-1)

Cincinnati Riverhawks (1-0-0)

August 16, 2002 - away - W (3-1)

Colorado Foxes (1-3-0)

June 27, 1996 – away – L (6-0) August 18, 1996 – away – L (5-2) August 21, 1996 – home – W (0-0 SO) September 13, 1996 – home – L (1-0)

Cleveland City Stars (2-1-0)

May 1, 2009 – away – W (3-0) June 13, 2009 – away – L (3-0) July 25, 2009 – home – W (4-1)

Connecticut Wolves (11-1-1)

June 15, 1997 - home - W (4-2) August 8, 1997 - home - L (1-2) August 24, 1997 - away - W (3-1) May 16, 1998 - home - W (2-0) May 31, 1998 - away - W (1-0 OT) June 25, 1998 - away - W (1-0 OT) June 25, 1998 - away - W (1-1 SO) May 7, 1999 - away - W (1-0) August 15, 1999 - home - W (4-1) May 19, 2000 - away - W (3-0) June 3, 2000 - home - W (2-0) May 5, 2001 - home - T (1-1) June 6, 2001 - away - W (1-0 OT) September 2, 2001 - home - W (5-2)

Crystal Palace Baltimore (2-1-1)

May 19, 2010 - home - L (1-0) June 12, 2010 - home - W (2-1) July 14, 2010 - away - T (0-0) August 18, 2010 - away - W (2-0)

Hampton Roads/Virginia Beach Mariners (6-5-3)

August 8, 1998 – away – W (3-2) August 6, 1999 – away – L (2-1 OT) June 8, 2002 – away – W (2-0) July 28, 2002 – home – W (1-0) May 9, 2003 – away – L (3-0) July 11, 2003 – home – W (3-2 OT) June 12, 2004 – home – W (2-1) July 17, 2004 – away – L (4-0) July 24, 2004 – away – L (3-0) July 23, 2005 – away – L (2-1) September 10, 2005 – home – W (3-1) May 27, 2006 – away – T (0-0) June 3, 2006 – home – T (2-2) June 9, 2006 – away – T (0-0)

Hershey Wildcats (7-2-0)

May 3, 1997 - away - W (1-0) June 1, 1997 - away - L (2-1) July 18, 1997 - home - W (4-2) July 30, 1998 - home - W (1-0) August 21, 1999 - away - W (1-0) August 27, 2000 - home - W (2-1) June 1, 2001 - away - L (1-0) June 16, 2001 - away - W (1-0) August 3, 2001 - home - W (1-0)

<u>Indiana Blast (0-0-1)</u>

August 17, 2002 – away – T (2-2)

Jacksonville Cyclones (4-0-0)

May 14, 1997 – away – W (1-0) June 7, 1997 – home – W (5-4 OT) May 12, 1998 – away – W (1-0) May 29, 1999 – home – W (3-2)

Lehigh Valley Steam (1-1-0)

June 20, 1999 – home – W (1-0) August 30, 1999 – away – L (1-0)

Long Island Rough Riders (12-4-0)

July 16, 1997 – away – L (1-1 SO) July 27, 1997 – away – L (2-1) August 29, 1997 - home - W (4-0) June 5, 1998 – home – W (2-1) June 27, 1998 – away – L (2-1 SO) August 1, 1998 – home – W (4-0) July 17, 1999 – away – W (2-1) September 3, 1999 - home - L(1-0)June 17, 2000 – away – W (3-1) June 30, 2000 - home - W (2-0) July 14, 2000 - home - W (2-0) September 3, 2000 - home - W (3-1) June 30, 2001 – home – W (3-1) July 20, 2001 - home - W (6-2) August 31, 2001 - away - W (3-1) September 8, 2001 - home - W (3-1)

<u>Maryland Mania (1-0-0)</u>

May 23, 1999 – away – W (4-1)

<u> Miami FC (8-3-4)</u>

May 5, 2006 – away – W (3-0) July 14, 2006 – home – W (5-4) April 15, 2007 – away – W (1-0) May 27, 2007 – home – W (2-0) June 1, 2007 – away – W (1-0) June 7, 2008 – home – T (0-0) July 13, 2008 – home – T (0-0) September 17, 2008 – away – L (1-0) April 26, 2009 – away – W (2-1) September 8, 2009 – away – W (2-1) September 13, 2009 – home – T (0-0) April 10, 2010 – away – T (0-0) August 21, 2010 – home – W (3-1) September 17, 2010 – home – L (2-1) September 25, 2010 – away – L (1-0)

Milwaukee Rampage (2-3-0)

August 17, 1997 – home – L (2-2 SO) June 25, 1999 – away – L (2-1) July 2, 1999 – home – W (4-2) May 31, 2002 – home – L (2-1 OT) June 15, 2003 – away – W (3-0)

Minnesota Thunder (12-3-3)

May 1, 1999 - home - L(1-0)June 27, 1999 – away – W (0-0 SO) June 29, 2002 – away – T (1-1) September 1, 2002 – home – W (2-0) June 14, 2003 – away – W (2-1) July 30, 2004 – home – W (2-1) July 8, 2005 – home – W (1-0) July 18, 2005 – away – W (3-1) August 13, 2006 - away - L (1-0) September 9, 2006 – home – W (1-0) July 28, 2007 - home - W (4-2) August 18, 2007 – away – W (1-0) May 4, 2008 - away - L(1-0)July 20, 2008 – away – W (1-0) August 16, 2008 – home – W (3-1) June 6, 2009 - home - T (0-0)June 27, 2009 - away - W (2-1) August 19, 2009 – home – T (3-3)

Montreal Impact (16-27-8)

June 9, 1996 – away – L (2-0) June 15, 1996 – home – L (0-0 SO) July 10, 1996 – away – L (3-0) July 12, 1996 - home - W (3-2) September 4, 1996 - away - L(2-1)September 11, 1996 – home – W (1-0) July 4, 1997 – home – W (1-0 OT) July 6, 1997 – away – L (6-1) June 14, 1998 – away – W (1-0) July 25, 1998 – home – W (6-0) August 16, 1998 – home – L (2-1) June 10, 2000 – home – W (2-1) July 23, 2000 – away – L (3-1) August 4, 2000 - home - W (2-1) August 20, 2000 – away – L (1-0) June 22, 2001 – home – T (0-0 OT) July 25, 2001 – home – W (2-1) August 8, 2001 – away – L (2-0) August 19, 2001 – away – L (2-0) June 21, 2002 – away – L (1-0) July 6, 2002 – home – W (1-0 OT) July 10, 2002 - away - L (2-0) July 26, 2002 - home - L (2-1 OT) June 20, 2003 – home – L (3-2 OT) June 22, 2003 – away – L (1-0) June 28, 2003 – home – W (2-0) August 13, 2003 – away – T (0-0) [uly 7, 2004 - away - L(1-0)]July 9, 2004 – home – L (1-0) August 27, 2004 - home - W (2-0) May 21, 2005 - home - L (2-1) May 29, 2005 - away - T(0-0)August 20, 2005 - home - T (2-2) August 28, 2005 – away – L (2-0) June 24, 2006 - home - T (0-0)June 28, 2006 – away – L (1-0) August 9, 2006 – away – L (2-0) August 11, 2006 - home - W (1-0)

Montreal Impact cont...

August 5, 2007 – away – L (1-0) August 24, 2007 – home – L (2-0) August 31, 2007 – away – L (2-0) September 8, 2007 – home – W (2-0) July 25, 2008 – home – T (1-1) July 27, 2008 – away – W (2-0) August 13, 2008 – away – L (1-0) May 9, 2009 – away – W - (2-1) May 30, 2009 – home – L (1-0) July 15, 2009 – home – T (0-0) June 20, 2010 – away – T (1-1) July 3, 2010 – home – W (2-1) August 14, 2010 – home – W (2-1) August 27, 2010 – away – L (2-0)

NSC Minnesota Stars, (1-0-1)

April 28, 2010 – away – L (3-0) June 4, 2010 – home – T (0-0)

Pittsburgh Riverhounds (13-3-2)

July 11, 1999 - home - W (2-1) August 19, 1999 - away - W (1-0 OT) May 29, 2000 - away - L(1-0)July 16, 2000 - home - W (1-0) June 8, 2001 – home – W (2-1) July 27, 2001 – home – T (2-2) July 28, 2001 - away - W (4-3 OT) August 17, 2001 – away – L (1-0) May 4, 2002 - home - W (2-1) May 24, 2002 - away - W (2-0) June 2, 2002 - away - T(0-0)August 9, 2002 - home - W (1-0) May 17, 2003 - home - W (2-1) May 31, 2003 - away - W (3-1) May 17, 2003 - home - W (2-1) May 31, 2003 - away - W (3-1) June 7, 2003 – home – W (2-0) August 9, 2003 - away - L (4-3)

Portland Timbers (10-4-2)

August 5, 2001 - home - W (1-0 OT) June 17, 2004 – away – W (2-1) June 3, 2005 - home - W (3-1) June 18, 2005 - away - W (5-0) May 19, 2006 - away - W (1-0) June 17, 2006 - home - T (2-2) May 13, 2007 - away - L (2-0) June 9, 2007 – home – W (2-1) May 8, 2008 - away - T (0-0) June 1, 2008 – home – W (2-1) September 6, 2008 - home - W (2-0) May 14, 2009 - away - L (2-1) August 15, 2009 - home - L (4-1) September 3, 2009 – away – W (2-1) April 17, 2010 – away – L (1-0) August 4, 2010 - home - W (1-0)

Puerto Rico Islanders (7-7-6)

May 7, 2004 – home – W (3-0) May 27, 2004 - away - W (1-0) May 29, 2004 – away – W (2-1) May 7, 2005 – home – W (3-1) May 13, 2005 – away – L (1-0) May 15, 2005 – away – L (2-1) August 19, 2005 – home – T (2-2) May 7, 2006 - away - W (1-0) August 26, 2006 - home - T(1-1)April 13, 2007 – away – L (2-1) June 3, 2007 – away – T (1-1) August 12, 2007 – home – W (2-0) August 8, 2008 – away – L (4-0) August 10, 2008 – home – L (1-1) September, 12, 2008 - home L (2-0) April 24, 2009 – away – T (0-0) July 10, 2009 – home – T (0-0) September 6, 2009 – away – L (2-0) June 26, 2010 - home - W (3-0) July 24, 2010 – away – L (3-1)

<u>New York Fever (4-1-0)</u>

May 10, 1996 - home - L (1-1 SO) July 19, 1996 - home - W (2-0) August 10, 1996 - home - W (2-2 SO) August 25, 1996 - away - W (3-2) September 14, 1996 - away - W (3-0)

Raleigh Capital Express (1-0-0)

July 9, 1999 – home – W (1-0)

Raleigh Flyers (1-2)

June 21, 1997 – away – L (2-1) August 2, 1997 – home – L (1-1 SO) May 2, 1998 – away – W (2-1)

Richmond Kickers (8-4-3)

June 22, 1997 – away – W (3-2) July 12, 1997 – home – L (1-0) August 8, 1999 – away – W (2-0) August 25, 2000 – home – W (2-0) July 8, 2001 – away – L – (2-1 OT) June 9, 2002 – away – W (2-0) July 4, 2002 – home – W (1-0) July 22, 2003 – home – T (2-2 OT) August 23, 2003 – home – T (2-2 OT) August 23, 2003 – home – W (3-2) June 26, 2004 – home – W (1-0) July 18, 2004 – away – W (1-0) July 23, 2004 – away – L (4-1) July 22, 2005 – away – T (0-0) July 30, 2005 – home – T (0-0)

Seattle Sounders (8-7-3)

May 31, 1996 - home - L (1-1 SO) June 29, 1996 – away – L (0-1) August 3, 1996 - home - W (2-1) August 14, 1996 – away – L (0-2) June 23, 2000 - home - W (3-0) July 8, 2000 - away - L (0-1) August 11, 2001 - home - W (2-1) June 19, 2004 – away – W (1-0) June 21, 2005 – away – L (1-0) July 15, 2005 – home – T (1-1) May 17, 2006 - away - W (2-1) July 28, 2006 - home - W (2-1) May 18, 2007 – away – T (1-1) July 3, 2007 – home – L (1-0) July 21, 2007 – home – L (3-2) May 14, 2008 - away - T (1-1) July 11, 2008 - home - W (1-0) August 16, 2008 - home - W (3-1)

Staten Island Vipers (5-0-0)

June 7, 1998 – home – W (1-0) July 12, 1998 – home – W (4-1) September 4, 1998 – home – W (2-0) June 13, 1999 – away – W (1-1 SO) September 6, 1999 – home – W (3-0)

<u>AC ST. Louis (2-0-0)</u>

May 8, 2010 – home – W (2-1) October 2, 2010 – away – L (2-1)

Syracuse Salty Dogs (2-3-3)

May 23, 2003 – away W - (2-0) May 24, 2003 – home – L (2-1) August 3, 2003 – home – T (2-2 OT) August 29, 2003 – away – L (3-2) May 14, 2004 – away – T (1-1) May 22, 2004 – home – W (1-0) August 1, 2004 – away – L (2-1) August 6, 2004 – home – T (1-1)

Tampa Bay Rowdies (2-0-0)

July 22, 2010 – away – L (1-0) September 11, 2010 – W (3-1)

<u> Toronto Lynx (24-9-5)</u>

May 19, 1997 - away - L (3-2) May 26, 1997 - home - L (3-2) July 25, 1997 – away – L (1-1 SO) August 30, 1997 - home - W (3-2) June 19, 1998 - home - W (2-1) July 19, 1998 – away – L (2-1) September 6, 1998 – away – W (3-2) May 15, 1999 - home - W (3-1) June 18, 1999 – home – W (3-0) July 25, 1999 - away - W (1-0) August 27, 1999 – away – W (2-0) May 6, 2000 - home - L(2-1)June 25, 2000 – away – T (0-0) July 22, 2000 - away - T(0-0)July 28, 2000 - home - W (1-0) August 12, 2000 - home - W (2-1) August 13, 2000 – away – L (3-2) May 27, 2001 - away - W (1-0) July 14, 2001 - home - W (2-1 OT) August 24, 2001 – home – W (2-1) August 25, 2001 – away – T (0-0) July 13, 2002 – home – W (2-0) July 14, 2002 - away - L(2-0)August 23, 2002 – away – L (2-1) August 24, 2002 - home - W (2-0) May 19, 2003 - away - T (1-1) July 4, 2003 – home – W (6-1) July 6, 2003 – away – W (2-0) August 1, 2003 – home – W (1-0) May 1, 2004 - home - W (4-0) May 16, 2004 - away - L (2-1) June 4, 2004 – home- W (2-0) May 31, 2005 - away - W (5-3) June 10, 2005 – home – W (1-0) August 12, 2005 - home - W (3-1) August 14, 2005 - away - W (1-0) May 13, 2006 - away - W (2-0) July 21, 2006 – home – T (1-1)

<u>U.S. Pro-40 (0-1-0)</u> August 30, 1998 – home – L (2-1)


Vancouver 86ers/Whitecaps (8-8-3)

June 21, 1996 – home – W (3-2) July 5, 1996 - away - L (3-2) August 7, 1996 - home - L (2-1) August 16, 1996 - away - W (1-0) July 7, 2000 - away - L(1-0)April 30, 2005 - away - L (1-0) September 4, 2005 - home - W (1-0)May 27, 2006 - away - T (0-0) July 3, 2006 – home – W (2-0) May 4, 2007 - home - T(1-1)May 20, 2007 - away - L (3-1) May 10, 2008 - away - L (1-0) June 13, 2008 - home - W (3-0) July 5, 2008 – home – W (3-1) May 16, 2009 - away - W (2-1) July 31, 2009 – home – L (3-1) August 29, 2009 - away - T (1-1) May 22, 2010 – away – L (2-0) May 29, 2010 - home - W (2-1)

Worcester Wildfire (4-1-0)

June 13, 1997 – home – W (4-0) August 22, 1997 – away – L (2-2 SO) May 22, 1998 – home – W (3-0) May 29, 1998 – away – W (3-0) September 1, 1998 – home – W (7-1)

Rochester Rhinos Post Season History



A-LEAGUE 1996 Postseason Statistics

												CAR	DS	SHO	OTOUT
NO	NAME	POS	GP	GS	MIN	<u>G</u>	A	PTS	<u>Sho</u>	<u>TS</u>	FOULS	<u>C</u>	E	G	ATT
6	RIVAS, Rene	D	3	3	270	2	0	4	4		11	1	0	0	0
14	VILLAGRA, Gustavo	Μ	4	4	299	1	0	2	1		20	1	0	0	0
19	MILLER, Doug	F	4	4	344	1	0	2	9		4	1	0	0	0
23	STEENKAMP, Lenin	F	4	4	360	1	0	2	10		9	1	0	0	0
7	GUTIERREZ, Henry	Μ	4	4	360	0	1	1	6		12	0	0	0	0
12	YOUNG, Paul	F	1	0	1	0	0	0	0		0	0	0	0	0
22	STUART, Darrell	F	1	0	2	0	0	0	0		0	0	0	0	0
3	ASHE, Tim	D	1	0	17	0	0	0	0		0	0	0	0	0
11	DEBRAH, Kofi	F	3	0	55	0	0	0	1		2	1	0	0	0
16	KENNELL, Chris	D	2	0	68	0	0	0	0		0	0	0	0	0
0	THOMPSON, Rett	GK	1	0	79	0	0	0	0		0	0	0	0	0
9	KELLY, Danny	Μ	2	2	129	0	0	0	0		2	0	0	0	0
5	SMOTRICH, Yuri	D	2	2	180	0	0	0	0		3	0	0	0	0
4	MINOTT, Leon	D	4	2	233	0	0	0	0		2	0	0	0	0
8	TANNER, Tommy	Μ	3	3	241	0	0	0	1		4	2	0	0	0
1	ANDRACKI, Bill	GK	4	4	281	0	0	0	0		0	1	0	0	0
21	MARINARO, Hector	М	4	4	328	0	0	0	14		2	1	0	0	0
17	DAUDA, Fuseini	F	4	4	360	0	0	0	0		6	2	0	0	0
10	McKAY, Yogi	Μ	4	4	360	0	0	0	2		6	-	0	0	0
	TOTALS		4	4	360	5	1	11	48		83	12	0	0	0
												SHO	οτοι	TT	
									REC	ORD	SHOT	5110	0100	RECO	מאכ
									<u>MLU</u>		S			1.200	
1	NO GOALKEEPER	GP	GS N	/IINS	GA	SVS	GAA	SO	W	L	FACE	SAVE	GA	w	L
-									_	_	D	<u>s</u>			_
	1 ANDRACKI, Bill	4	4	281	6	19	1.92	0	2	1	0	0	0	0	0
	0 THOMPSON, Rett	1	0	79	2	4	2.28	0	0	1	0	0	0	0	0
	TOTALS	4	4	360	8	23	2.00	0	2	2	0	0	0	0	0
	RECORD GP W	<u>l</u> <u>so</u>	w so	DL	SCO	RING	1.	st 2nd	ч	<u>TOT</u>	SHOTS		TO	РАТ.	
	RHINOS 4 2	2 0)	RHIN			3 2	-	5	RHINOS		10.	48	
	OPPONENTS 4 2	2 0		0		ONENT				8	OPPON			1 0 58	
		2 0	, (5	0110		5			0	OTION			00	
	RHINOS WHEN:	<u>W-L</u>						ADD	ITIO	NAL ST	ATISTIC				
	Scoring First Goal	1-0					<u>NOS</u>					<u> 0 </u>	PONE	NTS	
	Allowing First Goal	1-2					0			NER KI			20		
	Outshooting	0-1				(0	CO	RNER	KICKS	SCORED		2		

Allowing First Goal	1-2	20	CORNER RICKS	20	
Outshooting	0-1	0	CORNER KICKS SCORED	2	
Opponent					
Shots are Tied	0-0	1	PENALTY KICKS	0	
Outshot by Opponent	2-1	1	PENALTY KICKS SCORED	0	
Leading at Halftime	1-0	9	OFFSIDES	6	
Tied at Halftime	1-2	83	FOULS	71	
Trailing at Halftime	0-0	12	CAUTIONS	5	
-		0	EJECTIONS	2	

SCHEDULE & RESULTS

DATE	OPPONENT	LOCATION	W-L-T	SCORE	ATTENDANCE
*10/5/96	Seattle Sounders	Memorial Stadium	L	2-0	7,459
9/25/96	Montreal Impact	Claude Robillard Stadium	W	2-1	3,137
9/21/96	Montreal Impact	Frontier Field	L	0-3	14,809
9/19/96	Montreal Impact	Claude Robillard Stadium	W	3-2	3,691

* A-League Championship

																	CAR	DS	SHO	DTOUT
NO	_	<u>AME</u>				POS	G		MIN		A	<u>PTS</u>	<u>SI</u>	IOTS	<u>5</u>	FOULS		<u>E</u>	<u>G</u>	<u>ATT</u>
20		LIGCON, I				Μ	2		147	-	0	2		4		2	0	0	1	1
18		ENN, Jimm				F	2		141		1	1		6		1	1	0	0	0
13		LLAGRA, W				F	1	0	9	0	0	0		0		0	0	0	0	0
12		RMSE, Mike				м	2		26	0	0	0		3		1	0	0	1	1
23		EENKAMP,				М	1	0	60	0	0	0		2		1	1	0	0	0
15		AMO, Ezik				м	2	0	73	0	0	0		1		0	0	0	0	0
5		LLAGRA, G)		Μ	1	1	78	0	0	0		2		7	1	1	0	0
8		NNER, Ton				Μ	2		94	0	0	0		1		0	0	0	0	0
3		OUSER, Nat				D	1	1	105		0	0		1		2	1	0	0	1
27		DETTERS, K				D	2	2	150		0	0		2		5	1	0	0	1
16		NNEL, Chr				D	2	2	170		0	0		1		3	0	0	0	1
4		NOTT, Leo				D	2		179		0	0		0		7	1	1	0	0
17		UDA, Fuse				D	2	1	188		0	0		3		2	1	0	0	1
1		IDRACKI, E	-			GK	2	2	210		0	0		0		0	0	0	0	0
10		KAY, Yogi				M	2	2	210		0	0		2		9	1	0	0	1
19		LLER, Doug				F	2	2	210		0	0		9		1	0	0	0	2
6	VV.	ALTON, Ma	111			D	2		210		0	0		0		0	0	0	2	2
		TOTALS					2	2	210	1	1	3		37		41	8	2	4	10
																	SHO	отои	т	
	SHOOTOUT <u>RECORD</u> SHOTS RECORD <u>NO GOALKEEPER GP GS MINS GA SVS GAA SO W L FACE SAVE GA W L</u>																			
1	<u>RECORD</u> SHOTS RECORD <u>NO GOALKEEPER GP GS MINS GA SVS GAA SO W L FACE SAVE GA W L</u>																			
																<u>D</u>	<u>S</u>			
	1	ANDRAC	KI, Bill	у		2	2	210	1	6	0.43	1	0)	2	10	3	7	0	2
		TEAM TO	OTALS	5		2	2	210	1	6	0.43	1	0)	2	10	3	7	0	2
F	REC	ORD	GP	w	<u>L</u>	sow	<u>sc</u>	DL	SCOR	ING	<u>1st</u>	2 nd	OT	<u>so</u>	TO	T S	HOTS		TOT.	AL
	RHIN		2	0	0	0	2		RHINC		1	0	0	0	1		RHINOS		37	
		ONENTS	2	0	0	2	Ċ			NENTS	0	1	0	2	3		OPPON		18	
			_	-	-	_		-			Ţ	_	-	_	-					
																	~~~			
		RHINOS V				<u><b>W-L</b></u> 0-1				ъшт	NOS	<u>AD</u>	DIT	IONA	<u>11 SI</u>	<u> TATISTIC</u>		PONE	NTTC	
		Scoring Fir Allowing F				0-0					4		~	ORNE	זע סי	CVC		13	1115	
		Outshootin			•	0-0 0-2					14				SIDE			13		
		Shots are T		onen	L	0-2					0		DE	NAL				12		
				nont		0-0					0	DE				SCORED		1		
		Outshot by				0-0					0 38	FL	шлип		OLS	SCORED		37		
		Leading at Tied at Hal				0-1					8			CAU		TC		5		
		Trailing at				0-0					2			EJEC				3		
		iiaiiiig at	11411-11	nne		0-0					4			цьс	1101			0		
									SCHI	EDULE &	RESUL	TS								
DA	DATE OPPONENT LOCATION W-L-T SCORE ATTENDANCE																			
9/6/		Long Is				lers		н		Univers	itv			(SO)		1-1			4,36	
9/3/		Long Is								er Field				(SO)		0-0			5,15	
2, 3,	••	_0.19 10									-		-		,				5,10	-

<u>NO</u>	NAME		PO	GP	<u>GS</u>	MIN	G	A	PTS	WG	РКА	PKS	SHT	F FLS	CAR <u>C</u>	DS <u>E</u>	SНО <u>G</u>	OTOUT <u>ATT</u>
26	TILLEY, Da	rren	F	6	6	545	<u>v</u> 7	4	18	3	0	0	19	21	0	0	$\frac{\mathbf{v}}{1}$	1
18	GLENN, Jir		F	6	6	447	2	4	8	0	0	0	15	8	1	0	0	0
23	STEENKAN	-	M	6	6	555	2	2	6	1	Ő	Ő	10	15	5	õ	0	0
10	ALLNUTT,		M	5	5	422	2	0	4	1	0	Ő	10	5	1	1	Ő	0
8	TANNER, T		M	5	5	316	1	1	3	0	0	0	4	6	1	0	0	0
13	MCKAY, Y		M	6	6	462	Ō	3	3	0	0	0	5	6	0	0	0	0
12	KIRMSE, M		M	6	0	88	1	0	2	0	0	0	2	4	0	0	0	0
4	SCHWEITZ		D	6	6	555	1	0	2	0	0	0	5	2	0	0	1	1
58	ZAVALA, C		M	5	0	136	0	1	1	0	0	0	1	0	0	0	1	1
20	DALIGCON		M	6	2	239	0	1	1	0	0	0	5	2	1	0	0	0
27	HARDY, Ti	•	D	6	6	555	0	1	1	Ő	0	0	1	10	3	0	0	0
2	DaSILVA, N		D	2	1	53	0	Ō	0	0	0	0	0	10	0	0	0	0
19	MILLER, Do		F	3	0	74	0	0	0	0	0	0	4	0	0	0	0	1
3	DEMMIN, (		D	6	6	555	0	0	0	0	0	0	2	5	0	0	0	0
6	WALTON,		D	6	6	555	0	0	0	0	0	0	0	3 7	0	0	0	1
0	TOTALS	IVIAII	D	6	6	555 555	16	17	<b>49</b>	5	0	0	84	91	12	1	3	5
	ютны			U	U	555	10		-15	5	v	v	01	51	14	•	5	5
														SHC	OTOUT			
											RECOR	<u>D</u> S	HOTS			]	RECOR	D
N	IO GOALI	<u>KEEPER</u>	<u>G</u> P	<u>GS</u>	<u>MIN</u>	<u>GA</u>	<u>svs</u>	<u>G</u>	AA	<u>50</u>	<u>w</u> 1	<u>L F</u>	ACED	<u>SAVE</u>	<u>GA</u>		<u>w</u>	L
2	25 ONSTA	AD, Pat	5	5	555	5	15	0.	.81	2	6 (	)	5	2	2		1	0
	TOTA	LS	5	5	555	5	15	0.	.81	2	6 (	)	5	2	2		1	0
	<u>HINOS</u> ECORD	GI	<u>v</u>	<u>v</u> <u>r</u>	<u>so</u>	<u>w</u>	<u>SOL</u>	<u>sc</u>	ORIN	3	<u>1st 2</u>	and	<u>от</u>	<u>тот</u>	<u>SHOTS</u>		<u>TO'</u> L	<u>FA</u>
HC	OME	4	4	₽ 0	0		0	RHI	INOS		7	8	0	15	RHINOS		9	1
RC	DAD	2	2	2 0	1		0	OP	PONEI	JT	2	3	0	5	OPPON	ENTS	5	4
т	OTALS	6	(	60	1		0											
	<u>RHINOS V</u>	VHFNI	14	<u>'-L</u>						;	ADDITI	ONA	Г. STT Z'	TISTIC	c			
	Scoring Fi			-0				R	HINOS					110110	_	PON	ENTS	
	Allowing F			-0					32	<u>.</u>	С	ORNE	R KIC	ĸs	<u></u>	33		
	Outshootir			-0					22		Ū		SIDES			12		
		-9	Ũ	Ũ								0111	512 20					
	Opponent Shots Are Tied								•									
Outshot by Opponent 0-				-0					0			ENALT				0		
	Shots Are								0					ks CORED		0		
	Shots Are	or Opponent	0									TY KI						
	Shots Are Outshot by Leading at Tied at Hal	r Opponent Half-time If-time	0 4 2	-0 -0 -0					0			TY KI FO CAU	CKS SO ULS FIONS	CORED		0		
	Shots Are Outshot by Leading at	r Opponent Half-time If-time	0 4 2	-0 -0					0 86			TY KI FO CAU	CKS SO ULS	CORED		0 90		
	Shots Are Outshot by Leading at Tied at Hal	r Opponent Half-time If-time	0 4 2	-0 -0 -0			Schei	DULE	0 86 12	LTS		TY KI FO CAU	CKS SO ULS FIONS	CORED		0 90 8		
۳u	Shots Are ⁵ Outshot by Leading at Tied at Hal Trailing at	y Opponent Half-time If-time Half-time	0 4 2 0	-0 -0 -0					0 86 12 1 <b>&amp; Res</b> t	LTS	PENAL	TY KIO FO CAU EJEC	CKS SO ULS FIONS	CORED	2	0 90 8 0	FNDA	NCF
	Shots Are 7 Outshot by Leading at Tied at Hal Trailing at	o Opponent Half-time If-time Half-time OPPONI	0 4 2 0	-0 -0 -0 -0			LOCA	TIOI	0 86 12 1 & <b>Rest</b>	LTS	PENAI	TY KIO FO CAU EJEC	CKS SO ULS FIONS	SCORED	E	0 90 8 0	<b>ENDA</b>	
*10/1	Shots Are 7 Outshot by Leading at Tied at Hal Trailing at T <b>E</b> 17/98 I	o Opponent Half-time If-time Half-time <b>OPPONI</b> Minnesota T	0 4 2 0 <b>ENT</b> hunde	-0 -0 -0 -0		F	LOCA'	<b>TIOI</b> r Fiel	0 86 12 1 <b>&amp; Rest</b> N	LTS	PENAI	TY KIO FO CAU EJEC - <b>L-T</b> W	CKS SO ULS FIONS	CORED	E	0 90 8 0	13,772	
*10/1 10/3	Shots Are 7 Outshot by Leading at Tied at Hal Trailing at Trailing at TTE 17/98 I 3/98	o Opponent Half-time If-time Half-time OPPONI	0 4 2 0 ENT hunde	-0 -0 -0 -0		F Hers	LOCA	<b>TIOI</b> r Fiel rk Sta	0 86 12 1 <b>&amp; Resu</b> N Id adium	LTS	PENAI	TY KIO FO CAU EJEC	CKS SO ULS FIONS	SCORED	E	0 90 8 0		

Frontier Field

Claude Robillard Stadium

Frontier Field

W

W (SO)

W

4-1

2-2

3-0

9/23/98

9/19/98

9/12/98

Montreal Impact

Montreal Impact

Charleston Battery

7,529

4,360

9,673

															~			
NO		NAME	PO	<u>5 GI</u>	<u>c</u>	MIN	c	π	PTS	wG	<u>PKA</u>	PK	S SH		-	ARDS		OTOUT ATT
			<u>F</u>	<u>5</u> 7	<u>- 6</u>	529	<u>G</u> 6	<u>A</u> 1	13	4		<u> </u>	<u>ь эн</u> 17			<u> </u>	G	
19		R, Doug							-	-	1	-				-	0	0
26		, Darren	F	8	8	697	3	2	8	0	0	0	20		13 2		0	0
20		D, Mauro	M	7	7	608	3	1	7	1	0	0	7		6 0	0	0	0
7		CON, Nate	Μ	8	8	617	1	1	3	0	0	0	4		15 1		0	0
12		E, Mike	м	8	4	492	0	3	3	0	0	0	8		8 3	0	0	0
58		A, Carlos	М	8	1	320	1	0	2	0	0	0	8		1 0	0	0	0
10	ALLNU	TT, Yari	М	8	8	675	1	0	2	0	0	0	8	2	21 1	0	0	0
8	TANN	ER, Tommy	М	4	3	186	0	1	1	0	0	0	0		1 1	0	0	0
11	SEDGI	EWICK, Bill	D	7	7	630	0	1	1	0	0	0	9	2	20 1	0	0	0
24	DIETR	ICH, Kirk	М	3	0	14	0	0	0	0	0	0	0		0 0	0	0	0
21	MERC	IK, Joe	D	4	0	21	0	0	0	0	0	0	0		1 0	0	0	0
9	YOUN	G, Paul	F	7	2	162	0	0	0	0	0	0	4		50	0	0	0
4	SCHW	EITZER, Scott	D	5	5	352	0	0	0	0	0	0	1		50	0	0	0
27	HARD	Y, Tim	D	8	5	497	0	0	0	0	0	0	2		72	0	0	0
6	WALT	ON, Mali	D	8	8	684	0	0	0	0	0	0	0		91	0	0	0
2		EPO, Andrew	D	8	8	720	0	0	0	0	0	0	2		71	0	0	0
	тота	•		8	8	720	15	10	42	5	1	1	89	) 1	28 15	6 0	0	0
														SHO	DOTOU	Г		
											RECO	<u>DR</u>	SHOTS			I	RECO	RD
											<u>D</u>							
N	<u>o GC</u>	ALKEEPER	<u>c</u>	<u> GS</u>	MI	<u>N</u> <u>GA</u>	SV	7 <b>S</b>	GAA	<u>so</u>	w	L	FACE	SAV	<u>ES</u> <u>G</u>	<u>A</u>	W	<u>L</u>
			I	<u> </u>									D					
1	. AN	DRACKI, Billy	3		270	) 3	8	3	1.00	1	2	1	0	0	C	)	0	0
2	5 ON	STAD, Pat	5	5 5	450	) 6	16	6	1.20	1	3	2	0	0	C	)	0	0
	то	TALS	8	8	720	) 9	24	4	1.12	2	5	3	0	0	0	)	0	0
												_						
RH	IINOS F	ECORD	GP	W	<u>L</u>	<u>sow</u>	SO	L	<u>sco</u>	<u>RING</u>	<b>1</b> st	2 nd	<u>от</u>	<u>тот</u>	SHOT	<u>5</u>	TC	DTA
																	<u>L</u>	
	OME		5	5	0	0	0		RHIN	IOS	6	10		16	RHINO	S		89
RO	AD		3	0	3	0	0		OPPO	ONENT	3	6		9	OPPOI	NENTS		83
TC	DTALS		8	5	3	0	0											
		DS WHEN:		<u>W-L</u>							<u>ADDI</u>	TION	AL STA	TISTIC				
	Scorin	g First Goal		5-0					RHIN	<u>OS</u>					<u>o</u>	PPON	<u>ents</u>	
		ng First Goal		0-3					27			CORN	JER KIC	KS		40	)	
	Outsho	oting Oppone	nt	5-0					27			OF	FSIDES			20	)	
	Shots A	ire Tied		0-0					0			PENA	LTY KIC	KS		0		
	Outsho	t by Opponen	t	0-3					0		PEN.	ALTY I	KICKS S	CORED	)	0		
	Leadin	g at Half-time		3-0					12	8		F	OULS			12	C	
	Tied at	Half-time		2-1					15	5		CA	UTIONS			15		
	Trailin	g at Half-time		0-2					0			EJE	CTIONS			0		
		-										•						
							SCHEI	DULE	& RESU	LTS								
DA	TE	OPPO	NENT				LOO	CAT	ION			W-L-T		SCOR	RE	ATT	'END	ANCE
*10/1	6/99	Minnesota	a Thun	der		Nat			ts Cente	er		L		1-2			9,982	?
10/11	1/99	Hershey	Wildc	ats			Fron	tier l	Field			w		3-1			7,753	3
10/9	/99	Hershey	Wildc	ats		Frontier Field						w		1-0			9,024	ł I
10/3	/99	Hershey	Wildc	ats		He	rshey	Park	Stadiu	m		Г		1-2			1,749	
9/28		Pittsburgh F					-		Field			w		2-0			6,54	
9/25		Pittsburgh F				Be	thel F	Park	Stadium	ı		L		0-1			4,118	
9/18		Pittsburgh F							Field			W		6-2			9,122	
			llev St						Field			w		2-1			8 43	

* A-League Championship

Lehigh Valley Steam

9/10/99

Frontier Field

w

2-1

8,437

			-	~~~		-	_					<i></i>		CAR	
<u>NO</u>	NAME	<u>POS</u>	<u>G</u> P	<u>GS</u>	<u>MIN</u>	<u>G</u>	<u>A</u>	<u>РТ</u> <u>S</u>	<u>WG</u>	<u>PKA</u>	<u>PKS</u>	<u>Sht</u>	<u>FLS</u>	<u>C</u>	<u>E</u>
25	STEBBINS, Dan	F	6	6	505	4	0	8	1	0	0	10	16	1	0
9	LOWE, Onandi	F	5	3	318	3	2	8	2	0	0	13	13	3	0
10	ALLNUTT, Yari	м	6	6	435	3	0	6	0	0	0	11	12	0	0
15	NASH, Martin	Μ	5	5	370	0	4	4	0	0	0	6	5	2	0
23	STEENKAMP, Lenii		6	6	540	0	3	3	0	0	0	8	10	0	0
6	WALTON, Mali	D	6	6	521	1	0	2	0	0	0	2	6	1	0
3	DEMMIN, Craig	D	6	6	539	1	0	2	1	0	0	2	3	0	0
4	SCHWEITZER, Sco		5	5	442	0	2	2	0	0	0	0	8	0	1
58	ZAVALA, Carlos	D	6	5	350	0	1	1	0	0	0	4	6	2	0
18	GLENN, Jimmy	F	1	0	6	0	0	0	0	0	0	0	0	0	0
42	RUEDA, Kevin	F	1	0	8	0	0	0	0	0	0	0	0	0	0
12	KIRMSE, Mike	D	4	0	28	0	0	0	0	0	0	2	1	0	0
8	TANNER, Tommy	M	1	0	29	0	0	0	0	0	0	0	0	0	0
20	SEBRANGO, Eddy	F F	2	0	44	0	0	0	0	0	0	0	3	0	0
14 7	INNEH, Ernest	г М	4 6	1 2	73 175	0 0	0 0	0 0	0 0	0 0	0 0	1 4	0 1	0 0	0 0
1 2	DALIGCON, Nate RESTREPO, Andrew		5	2	191	0	0	0	0	0	0	4 0	1	0	0
27	HARDY, Tim	N D D	6	2	219	0	0	0	0	0	0	0	3	1	0
11	SEDGEWICK, Bill	M	6	6	525	0	0	0	0	0	0	0 7	13	0	0
	TOTALS	101	6	6	540	12	12	33	5	ŏ	ŏ	74	105	9	1
RHIN	<u>NO</u> 24 OS RECORD G	GOALKE VALLOW, TOTALS		<u>GI</u> 6 6 <u>T</u>	2 <u>GS</u> 6 6 SCOR	<u>MIN</u> 540 <b>540</b> ING	<u>GA</u> 4 4	1 1	3 0	<u>AA O</u> .66 3 .66 3	<u>W</u> 5 5 <b>5</b>	<u>L T</u> 0 1 0 1 SHOT	2	то	та
KHIN	<u>OS RECORD</u> <u>G</u>	<u>w</u>	Ц	Ŧ	SCOR	ING		1	<u> </u>	01	101	<u>5001</u>	<u>.</u>	<u>го</u> г	<u>1A</u>
HOME		4 4	0	0	RHINC	DS		Ę	57		12	RHINO	DS	_	4
ROAD		2 1	0	1	OPPO	NENT		]	1 3		4	OPPO	NENTS	4	8
TOTA	LS	65	0	1											
	OS WHEN:	<u>W-L-T</u>							ADDI	TIONAI	<u>STATIS</u>	STICS			
	ng First Goal	4-0-0				<u>R</u>	HINO	<u>s</u>					<u>OPP</u>	ONEN	TS
	ing First Goal	1-0-1					25			CORNE				25	
	ooting Opponent Are Tied	4-0-1 0-0-0					18 0			OFFS				9	
		0-0-0 1-0-0					0		DEN	PENALT ALTY KIC		סייוס		0 0	
	ot by Opponent ng at Half-time					105		PEN	FO		KED		105		
	at Half-time					9			CAUI				13		
	ng at Half-time					1			EIECI				10		
114111	Trailing at Half-time 1-0-0						_							-	
						SCHEDULE & RESULTS									
DATE	OPPONEN	T		LOCATION						W/L/T SCORE				ATTEN	DANCE
*9/30/00				Frontier Field				W 3-1						276	
9/24/00	······································			Frontier Field				W 1-0			8,058				
9/22/00	,			Varsity Stadium					T 1-1			2,811			
	9/16/00 Charleston Battery				Blackbaud Stadium				W 1-0 2,806						
	0/15/00Charleston Battery9/9/00Hershey Wildcats				Frontier Field					W 2-0 7,531					
9/9/00	Hershey Wild			Frontie	er Field	2		W 4-2					10,	456	

* A-League Championship

																CA	RD	5
<u>NO</u>	NAME		PO		GP	GS	MIN	G	<u>A</u>	<u>PTS</u>	<u>WG</u>	PK	A	<u>PKS</u>	<u>SHT</u>	<u>FLS</u>	<u>C</u>	<u>E</u>
10	MLADEN	OV,	М		5	5	450	3	2	8	1	1		1	21	15	0	0
	Stoian																	
30	GIBSON, I	Neathan	F		5	5	384	3	0	6	2	0	)	0	12	13	0	0
7	DALIGCO	N, Nate	Μ		5	5	322	1	2	4	0	0	)	0	5	6	2	1
15	NASH, Ma	irtin	М		5	5	439	1	2	4	1	0	)	0	14	6	2	0
20	TANNER,	Jimmy	F		4	0	46	1	1	3	0	0	)	0	1	3	0	0
23	STEENKA	MP, Lenin	Μ		5	5	450	1	0	2	0	0	)	0	12	4	0	0
21	WILSON,	Kirk	F		5	5	351	0	1	1	0	0	)	0	10	11	1	0
9	SEDGEW	ICK, Bill	D		5	5	450	0	1	1	0	0	)	0	3	7	1	0
22	GERVAIS	, Gabriel	F		1	0	2	0	0	0	0	0	)	0	0	0	0	0
12	KIRMSE, I	Mike	D		1	0	3	0	0	0	0	0	)	0	0	1	1	0
4	DAUDA, F	useini	D		2	0	39	0	0	0	0	0	)	0	0	2	1	0
11	MITCHEL	L, Jamel	F		4	0	57	0	0	0	0	0	)	0	2	0	0	0
8	TANNER,		Μ		5	0	62	0	0	0	0	0	)	0	1	9	1	0
58	ZAVALA,	Carlos	М		4	1	77	0	0	0	0	0	)	0	0	2	0	0
6	WALTON	, Mali	D		4	4	315	0	0	0	0	0	)	0	1	6	1	0
24	VALLOW	Scott	GK		4	4	360	0	0	0	0	0	)	0	0	0	2	0
16	BANKOV,	Kalin	D		5	5	450	0	0	0	0	0	)	0	6	5	0	0
3	SCHWEIT	'ZER,	D		5	5	450	0	0	0	0	0	)	0	2	4	1	0
	Scott																	
	TOTALS				5	5	450	10	8	28	4	1		1	93	105	1	1
																	2	
			_		~~					<b></b>	~~		-	-				
		<u>KEEPER</u>	-	<u>9</u>	<u>GS</u>	MIN	-	<u>sv</u>		<u>GAA</u>	<u>so</u>	w	L	<u>T</u>	PKATT	PKS		
		OW, Scott		4	4	360	2	9		0.50	3	4	0	0	0		)	
		ACKI, Billy		1 5	1 5	90	2 <b>4</b>	2		2.00	0	0	1 1	0	0		) D	
	TOTA	L2		3	3	450	4	1	L	0.80	3	4	1	0	0		J	
RHINOS	RECORD	GP	w	L		T			sco	RING	<b>1</b> st	2 nd	ОТ	тот	SHOT	s		тот
HOME		3	3	0		0			RHIN		5	5	0	10	RHINC			93
ROAD		2	1	1		0				ONENT	1	3	0	4	OPPO		1	45
TOTAL		5	4	1		Õ			011	0112111	-	Ũ	Ũ	-	011 01			10
						AD	DITIO	NAL S	TAT	<u>ISTICS</u>								
			<u>R</u> ]	HIN	OS						<u>0</u> ]	PPON	ENTS					
				36			COF	NER I	KICK	S		21						
				5		OFFSIDES						11						
				1		PENALTY KICKS						0						
				1		PENALTY KICKS SCORED						0						
				93				FOUL	S			85						
				14			C.	AUTIC	ONS			10						
				1			EJ	ECTIC	ONS			1						
							SCHEDU	JLE & 1	Resu	JLTS								
DATE	01	PONENT					LOC	ATIO	N		v	V/L/I	•	sco	RE	AT	TEN	DANCE
· /									-		-							

21110		Loomiton	•• / 11/ 1	JOOILL	
*10/13/01	Hershey Wildcats	Frontier Field	w	2-0	13,692
10/6/01	Milwaukee Rampage	Frontier Field	w	1-0	6,817
10/4/01	Milwaukee Rampage	Milwaukee County Sports Complex	W	3-2	721
9/29/01	Pittsburgh Riverhounds	Frontier Field	W	3-0	8,102
9/26/01	Pittsburgh Riverhounds	Bethel Park Stadium	$\mathbf{L}$	1-2	1,073

* A-League Championship

														CAH	RDS
<u>NO</u>	NAME	<u>PO</u>	GP	GS	MIN	<u>G</u>	A	<u>PTS</u>	WG	PKA	PKS	<u>SHT</u>	<u>FLS</u>	2 2	<u>E</u>
11	SEDGEWICK, Bill	D	4	4	390	1	0	2	1	0	0	4	7	2	0
23	STEENKAMP, Lenin	Μ	4	4	390	1	0	2	0	0	0	6	7	1	0
5	LAVRINENKO, Yuri	Μ	4	4	327	0	1	1	0	0	0	0	14	2	0
58	ZAVALA, Carlos	D	2	0	2	0	0	0	0	0	0	0	0	0	0
8	TANNER, Tommy	Μ	1	0	11	0	0	0	0	0	0	0	0	0	0
9	SIMMONDS, Greg	F	2	0	55	0	0	0	0	0	0	1	0	0	0
20	TANNER, Jimmy	F	4	0	92	0	0	0	0	0	0	2	6	0	0
7	SUAREZ, Temoc	Μ	4	1	138	0	0	0	0	0	0	2	3	0	0
4	SCHWEITZER,	D	2	2	148	0	0	0	0	0	0	0	2	1	0
	Scott														
6	WALTON, Mali	D	4	2	242	0	0	0	0	0	0	0	3	0	0
15	NASH, Martin	Μ	4	4	275	0	0	0	0	0	0	4	2	0	0
16	BANKOV, Kalin	D	4	4	307	0	0	0	0	0	0	0	4	1	1
21	WILSON, Kirk	F	4	4	308	0	0	0	0	0	0	5	9	1	0
17	AMANI-DOVE,	F	4	4	363	0	0	0	0	0	0	8	7	0	0
	Hamisi														
3	DEMMIN, Craig	D	4	4	388	0	0	0	0	0	0	0	10	0	0
10	MLADENOV,	Μ	4	4	390	0	0	0	0	0	0	9	2	0	0
	Stoian														
25	ONSTAD, Pat	GK	4	4	390	0	0	0	0	0	0	0	0	1	0
	TOTALS		4	4	390	2	1	5	1	0	0	41	76	9	1
N	O GOALKEEPER	GP	GS	MIN	GA	svs		GAA	SO	<u>w</u> 1	m	PK	a un un	PKSCF	
2		<u>9r</u> 4	4	390	1	16	-	0.23	3	<u>w</u> <u>1</u> 1 (			)	0	<u> </u>
2	TOTALS	4 4	4 4	<b>390</b>	1	16		0.23 0.23	3 3	1 (			-	0	
	IOIALS	7	4	390	1	10		0.23	3	1 (	5		J	U	
RHING	OS RECORD GP	<u>w</u> 1	<u>L</u>			sco	RIN	G	1 st 2	nd OT	TOT	SHOT	rs	т	ют
HOME	2		0 1			RHIN	IOS			1 0	1	RHIN	os		41
ROAD	2		0 2			OPPO		NT		1 0	0		NENT		50
TOTA			0 3			_				-	-				-

	ADDITIONAL STATISTICS	
<u>RHINOS</u>		<b>OPPONENTS</b>
14	CORNER KICKS	17
6	OFFSIDES	4
0	PENALTY KICKS	0
0	PENALTY KICKS SCORED	0
75	FOULS	52
12	CAUTIONS	8
1	EJECTIONS	0

#### SCHEUDLE & RESULTS

DATE	OPPONENT	LOCATION	W/L/T	SCORE	ATTENDANCE
9/21/02	Richmond Kickers	Frontier Field	Г	0-0 (8-9 pk)	10,148
9/19/02	<b>Richmond Kickers</b>	Sports Backers Stadium	Т	1-1	3,327
9/14/02	Montreal Impact	Frontier Field	W	1-0	10,367
9/12/02	Montreal Impact	Claude Robillard Stadium	Т	0-0	6,354

																CAI	RDS
<u>NO</u>		NAME	POS	<u>GP</u>	<u>GS</u>	<u>MIN</u>	G	<u>A</u>	<u>PTS</u>	<u>wg</u>	<u>otg</u>	<u>PKA</u>	<u>PKS</u>	<u>SHT</u>	<u>FLS</u>	<u>C</u>	<u>E</u>
10	MLAD	ENOV, Stoian	м	4	4	360	1	1	3	0	0	1	1	5	4	0	0
19	MILLE	R, Doug	F	4	4	316	1	0	2	1	0	0	0	4	2	0	0
8	COMM Fred	IODORE,	F	1	0	23	0	0	0	0	0	0	0	1	2	0	0
22	MITCH	IELL, Jamel	F	2	0	44	0	0	0	0	0	0	0	1	0	0	0
7	SUARE	Z, Temoc	Μ	3	0	55	0	0	0	0	0	0	0	0	0	0	0
5	LAVRY	NENKO, Yuri	Μ	2	0	72	0	0	0	0	0	0	0	0	2	1	0
24	FULLE	R, Ian	F	4	4	204	0	0	0	0	0	0	0	0	5	2	1
12	HAYES	5, David	Μ	4	4	305	0	0	0	0	0	0	0	4	5	0	0
23	STEEN	KAMP, Lenin	Μ	4	4	337	0	0	0	0	0	0	0	4	4	0	0
11	SEDGE	EWICK, Bill	D	4	4	350	0	0	0	0	0	0	0	4	7	0	0
1	ANDR	ACKI, Billy	GK	4	4	360	0	0	0	0	0	0	0	0	0	0	0
3	DEMM	IIN, Craig	D	4	4	360	0	0	0	0	0	0	0	1	5	0	0
6				4	4	360	0	0	0	0	0	0	0	0	4	0	0
		ES, Carlos	D														
4	SCHW	EITZER, Scott	D	4	4	360	0	0	0	0	0	0	0	0	5	1	0
21	WILSO	N, Kirk	Μ	4	4	360	0	0	0	0	0	0	0	7	8	2	0
				4	4	360	2	1	5	1	0	1	1	31	54	5	1
	ΤΟΤΑ	LS															
	NO	<b>GOALKEEP</b>	ER	<u>GP</u> <u>G</u>	<u>s m</u>	IN G	A	<u>svs</u>	GA	<u>a so</u>	<u>w</u> <u>c</u>	<u>L</u>	<u>T</u>	<u>PKATT</u>	<u>PKS</u>	CR	
	1	ANDRACKI, B	illy	4 4	30	60 2	2	13	0.50	0 2		1	2	1	0		
		TOTALS		4 4	3	60 2		13	0.5	0 2	1	1	2	1	0		
RHIN	NOS REC		w	L	<u>T</u>				CORIN		1 st 2 nd		<u>тот</u>	<u>SHC</u>			<u>от</u>
	HOME	2	1	0	1			-	RHINO	-	1 1	0	2	RHI			31
	ROAD	2	0	1	1			01	PPONE	NT	1 1	0	2	OPPOI	NENTS	3	30
	TOTAL	. 4	1	1	2												

#### ADDITIONAL STATISTICS

	ADDITIONAL STATISTICS	
<b>RHINOS</b>		<b>OPPONENTS</b>
11	CORNER KICKS	24
14	OFFSIDES	5
1	PENALTY KICKS	1
1	PENALTY KICKS SCORED	0
54	FOULS	57
6	CAUTIONS	4
1	EJECTIONS	2

#### SCHEDULE & RESULTS

DATE	OPPONENT	LOCATION	W/L/T	SCORE	ATTENDANCE
9/14/03	Charleston Battery	Blackbaud Stadium	Г	0-1	2,571
9/12/03	Charleston Battery	Frontier Field	Т	0-0	10,071
9/7/03	Montreal Impact	Claude Robillard Stadium	Т	0-0	8,455
9/5/03	Montreal Impact	Frontier Field	W	2-1	8,339

NO 16 17 9 10 8 12 19 17 7 26 6 15 13 21 3 24 25 22	PIL DA AL TR TSJ WC MI WF AC SEI CA DE CA DE VI DE FU WI	LNUTT, Y OUT, Rya AKIRIS, S OOLFOLH LLER, Do RIGHT, D UILERA, MEDO, C NDES, C RRIERI, G LGADO, LSON, Ki MMIN, C LLER, Ian LSON, Jo	Jefferson ari n haun K, Corey ug avid Pato arlos arlos chris Noah rk raig hn	M M F F D M D F F M D F D F D		<b>5P</b> 1 1 2 2 1 2 2 2 1 1 2 2 2 2 2 2 2 2 2	<b>GS</b> 0 0 1 1 1 1 1 1 2 2 2 2 2 2 2 2 2 2 2 2	MIN 12 20 56 58 59 81 83 89 90 135 155 164 180 180 180	<b>G</b> 0 0 0 0 0 0 0 0 0 0 0 0 0 0 0 0 0 0 0	<b>A</b> 0 0 0 0 0 0 0 0 0 0 0 0 0 0 0 0 0 0 0	<b>PTS</b> 0 0 0 0 0 0 0 0 0 0 0 0 0 0 0 0 0 0 0	<b>WG</b> 0 0 0 0 0 0 0 0 0 0 0 0 0 0 0 0 0 0 0	<u>РКА</u> 0 0 0 0 0 0 0 0 0 0 0 0 0 0 0 0 0 0 0	<b>PKS</b> 0 0 0 0 0 0 0 0 0 0 0 0 0 0 0 0 0 0 0	<ul> <li>SH¹</li> <li>0</li> <li>0</li> <li>1</li> <li>1</li> <li>1</li> <li>1</li> <li>0</li> <li>0</li> <li>2</li> <li>0</li> <li>0</li> <li>5</li> <li>1</li> <li>0</li> <li>2</li> <li>6</li> <li>0</li> <li>0<th>0 1 2 1 2 1 0 3 1 3 0 3 2 6 1 6 4</th><th>0 1 0 1 0 1 0 1 0 1 0 1 0 1 0</th><th>E 0 0 0 0 0 0 0 0 0 0 0 0 0 0 0 0 0 0 0</th></li></ul>	0 1 2 1 2 1 0 3 1 3 0 3 2 6 1 6 4	0 1 0 1 0 1 0 1 0 1 0 1 0 1 0	E 0 0 0 0 0 0 0 0 0 0 0 0 0 0 0 0 0 0 0
22		GAR, The <b>TALS</b>	eo	GK		2 2	2 <b>2</b>	180 <b>180</b>	0 0	0 <b>0</b>	0 <b>0</b>	0 <b>0</b>	0 <b>0</b>	0 <b>0</b>	0 20	0 38	0 <b>6</b>	0 1
-	<b>NO</b> 22	<u>GOALJ</u> ZAGAR TOTAL	,		<u>G</u> P 2 2	2 2 2	<u>MIN</u> 180 <b>180</b>	<b>GA</b> 2 <b>2</b>		<u>VS</u> 5 5	<u>GAA</u> 1.00 <b>1.00</b>	<u>so</u> 0 0	<u>w</u> 0 0	<b>L</b> 2 <b>2</b>	<b>T</b> 0 <b>0</b>	<u>ркатт</u> 0 <b>0</b>	0 0 0	<u>R</u>
<u>RHINOS</u> HOME ROAD <b>TOTAL</b>	<u>5 RE(</u>	<u>CORD</u>	<b>GP</b> 1 1 <b>2</b>	<u>w</u> 0 0 0	<b>L</b> 1 1 <b>2</b>		<b>T</b> 0 0 <b>0</b>			RHIN	<b>PRING</b> JOS ONENT	1 st 0 1	2 nd 0 1	0 0 0	101 0 2	<u>SHOTS</u> RHINOS OPPON		<b>TOT</b> 20 14
<b>RHINOS WHEN:</b> Scoring First Goal Allowing First Goal Outshooting Opponent Shots Are Tied Outshot by Opponent Leading at Half-time Tied at Half-time Trailing at Half-time				<b>W-L-1</b> 0-0-0 0-2-0 0-0-0 0-0-0 0-0-0 0-1-0 0-1-0						<b>RHI1</b> 4 0 0 38 6 1	3		OFI PENAL ALTY K FO CAU	ER KIC FSIDES TY KIC	KS CORED	<u>o</u>	<b>PPONE</b> 3 8 0 0 28 2 2 0	<u>NTS</u>

#### SCHEDULE & RESULTS

DATE	OPPONENT	LOCATION	W/L/T	SCORE	ATTENDANCE
9/5/04	Montreal Impact	Claude Robillard Stadium	L	0-1	10,281
9/3/04	Montreal Impact	Frontier Field	L	0-1	7,124

																	CAI	RDS
NO	NAME		<u>PO</u>	<u>GP</u>	<u>GS</u>	MIN	G	Ā	PTS	<u>FG</u>	WG	<u>OT</u>	<u>PKA</u>	PKS	<u>SHT</u>	<u>FLS</u>	<u>C</u>	E
19	MILLEF		F	2	1	118	1	0	2	0	0	0	1	1	3	2	1	0
13	BALL, J		Μ	2	2	180	0	0	0	0	0	0	0	0	3	3	0	0
4	SCHWI	EITZER, Scott	D	2	2	180	0	0	0	0	0	0	0	0	0	6	1	0
9	HOWE	S, Greg	Μ	2	2	135	0	0	0	0	0	0	0	0	5	4	1	0
21	WILSO	N, Kirk	Μ	2	2	135	0	0	0	0	0	0	0	0	1	1	0	0
11	SEDGE	WICK, Bill	D	2	2	135	0	0	0	0	0	0	0	0	1	1	1	0
6	BOLAN	IOS, Jonathan	Μ	2	1	134	0	0	0	0	0	0	0	0	1	1	0	0
17	CARAB	BAJAL, Mauro	F	2	1	118	0	0	0	0	0	0	0	0	3	0	0	1
35	MARTII	NEZ, Rey	Μ	2	1	112	0	0	0	0	0	0	0	0	1	1	0	0
12	PERRY,		D	2	1	109	0	0	0	0	0	0	0	0	2	3	0	0
23	STEEN	KAMP, Lenin	Μ	2	1	107	0	0	0	0	0	0	0	0	1	1	0	0
3	DEMM	IN, Craig	D	1	1	90	0	0	0	0	0	0	0	0	1	0	0	0
27	BONSE	U, Tenywa	D	1	1	68	0	0	0	0	0	0	0	0	0	1	0	0
10	MLADE	ENOV, Stoian	Μ	2	1	59	0	0	0	0	0	0	0	0	0	0	0	0
15	SanFILI	IPPO, Frankie	D	1	0	45	0	0	0	0	0	0	0	0	0	0	0	0
20		TA, Scott	D	1	1	42	0	0	0	0	0	0	0	0	0	0	0	0
7	AGUILI	ERA, Pato	Μ	2	0	33	0	0	0	0	0	0	0	0	1	2	0	0
2	RIVAS,	Rene	Μ	0	0	0	0	0	0	0	0	0	0	0	0	0	0	0
16	DaSILV	'A, Edivaldo	Μ	0	0	0	0	0	0	0	0	0	0	0	0	0	0	0
8	TSAKIR	IS, Shaun	Μ	0	0	0	0	0	0	0	0	0	0	0	0	0	0	0
29	TRANC	HILLA, Mike	F	0	0	0	0	0	0	0	0	0	0	0	0	0	0	0
30	TURPIN	I, Mychal	F	0	0	0	0	0	0	0	0	0	0	0	0	0	0	0
5	TAYLO	R, Kevin	D	0	0	0	0	0	0	0	0	0	0	0	0	0	0	0
24	VALLO	W, Scott	GK	2	2	180	0	0	0	0	0	0	0	0	0	1	1	0
1	HUDOC	CK, Dusty	GK	0	0	0	0	0	0	0	0	0	0	0	0	0	0	0
				2	2	180	1	0	2	0	0	0	1	1	23	27	2	1
	<u>NO</u>	<b>GOALKEEP</b>	PER	<u>G</u>	GS	MIN	GA	<u>i</u>	<u>svs</u>	GAA	so	w	L	T	<u>PKATT</u>	PKSC	<u>CR</u>	
				<u>P</u>														
	24	VALLOW, So	cott	2	2	180	4		10	2.00	0	0	1	1	0	0		
	1	HUDOCK, D	usty	0	0	0	0		0	0	0	0	0	0	0	0		
		TOTALS		2	2	180	4		10	2.00	0	0	1	1	0	0		
RHI	NOS RE	<u>CORD</u>	GP	W	L	<u>T</u>			SCO	<u>ORING</u>	<u>1</u> :	<u>st 2</u> nd	d <u>TO</u>		<u>SHC</u>	<u>DTS</u>	<u>тот</u>	'AL
HON	Æ		1	0	0	1			RHI	NOS	1	. 1	. 2		RHI	NOS	23	3
ROA	D		1		1	0			OPI	PONENT	· 1	. 3	3 4		OPPOI	NENTS	20	)
тот	AL		2	0	1	1												
	HINOS			<u>-L-T</u>							<u>AD</u>	DITIC	DNAL ST	ATISTIC				
	coring Fi		0-	-0-0					<u>RHI</u>	<u>NOS</u>					<u>(</u>	<b>DPPON</b>	<u>ENTS</u>	
		First Goal	0-	-1-1					1;	3		CO	RNER KI	CKS		4		
		ng Opponent		-0-1					3			(	OFFSIDE	S		6		
S	hots Are	Tied	0-	-0-0					1			PEN	JALTY KI	CKS		0		
		y Opponent		1-0			1				P	ENALT	Y KICKS	SCORED	)	0		
		t Half-time		-0-0					2				FOULS			20		
	ied at Ha			-1-1					5				CAUTION			3		
Т	railing at	t Half-time	0-	-0-0					1			E	JECTION	IS		1		
							SCF	IEDI	ile & R	ESULTS								
		_																
DATE	•	OPPON	TINT				LOC	ידד אי	ION			W/T.	/117	SCO	DT	***		NCE

DATE	OPPONENT	LOCATION	W/L/T	SCORE	ATTENDANCE
9/25/05	<b>Richmond Kickers</b>	Frontier Field	Т	1-1	6,195
9/23/05	<b>Richmond Kickers</b>	University of Richmond Stadium	L	1-3	2.672

													CARI	os
NO	NAME	POS	<u>GP</u>	<u>GS</u>	<u>MIN</u>	<u>G</u>	<u>A PT</u>	<u>s</u> <u>Gwg</u>	<u>PKA</u>	<u>PKS</u>	<u>SHT</u>	<u>FLS</u>	<u>C</u>	<u>E</u>
9	HOWES, Greg	М	3	3	260	1	0 2	1	0	0	5	9	0	0
12	PERRY, Jason	D	1	0	10	0	0 0	0	0	0	0	0	0	0
2	LEWIS, Ricky	D	1	0	20	0	0 0	0	0	0	0	0	0	0
30	AMBERSLEY, Mike	М	1	0	32	0	0 0	0	0	0	0	1	1	0
8	EDOZIEN, Connally	F	1	0	32	0	0 0	0	0	0	0	1	0	0
22	STEELE, Jonny	М	2	0	33	0	0 0	0	0	0	2	0	0	0
23	GBEKE, Charles	F	3	0	77	0	0 0	0	0	0	2	3	2	0
21	BAGLEY, Chris	М	2	2	124	0	0 0	0	0	0	3	0	0	0
35	MARTINEZ, Rey	М	3	2	176	0	0 0	0	0	0	1	4	1	0
7	DELICÂTE, Matthew	F	3	2	176	0	0 0	0	0	0	2	3	0	0
4	BERTZ, Kenney	D	3	3	180	0	0 0	0	0	0	1	3	0	0
26	CRAFT, Nate	М	3	3	180	0	0 0	0	0	0	0	11	1	0
18	LINES, Aaran	М	3	3	191	0	0 0	0	0	0	4	5	1	0
10	MENYONGAR, Johnny	М	3	3	238	0	0 0	0	0	0	4	3	0	0
13	BALL, John	М	3	3	270	0	0 0	0	0	0	3	5	1	0
20	PALGUTA, Scott	D	3	3	270	0	0 0	0	0	0	2	3	0	0
15	SANFILIPPO, Frankie	D	3	3	270	0	0 0	0	0	0	0	3	0	0
24	VALLOW, Scott	GK	3	3	270	0	0 0	0	0	0	0	0	1	0
	TOTALS	-	3	3	270	1	0 2	1	0	0	29	54	8	0
NO	GOALKEEPER	GP	<u>GS</u>	MIN	I GA	<u>svs</u>	GAA	<u>so</u>	<u>REC</u>	<u>CORD</u>		<u>SHOTS</u> FACED	<u>PK</u>	PKG
24	VALLOW, Scott	3	3	270		5	1.00	2	1	1	<u><b>T</b></u> 1	25	0	0
24	TOTALS	3	3	210 270		5	1.00 1.00	2	1	1	1	25 25	0	0
	IOIALS	3	3	210	3	5	1.00	4	1	1		23	U	U
RH	INOS RECORD GP	w	L	T	sc	ORING	<u>1</u> *	t <u>2nd</u>	OT	TOT	SHO	TS	<u>TO</u>	
HO	ME 2	1	1	0	RHI	INOS	0		0	1	RHIN		<u>L</u> 28	
RO		0	0	1		PONENI			0	3		ONENTS	25	
	TALS 3	1	1	1			-	-	· ·	C C			_,	-
RF	HINOS WHEN:	V-L-T						ADDITI	DNAL S'	TATIST	TICS			
		1-0-0				RHIN	IOS					OPPO	DNENT	<u>'S</u>
	lowing First Goal	0-1-0				15		CC	ORNER K	ICKS			12	
	5 11	1-0-0				18			OFFSID				6	
		0-0-0				0			NALTY K		ריי		0	
_	···	0-1-1 0-0-0				0	_	PENAL			ED		0 36	
						55 9			FOULS CAUTIO				7	
	ed at Halftime	1-0-1												
Tie		1-0-1 0-1-0				0		]	EJECTIO	NS			1	
Tie					SCHED	0		]	EJECTIO	NS			1	
Tie Tra	ailing at Halftime					0 D <b>ULE &amp; R</b>			-			_		
Tie Tra <b>DATE</b>	ailing at Halftime OPPONENT	0-1-0			LOCAT	0 Dule & R FION		<b>w</b> /1	J/T	SC	ORE	А	TTEND	
Tie Tra <b>DATE</b> *9/30/06	ailing at Halftime OPPONENT Vancouver Whited	0-1-0 :aps			<b>LOCA1</b> PAETEC	0 D <b>ULE &amp; R</b> FION C Park	ESULTS	<b>W</b> /I I	J/T	SC 3	8-0	А	<b>TTEND</b> 9,54	7
Tie Tra <b>DATE</b>	ailing at Halftime OPPONENT Vancouver Whited Charleston Batte	0-1-0 :aps ry		Bla	<b>LOCA1</b> PAETEC	0 DULE & R FION C Park Stadium	ESULTS	<b>w</b> /1	-/T	<b>SC</b> ( 3 0	-	A	TTEND	7 1

* USL First Division Championship

														CAR	DS
NO	NAME	POS	GP	GS	<u>MIN</u>	G	A	<u>PTS</u>	GWG	<u>PKA</u>	PKS	<u>SHT</u>	<u>FLS</u>	<u>C</u>	<u>E</u>
21	AMBERSLEY, Mike	м	2	2	128	1	0	2	0	0	0	3	2	1	0
7	DELICÂTE, Matthew	F	2	2	167	1	0	2	0	0	0	4	3	0	0
23	LOERA, Alfonso	D	2	2	180	0	1	1	0	0	0	3	5	0	0
9	HOLMES, Jamie	F	1	0	13	0	0	0	0	0	0	0	1	0	0
8	NOVAK, Kevin	м	1	0	18	0	0	0	0	0	0	0	1	0	0
12	PERRY, Jason	D	1	1	43	0	0	0	0	0	0	0	3	1	0
27	BONSEU, Tenywa	D	1	0	45	0	0	0	0	0	0	0	1	0	0
30	HARRISON, Chase	GK	1	0	45	0	0	0	0	0	0	0	0	0	0
18	LINES, Aaran	м	1	1	45	0	0	0	0	0	0	1	1	0	0
35	MARTINEZ, Rey	F	2	0	60	0	0	0	0	0	0	2	2	0	0
3	ALOISI, Chris	D	1	1	90	0	0	0	0	0	0	0	3	1	0
28	BOLTON, Josh	М	2	1	113	0	0	0	0	0	0	0	3	0	0
26	CRAFT, Nate	М	2	2	117	0	0	0	0	0	0	1	1	0	0
13	BALL, John	м	2	1	119	0	0	0	0	0	0	1	0	0	0
11	DIALLO, Hamed	F	2	1	122	0	0	0	0	0	0	3	2	0	0
24	VALLOW, Scott	GK	2	2	135	0	0	0	0	0	0	0	0	0	0
4	BERTZ, Kenney	D	2	2	180	0	0	0	0	0	0	1	2	0	0
10	· · <b>, j</b> · · <b>j</b>	М	2	2	180	0	0	0	0	0	0	1	2	1	0
17	PALGUTA, Scott	D	2	2	180	0	0	0	0	0	0	0	5	1	0
	TOTALS		2	2	180	2	1	5	0	0	0	20	37	5	0
										REC	CORD	5	SHOTS		
NO	GOALKEEPER	GP	GS	MI	GA GA	svs	5	GAA	so	w	L	T I	FACED	PK	PKG
30	HARRISON, Chase	1	0	45	0	1		0.00	0	0	0	1	2	0	0
24	VALLOW, Scott	2	2	135	3	10		2.00	0	0	1	0	19	0	0
	TOTALS	2	2	180	) 3	11		1.50	0	0	1	1	21	0	0

RHINOS RECORD	<u>GP</u>	<u>w</u>	L	<u>T</u>	<b>SCORING</b>	<u>1st</u>	<u>2nd</u>	<u>от</u>	<u>тот</u>	<u>SHOTS</u>	<u>TOTA</u> L
HOME	1	0	0	1	RHINOS	1	1	0	2	RHINOS	20
ROAD	1	0	1	0	<b>OPPONENTS</b>	2	1	0	3	<b>OPPONENTS</b>	21
TOTALS	2	0	1	1							

<b>RHINOS WHEN:</b>	<u>W-L-T</u>		ADDITIONAL STATISTICS	
Scoring First Goal	0-0-0	<u>RHINOS</u>		<b>OPPONENTS</b>
Allowing First Goal	0-1-1	18	CORNER KICKS	7
Outshooting Opponent	0-0-1	6	OFFSIDES	6
Shots Are Tied	0-0-0	0	PENALTY KICKS	0
Outshot by Opponent	0-1-0	0	PENALTY KICKS SCORED	0
Leading at Halftime	0-0-0	37	FOULS	30
Tied at Halftime	0-1-0	5	CAUTIONS	3
Trailing at Halftime	0-0-1	0	EJECTIONS	1

#### SCHEDULE & RESULTS

DATE	OPPONENT	LOCATION	W/L/T	SCORE	ATTENDANCE
9/16	Atlanta Silverbacks	PAETEC Park	Т	1-1	4,294
9/14	Atlanta Silverbacks	<b>RE/MAX Greater Atlanta Stadium</b>	$\mathbf{L}$	2-1	1,482

														CARI	os
NO	NAME	POS	GP	GS	MIN	G	A	PTS	GWG	PKA	PKS	SHT	FLS	C	E
10	MENYONGAR, Johnny	F	4	4	389	1	1	3	0	0	0	4	3	0	0
9	DELICATE, Matthew	F	4	3	325	1	0	2	0	0	0	3	3	0	0
12	GREGOR, Andrew	М	3	2	186	1	0	2	1	0	0	2	2	1	0
7	GUPPY, Steve	М	3	1	128	1	0	2	1	0	0	1	1	0	0
16	EARLS, Danny	М	4	4	390	0	1	1	0	0	0	2	5	1	0
17	PALGUTA, Scott	D	4	4	390	0	1	1	0	0	0	0	3	1	0
6	FITZPATRICK, Tiger	М	4	4	390	0	0	0	0	0	0	1	9	1	0
18	SMITH, Ross	D	4	4	390	0	0	0	0	0	0	4	8	2	0
24	VALLOW, Scott	GK	4	4	390	0	0	0	0	0	0	0	0	0	0
44	BERTZ, Kenney	D	4	4	352	0	0	0	0	0	0	1	6	1	0
4	KREAMALMEYER, Luke	Μ	4	3	345	0	0	0	0	0	0	7	5	0	0
13	BALL, John	D	4	4	247	0	0	0	0	0	0	1	4	1	0
25	HEINS, Ryan	D	3	1	165	0	0	0	0	0	0	1	2	0	0
11	ANTUNEZ, Daniel	Μ	1	1	63	0	0	0	0	0	0	0	4	0	0
35	MARCINA, Alen	F	2	1	60	0	0	0	0	0	0	0	0	0	0
27	BONSEU, Tenywa	D	2	0	39	0	0	0	0	0	0	0	1	0	0
20	SEVERS, Chad	F	1	0	4	0	0	0	0	0	0	0	0	0	0
	TOTALS		5	5	390	4	3	11	1	0	0	32	58	8	0
												SH	OTS		
NO	GOALKEEPER	GP		B.#TBT	СT	svs	GAA	so	w	L	D		CED	<u>PKF</u>	PKG
		OF	<u>GS</u>	$\mathbf{MIN}$	GA		OAA								0
24	VALLOW, Scott	4	<u>GS</u> 4	<u>191110</u> 390	<u>6A</u> 4	17	0.92	2	2	2	0	4	45	0	<b>v</b>
24	VALLOW, Scott TOTALS									2 <b>2</b>			15 <b>15</b>	0 <b>0</b>	0
24	TOTALS	4 <b>4</b>	4 <b>4</b>	390 <b>390</b>	4 <b>4</b>	17	0.92 <b>0.92</b>	2 <b>2</b>	2 <b>2</b>	2	0 <b>0</b>		15	0	0
24	TOTALS <u>RECORD</u>	4 4 <u>GP</u>	4 4 <u>W</u>	390 <b>390</b> <u>L</u>	4 4 <u>D</u>	17	0.92 <b>0.92</b> <u>SCOF</u>	2 2 RING	2 2 <u>1ST</u>	2 <u>2ND</u>	0 0 <u>TOT</u>		15 <u>SH</u>	0 <u>OTS</u>	0 <u>TOT</u>
24	TOTALS RECORD HOME	4 4 <u>GP</u> 2	4 4 <u>W</u> 2	390 <b>390</b> <u>L</u> 0	4 4 <u>D</u> 0	17	0.92 <b>0.92</b> <u>SCOF</u> RHIN	2 2 2 105	2 2 <u>1ST</u> 0	2 <u>2ND</u> 4	0 0 <u>TOT</u> 4		15 <u>SH</u> RHI	0 OTS NOS	0 <u>TOT</u> 32
24	TOTALS RECORD HOME ROAD	4 4 <u>GP</u> 2 2	4 4 <u>W</u> 2 0	390 <b>390</b> <u>L</u> 0 2	4 4 <u>D</u> 0 0	17	0.92 <b>0.92</b> <u>SCOF</u>	2 2 2 105	2 2 <u>1ST</u>	2 <u>2ND</u>	0 0 <u>TOT</u>		15 <u>SH</u> RHI	0 <u>OTS</u>	0 <u>TOT</u>
24	TOTALS RECORD HOME	4 4 <u>GP</u> 2	4 4 <u>W</u> 2	390 <b>390</b> <u>L</u> 0	4 4 <u>D</u> 0	17	0.92 <b>0.92</b> <u>SCOF</u> RHIN	2 2 2 105	2 2 <u>1ST</u> 0	2 2ND 4 1	0 0 <u>TOT</u> 4 4		<b><u>5</u></b> <u><b>5</b></u> <u>8</u> <u>8</u> <u>8</u> <u>8</u> <u>8</u> <u>8</u> <u>8</u> <u>8</u> <u>8</u> <u>8</u>	0 OTS NOS	0 <u>TOT</u> 32
24	TOTALS <u>RECORD</u> HOME ROAD TOTALS	4 4 <u>GP</u> 2 2	4 4 2 0 2	390 <b>390</b> <u>L</u> 0 2 <b>2</b> <b>2</b>	4 4 <u>D</u> 0 0 0	17	0.92 <b>0.92</b> <u>SCOF</u> RHIN	2 2 NOS PP	2 2 <u>1ST</u> 0	2 2ND 4 1	0 0 <u>TOT</u> 4 4		<b><u>5</u></b> <u><b>5</b></u> <u>8</u> <u>8</u> <u>8</u> <u>8</u> <u>8</u> <u>8</u> <u>8</u> <u>8</u> <u>8</u> <u>8</u>	0 OTS NOS	0 <u>TOT</u> 32
24	TOTALS RECORD HOME ROAD	4 4 <u>GP</u> 2 2	4 4 2 0 2 2 <b><u>w</u></b>	390 <b>390</b> <u>L</u> 0 2	4 4 <u>D</u> 0 0	17	0.92 <b>0.92</b> <u>SCOF</u> RHIN	2 2 NOS PP	2 2 <u>1ST</u> 0 3	2 2ND 4 1 ADDIT	0 0 <u>101</u> 4 4 1		45 SH RHI O ISTICS	0 OTS NOS PP	0 <u>TOT</u> 32
24	TOTALS          RECORD         HOME         ROAD         TOTALS         RHINOS WHEN	4 4 <u>GP</u> 2 2	4 4 2 0 2	390 390 <u>L</u> 0 2 2 2 L	4 4 0 0 0 0 0	17	0.92 <b>0.92</b> <u>SCOF</u> RHIN	2 2 NOS PP	2 2 <u>1ST</u> 0 3 <u>HINOS</u>	2 2ND 4 1 ADDIT	0 0 <u>101</u> 4 4 1 10NAI	L STAT	45 SH RHI O ISTICS	0 OTS NOS PP OPP	0 <u>TOT</u> 32
24	TOTALS          RECORD         HOME         ROAD         TOTALS         RHINOS WHEN         SCORING FIRST GOAL	4 4 <u>GP</u> 2 2	4 4 2 0 2 <b><u>w</u> 2</b>	390 390 <u>L</u> 0 2 2 2 <u>L</u> 0	4 4 0 0 0 0 0 0 0	17	0.92 <b>0.92</b> <u>SCOF</u> RHIN	2 2 NOS PP	2 2 <u>1ST</u> 0 3 <u>HINOS</u> 15	2 2ND 4 1 ADDIT	0 0 <u>TOT</u> 4 4 TONAI	s <b>tat</b> R kicks	<b>SH</b> RHI O <b>ISTICS</b>	0 OTS NOS PP OPP 24	0 <u>TOT</u> 32
24	TOTALS  RECORD HOME ROAD TOTALS  RHINOS WHEN SCORING FIRST GOAL ALLOWING FIRST GOAL	4 4 <u>GP</u> 2 2	4 4 2 0 2 2 <u>W</u> 2 0	390 390 <u>L</u> 0 2 2 2 <u>L</u> 0 2	4 4 0 0 0 0 0 0 0	17	0.92 <b>0.92</b> <u>SCOF</u> RHIN	2 2 NOS PP	2 2 <u>1ST</u> 0 3 HINOS 15 8	2 2ND 4 1 ADDIT	0 0 <u>TOT</u> 4 4 TONAI	STAT: R KICKS SIDES Y KICK	<b>SH</b> RHI O <b>ISTICS</b>	0 OTS NOS PP OPP 24 9	0 <u>TOT</u> 32
24	TOTALS  RECORD HOME ROAD TOTALS  RHINOS WHEN SCORING FIRST GOAL ALLOWING FIRST GOAL OUTSHOOTING OPP	4 4 <u>GP</u> 2 2	4 4 2 0 2 <b>W</b> 2 0 2	390 390 <u>L</u> 0 2 2 2 <u>L</u> 0 2 0	4 4 0 0 0 0 0 0 0 0 0 0	17	0.92 <b>0.92</b> <u>SCOF</u> RHIN	2 2 NOS PP	2 2 <u>1ST</u> 0 3 <u>HINOS</u> 15 8 0	2 2ND 4 1 ADDIT	0 0 <u>TOT</u> 4 4 TONAL CORNE OFFS PENALT PKs SC	STAT: R KICKS SIDES Y KICK	<b>SH</b> RHI O <b>ISTICS</b>	0 OTS NOS PP 24 9 0	0 <u>TOT</u> 32
24	TOTALS  RECORD HOME ROAD TOTALS  RHINOS WHEN SCORING FIRST GOAL ALLOWING FIRST GOAL OUTSHOOTING OPP SHOTS TIED	4 4 <u>GP</u> 2 2	4 4 2 0 2 <b>W</b> 2 0 2 0	390 390 <u>L</u> 0 2 2 2 <u>L</u> 0 2 0 0	4 4 0 0 0 0 0 0 0 0 0 0 0 0 0	17	0.92 <b>0.92</b> <u>SCOF</u> RHIN	2 2 NOS PP	2 2 <u>1ST</u> 0 3 HINOS 15 8 0 0	2 2ND 4 1 ADDIT	0 0 <u>TOT</u> 4 4 TONAL CORNE OFFS PENALT PKs SC FOU	R KICKS SIDES Y KICK CORED	<b>SH</b> RHI O <b>ISTICS</b>	0 OTS NOS PP 24 9 0 0	0 <u>TOT</u> 32
24	TOTALS  RECORD HOME ROAD TOTALS  RHINOS WHEN SCORING FIRST GOAL ALLOWING FIRST GOAL OUTSHOOTING OPP SHOTS TIED OUTSHOT BY OPP	4 4 <u>GP</u> 2 2	4 4 2 0 2 <b>W</b> 2 0 2 0 0 0	390 390 <u>L</u> 0 2 2 2 <u>L</u> 0 2 0 0 2	4 4 0 0 0 0 0 0 0 0 0 0 0 0 0	17	0.92 <b>0.92</b> <u>SCOF</u> RHIN	2 2 NOS PP	2 2 <u>1ST</u> 0 3 HINOS 15 8 0 0 58	2 2ND 4 1 ADDIT	0 0 TOT 4 4 TONAI CORNE OFFS PENALT PKs SC FOI CAUT	STAT: R KICKS SIDES Y KICK CORED ULS	<b>SH</b> RHI O <b>ISTICS</b>	0 OTS NOS PP 24 9 0 0 64	0 <u>TOT</u> 32
24	TOTALS  RECORD HOME ROAD TOTALS  RHINOS WHEN SCORING FIRST GOAL ALLOWING FIRST GOAL OUTSHOOTING OPP SHOTS TIED OUTSHOT BY OPP LEADING AT HALFTIME	4 4 <u>GP</u> 2 2	4 4 2 0 2 <b>W</b> 2 0 2 0 2 0 0 0 0	390 390 2 2 2 2 0 2 0 2 0 0	4 4 0 0 0 0 0 0 0 0 0 0 0 0 0	17	0.92 <b>0.92</b> <u>SCOF</u> RHIN	2 2 NOS PP	2 2 <u>1ST</u> 0 3 HINOS 15 8 0 0 58 8	2 2ND 4 1 ADDIT	0 0 TOT 4 4 TONAI CORNE OFFS PENALT PKs SC FOI CAUT	STAT R KICKS SIDES Y KICK CORED ULS FIONS	<b>SH</b> RHI O <b>ISTICS</b>	0 OTS NOS PP 24 9 0 0 64 5	0 <u>TOT</u> 32

DATE	OPPONENT	LOCATION	W/L/T	SCORE	ATTENDANCE
10/5/08	Puerto Rico Islanders	Juan Ramon Loubriel	$\mathbf{L}$	3-0	9,112
10/3/08	Puerto Rico Islanders	PAETEC Park	W	2-0	7,001
9/28/08	Charleston Battery	Blackbaud Stadium	$\mathbf{L}$	1-0	2,653
9/26/08	Charleston Battery	PAETEC Park	W	2-0	6,923

															CAR	DS
<u>NO</u>	NAME	POS	<u>GP</u>	<u>GS</u>	<u>MIN</u>	<u>G</u>	<u>A</u>	<u>PTS</u>	<u>GWG</u>	<u>GFG</u>	<u> PKA</u>	<u>PKS</u>	<u>SHT</u>	<u>FLS</u>	<u>c</u>	<u>E</u>
13	BALL, John	D	2	2	180	1	0	2	1	0	0	0	2	1	0	0
4	BERTZ, Kenney	D	2	2	180	1	0	2	0	0	0	0	1	0	0	0
25	NUNES, Amaury	М	2	0	21	1	0	2	0	0	0	0	1	2	0	0
27	SHORT, Nano	М	2	2	154	0	1	1	0	0	0	0	0	1	1	0
3	VELTEN, Tim	D	2	2	180	0	1	1	0	0	0	0	1	2	0	0
11	HEINS, Ryan	М	2	0	35	0	1	1	0	0	0	0	1	4	0	0
6	FITZPATRICK, Tiger	М	2	2	171	0	0	0	0	0	0	0	1	2	0	0
5	SANCHO, Brent	D	2	2	119	0	0	0	0	0	0	0	0	5	1	1
16	EARLS, Danny	М	2	2	146	0	0	0	0	0	0	0	0	1	0	0
12	GREGOR, Andrew	М	2	1	135	0	0	0	0	0	0	0	3	0	0	0
23	McFARLANE, Errol	F	2	2	123	0	0	0	0	0	0	0	2	2	0	0
29	ATIENO, Tai	F	2	1	135	0	0	0	0	0	0	0	2	4	0	0
24	VALLOW, Scott	GK	2	2	180	0	0	0	0	0	0	0	0	0	0	0
8	KINDEL, Steve	М	1	1	90	0	0	0	0	0	0	0	0	0	0	0
2	SARKODIE, Kwame	М	1	0	26	0	0	0	0	0	0	0	1	1	0	0
	TOTALS		2	2	180	3	3	9	0	0	0	0	17	18	2	1
												SHO	שתר			
NO	GOALKEEPER	GP	GS	MIN	GA	svs	GAA	so	w	L	D	FAC		PKF	PKG	
24	VALLOW, Scott	2	2	180	5	5	2.50	0	1	1	0	<u>1 AC</u>		0	0	
24	TOTALS	2	2	180	5	5	2.50 2.50	0	1	1	0	(		0	0	
	TOTILL	-	-	100	5	3	2.50	Ū	•	•	Ū	,	,	Ū	Ū	
	RECORD	<u>GP</u>	w	L	D		<u>scoi</u>	RING	<u>15T</u>	<u>2ND</u>	TOT		<u>SH</u>	<u>ots</u>	<u>тот</u>	
	HOME	1	1	0	0		RHII	NOS	0	3	3		RHI	NOS	17	
	ROAD	1	0	1	0		O	PP	1	4	5		0	PP	26	
	TOTALS															
										ADDI	FIONAL	STATI	STICS			
	RHINOS WHEN		W	L	D			<u>R</u>	HINOS					<u>OPP</u>		
	SCORING FIRST GOAL		1	0	0				5		CORNER	R KICKS		7		
	ALLOWING FIRST GOAL		0	1	0				1		OFFS	IDES		3		
	OUTSHOOTING OPP		1	0	0				0	1	PENALT	Y KICKS		0		
	SHOTS TIED		0	0	0				0		PKs SC	ORED		0		
	OUTSHOT BY OPP		0	1	0				18		FOL	JLS		26		
	LEADING AT HALFTIME		0	0	0				2		CAUT	IONS		2		
	TIED AT HALFTIME		1	0	0				1		EJECT	IONS		0		
	TRAILING AT HALFTIME		0	1	0											

DATE	OPPONENT	LOCATION	W/L/T	SCORE	ATTENDANCE
9/27/09	Puerto Rico Islanders	Juan Ramon Loubriel	L	4-1	4,232
9/24/09	Puerto Rico Islanders	Marina Auto Stadium Park	W	2-1	6,326

# **2010 POSTSEASON STATISTICS**

																CAI	RDS
NO	NAME	PO	GP	GS	MIN	<u>G</u>	A	PTS	FG	WG	OTG	PKA	PKS	SHT	FLS	<u>C</u>	E
7	HAMILTON, Anthony	F	2	2	155	1	0	2	0	0	0	0	0	3	2	0	0
23	HOXIE, Andrew	F	2	1	108	1	0	2	0	0	0	0	0	3	1	0	0
15	Sanfilippo, Frankie	D	2	2	180	0	1	1	0	0	0	0	0	0	2	0	0
4	PITCHKOLAN, Aaron	М	2	2	180	0	1	1	0	0	0	0	0	3	5	1	0
28	GREENFIELD, Jonathan	D	2	2	180	0	0	0	0	0	0	0	0	1	5	0	0
12	ROBERTS, Troy	D	2	2	180	0	0	0	0	0	0	0	0	2	2	0	0
5	MOTAGALVAN, Alfonso	Μ	2	2	180	0	0	0	0	0	0	0	0	0	4	1	0
2	BELLAMY, Tyler	D	2	2	148	0	0	0	0	0	0	0	0	0	2	0	0
18	KISSI, Isaac	F	2	1	104	0	0	0	0	0	0	0	0	2	2	0	0
13	ROSENLUND, Tyler	М	1	1	90	0	0	0	0	0	0	0	0	0	1	0	0
16	VERSAILLES, Kenold	М	1	1	80	0	0	0	0	0	0	0	0	0	0	0	0
3	WEST, Adam	D	1	1	60	0	0	0	0	0	0	0	0	0	1	0	0
8	FRANKS, Jamie	М	1	1	51	0	0	0	0	0	0	0	0	0	0	0	0
9	SPICER, Darren	F	1	0	39	0	0	0	0	0	0	0	0	0	3	1	0
6	COSTANZO, Rich	D	1	0	30	0	0	0	0	0	0	0	0	0	2	0	0
17	SHORT, Nano	М	1	0	10	0	0	0	0	0	0	0	0	0	1	0	0
20	T.J. Gore	D	1	0	10	0	0	0	0	0	0	0	0	0	0	0	0
21	FERDINAND, Max	М	1	0	4	0	0	0	0	0	0	0	0	0	1	0	1
1	KITSON, Neal	GK	2	2	180	0	0	0	0	0	0	0	0	0	0	0	0
	TOTALS		2	2	180	2	2	6	0	0	0	0	0	15	37	3	1
	NO GOALKEEPER 1 KITSON, Neal		<u>GP</u> 2	<u>GS</u> 2	<u>MIN</u> 180	<u>GA</u> 3	<u>51</u>		<u>GAA</u> 1.50	<u>so</u> 0	<u>w</u> 1	<u>L</u> 1	<u>T</u> 0	<u>ркатт</u> 0	<b>PKS</b>	<u>CR</u>	
	TOTALS		2	2	180	3			1.50	0	1	1	0	0	0		
	<u>RHINOS RECORD</u> HOME	<u>GP</u> 1	<u>w</u>	<u>L</u> 0	<u><b>T</b></u> 0	<u>SCORI</u> RHINO		<u>1st</u> 1	2 nd 1	<u>OT</u> 0	<u>PKs</u> 0	<u><b>TOT</b></u> 2	SHC	TS HINOS	<u>TOTA</u> 15	L	
	ROAD TOTAL	1 2	0 1	1 1	0 0	OPPON		2	1	0	0	3		PONENTS	15 20		
	RHINOS WHEN:	v	V-L-T							ADD	ITIONA	L STATI	STICS				
	Scoring First Goal	-	<u></u>					RHIN	OS				<u>.</u>	OPP	ONENT	'S	
	Allowing First Goal		1-1-0					7			CORNE	ER KICKS			11		
	Outshooting Opponent		1-0-0					0				FY KICKS			0		
	Shots Are Tied		0-0-0					0		PEN		CKS SCC			õ		
	Outshot by Opponent		0-1-0					37				OULS			27		
	Leading at Half-time		0-0-0					3				TIONS			4		
	Tied at Half-time		1-0-0					1				TIONS			_		
	Trailing at Half-time		0-1-0					-			-j•						
	5																

				RESUL	TS		
Date	Opponent	Score	Result	Record	GK	Goals	Attendance
10/2	at Puerto Rico	0-2	L	0-1-0	Kitson	None	n/a
10/9	vs. Puerto Rico	2-1	w	1-1-0	Kitson	Hamilton, Hoxie	4,620

														CUO.	OTOUT
NO	NAME	POS	YRS	GP	GS	MIN	G	A	PTS	SHTS	FLS	С	Е	G	ATT
7	AGUILERA, Pato	М	04-05	3	1	123	0	0	0	3	3	0	0	0	0
15	ALAMO, Ezikeil	M	97-98	2	0	73	0	0	0	1	0	0	0	0	0
11 17	ALLNUTT, Yari AMANI –DOVE,	M F	98-00, 04 02	20 4	19 4	1,588 363	7 0	0 0	14 0	32 8	40 7	2 0	0 0	0 0	0 0
11	Hamisi	г	02	4	4	303	0	0	0	0	1	0	0	0	0
3	ALOISI, Chris	D	07	1	1	90	0	0	0	0	3	1	0	0	0
30	AMBERSLEY, Mike	M	06-07	3	2	160	1	Õ	2	3	3	2	Õ	Õ	Õ
1	ANDRACKI, Billy	GK	96-03	14	14	1,211	0	0	0	0	0	1	0	0	0
11	ANTUNEZ, Daniel	М	08	1	1	63	0	0	0	0	4	0	0	0	0
3	ASHE, Tim	D	96	1	0	17	0	0	0	0	0	0	0	0	0
29	ATIENO, Tai	F	09	2	1	135	0	0	0	2	4	0	0	0	0
21 13	BAGLEY, Chris	M M	06 05-09	2 13	2 12	124 996	0 1	0 0	0 2	3 10	0 13	0 2	0 0	0 0	0 0
16	BALL, John BANKOV, Kalin	D	01-02	10	12	996 847	0	0	2 0	2	10	2 2	1	0	0
2	BELLAMY, Tyler	D	10	2	2	148	0	0	0	0	2	0	0	0	0
4	BERTZ, Kenney	D	06-09	11	11	982	1	0	2	4	11	1	0	0	0
20	BIELLO, Mauro	М	99	7	7	608	3	1	7	7	6	0	0	0	0
6	BOLANOS, Jonathan	М	05	2	1	134	0	0	0	1	1	0	0	0	0
28	BOLTON, Josh	М	07	2	1	113	0	0	0	0	3	0	0	0	0
27	BONSEU, Tenywa	D	05, 07-08	4	1	152	0	0	0	0	3	0	0	0	0
17	CARABAJAL, Mauro	F F	05	2	1	118	0	0	0	3	0	0	1	0	0
15 8	CARRIERI, Chris COMMODORE, Fred	F	04 03	2 1	2 0	152 23	0 0	0 0	0 0	5 1	3 2	0 0	0 0	0 0	0 0
6	COSTANZO, Rich	D	10	1	0	30	0	0	0	0	2	0	0	0	0
26	CRAFT, Nate	M	06-07	5	5	297	Ő	0	0	1	12	1	0	õ	0
20, 7	DALIGCON, Nate	M	97-01	27	18	1,500	3	4	10	22	26	3	1	ĩ	1
2	DaSILVA, Mauro	D	98	2	1	53	0	0	0	1	0	0	0	0	0
17	DARGOUT, Jefferson	F	2004	1	0	20	0	0	0	0	1	0	0	0	0
17	DAUDA, Fuseini	D	96-97, 01	8	5	587	0	0	0	3	10	4	0	0	0
11	DEBRAH, Kofi	F	96	3	0	55	0	0	0	1	2	3	0	0	1
13 7	DELGADO, Noah DELICÂTE, Matthew	F F	04 06-08	2 9	2 8	155 668	0 2	0 0	0 4	1 9	2 9	0 0	0 0	0 0	0 0
3	DEMMIN, Craig	r D	98-00, 02-04	23	23	2,112	1	0	4 2	9 8	9 25	0	0	0	0
11	DIALLO, Hamed	F	07	20	1	122	Ō	0	0	3	2	0	Ő	õ	0
24	DIETRICH, Kirk	F	98-99	3	0	14	Õ	Ō	0	0	0	Ō	Ō	Õ	0 0
16	EARLS, Danny	М	08-09	6	6	536	0	1	1	2	6	1	0	0	0
8	EDOZIEN, Connally	F	06	1	0	32	0	0	0	0	1	0	0	0	0
21	FERDINAND, Max	М	10	1	0	4	0	0	0	0	0	0	0	0	0
6	FITZPATRICK, Tiger	M	08-09	6	6	561	0	0	0	2	11	1	0	0	0
8	FRANKS, Jamie	M	10	1 6	1 6	51	0	0	0	0	0	0	0	0	0 0
24 23	FULLER, Ian GBEKE, Charles	F F	03-04 06	6 3	6 0	384 77	0 0	0	0	6 2	11 3	2 2	1 0	0 0	0
22	GERVAIS, Gabriel	D	00-01	1	0	2	0	0	0	0	0	0	0	0	0
30	GIBSON, Neathan	F	01	5	5	384	3	Õ	6	12	13	Õ	Õ	õ	Õ
18	GLENN, Jimmy	F	97-00	9	8	594	2	5	9	21	9	2	0	0	0
28	GREENFIELD,	D	10	2	2	180	0	0	0	1	5	0	0	0	0
	Jonathan			_	-		-	-	~	_	-	_	~	-	_
12	GREGOR, Andrew	M	08-09	5	3	321	1	0	2	5	2	1	0	0	0
20 7	GORE, T.J. GUPPY, Steve	M M	10 08	1 3	0 1	10 128	0 1	0 0	0 2	0 1	0 1	0 0	0 0	0 0	0 0
7 7	GUPP1, Steve GUTIERREZ, Henry	M M	96-97	3	4	360	0	1	2	6	12	0	0	0	0
7	Hamilton, Anthony	F	10	2	2	155	1	0	2	3	2	0	0	0	0
27	HARDY, Tim	D	98-00	20	13	1,271	0	1	1	3	20	6	Ő	Õ	Ő
30	HARRISON, Chase	GK	07	1	0	45	0	0	0	0	0	0	0	0	0
12	HAYES, David	М	03	4	4	305	0	0	0	4	5	0	0	0	0
25	HEINS, Ryan	D	08-09	5	1	200	0	1	1	2	6	0	0	0	0
9	HOLMES, Jamie	F	07	1	0	13	0	0	0	0	1	0	0	0	0
3	HOUSER, Nate	D	97	1	1	105	0	0	0	1	2	1	0	0	1
9 23	HOWES, Greg HOXIE, Andrew	F F	05-06 10	5 2	5 1	395 108	1	0 0	2 2	10 3	13 1	1 0	0 0	0 0	0 0
23 14	INNEH, Ernest	F	00	4	1	73	0	0	0	1	0	0	0	0	0
1	JOHNSON, Soren	GK	2004	0	0	0	Ő	Ő	0	Ō	0	Ő	Ő	õ	0
9	KELLY, Danny	M	96	2	2	129	Ō	Ō	0	0	2	0	0	Ō	0
16	KENNEL, Chris	D	96-97	2	2	238	0	0	0	1	3	0	0	0	1
8	KINDEL, Steve	М	1	1	90	0	0	0	0	0	0	0	0	0	0
					14	46									

		Dee	<b>T PP A</b>	~~	<b>.</b>		~	-	DEA			~	-	~	
<b>NO</b> 12	NAME KIRMSE Miko	POS D	YRS 97-01	GP 21	GS	<b>MIN</b> 640	<b>G</b> 1	<b>А</b> З	<b>PTS</b> 5	<b>SHT</b> 15	<b>FLS</b> 15	<b>C</b> 4	<b>E</b> 0	<b>G</b> 0	<b>ATT</b> 0
12	KIRMSE, Mike KISSI, Issac	D F	97-01 10	21	4 1	640 104	0	3	5 0	15 2	15 2	4 0	0	0	0
1	KITSON, Neal	GK	10	2	2	180	Ő	õ	Ő	0	0	õ	õ	0	0
27	KOETTERS, Kevin	D	97	2	2	150	Ō	Õ	0	2	5	1	Õ	Õ	1
4	KREAMALMEYER,	М	08	4	3	345	0	0	0	7	5	0	0	0	0
	Luke														
5	LAVRYNENKO, Yuri	м	02-03	6	4	432	0	1	1	0	16	3	0	0	0
2	LEWIS, Ricky	D	06	1	0	20	0	0	0	0	0	0	0	0	0
18	LINES, Aaran	М	06-07	4	4	136	0	0	0	5	6	1	0	0	0
23	LOERA, Alfonso	D	07	2	2	180	0	1	1	3	5	0	0	0	0
9 23	LOWE, Onandi McFARLANE, Errol	F F	00 2	5 2	3 1	318 0	3 0	2 0	8 0	13 0	13 0	3 0	0 2	0 2	0 0
35	MARCINA, Alen	F	08	2	1	60	0	0	0	0	0	0	0	0	0
21	MARINARO, Hector	M	96	4	4	328	Ő	õ	Ő	14	2	1	õ	ŏ	0
35	MARTINEZ, Rey	M	05-07	7	3	329	0	0	0	4	7	1	0	0	0
10	McKAY, Yogi	м	96-98	12	12	1,032	0	3	3	9	21	2	0	0	1
6	MENDES, Carlos	D	03-04	6	5	495	0	0	0	0	4	0	0	0	0
10	MENYONGAR, Johnny	Μ	06-09	9	9	807	1	1	3	9	8	1	0	0	0
21	MERCIK, Joe	D	97-99	5	0	22	0	0	0	0	0	0	0	0	0
19	MILLER, Doug	F	96-99, 03-05	24	18	1674	8	1	17	18	17	4	0	2	4
4	MINOTT, Leon	D	96-97	6	4	412	0	0	0	2	0	0	0	0	0
9,11 10	MITCHELL, Jamel MLADENOV, Stoian	F M	01, 03 01-03, 05	6 15	0 14	101 1,259	0 4	0 3	0 11	3 35	0 21	0 0	0 0	0 0	0 0
5	MOTAGALVAN,	M	10	2	2	1,259	4 0	0	0	0	4	1	0	0	0
Ŭ	Alfonso	141	10	4		100	0	0	0	Ū	т	1	U	0	Ŭ
15	NASH, Martin	м	00-02	14	14	1,084	1	6	8	24	12	4	0	0	0
8	NOVAK, Kevin	D	07	1	0	18	0	0	0	0	1	0	0	0	0
25	NUNES, Amaury	М	09	2	0	21	1	0	2	1	2	0	0	0	0
20, 17	PALGUTA, Scott	D	05-08	10	10	882	0	1	1	2	11	2	0	0	0
12	PERRY, Jason	D	05-07	4	2	162	0	0	0	2	6	1	0	0	0
16	PILARSKI, Ian	M	04	1	0	12	0	0	0	0	0	0	0	0	0
4	PITCHKOLAN, Aaron	M	10	2	2	180	0	1	1	3	5	1	0	0	0
2 6	RESTREPO, Andrew RIVAS, Rene	D D	99-01 96-97	13 3	10 3	911 270	0 2	0 0	0 4	2 4	8 11	1 1	0 0	0 0	0 0
12	ROBERTS, Troy	D	10	2	2	180	0	0	4 0	4 2	2	0	0	0	0
42	RUEDA, Kevin	GK	00	1	0	8	0	õ	0	0	0	õ	õ	0	0
13	ROSENLUND, Tyler	M	10	1	1	90	Ō	Õ	Õ	0	1	Õ	Õ	Õ	0
5	SANCHO, Brent	D	09	2	2	119	0	0	0	0	5	1	1	0	0
15	SANFILIPPO, Frankie	D	05-06, 10	6	5	495	0	1	1	0	5	1	0	0	0
2	SARKODIE, Kwame	Μ	09	1	0	26	0	0	0	1	1	0	0	0	0
4	SCHWEITZER, Scott	D	98-03, 05	29	29	2,487	1	2	4	8	32	4	1	1	1
20	SEBRANGO, Eduardo	F	00	2	0	44	0	0	0	0	0	0	0	0	0
9, 11 26	SEDGEWICK, Bill SEMEDO, Carlos	D D	99-05 04	28 1	28 1	2,480 90	1 0	2 0	4 0	28 0	55 3	5 0	0 0	0 0	0 0
20	SEVERS, Chad	F	04	1	0	90 4	0	0	0	0	0	0	0	0	0
27, 17	SHORT, Nano	M	09-10	3	2	164	0	1	1	0	1	2	õ	0	0
9	SIMMONDS, Greg	F	02	2	0	55	Ō	0	Ō	1	0	0	Õ	Õ	0
18	SMITH, Ross	D	08	4	4	390	0	0	0	4	8	2	0	0	0
5, 14	SMOTRICH, Yurij	D	96-97	2	2	180	0	0	0	0	3	0	0	0	0
9	SPICER, Darren	М	10	1	0	39	0	0	0	0	2	1	0	0	0
25	STEBBINS, Dan	F	00,02	6	6	505	4	0	8	10	16	1	0	0	0
22	STEELE, Jonny	M	06	2	0	33	0	0	0	2	0	0	0	0	0
23	STEENKAMP, Lenin	M	96-05	32	30	2,799	5	5	15	58	41	3	0 0	0	0
22 7	STUART, Darrell SUAREZ, Temoc	F M	96-97 02-03	1 7	0 1	2 193	0 0	0 1	0 1	0 2	0 3	0 0	0	0 0	0 0
20	TANNER, Jimmy	F	01-02	8	0	133	1	1	3	3	9	0	0	0	0
8	TANNER, Tommy	M	96-02	21	14	939	1	2	4	7	20	5	õ	0	0
26	TILLEY, Darren	F	98-00	14	14	1,242	10	6	26	39	34	2	Õ	1	1
10	TROUT, Ryan	M	04	2	0	58	0	õ	0	1	1	ō	Õ	0	Ō
8	TSAKIRIS, Shaun	М	04	1	1	59	0	0	0	1	2	0	0	0	0
24	VALLOW, Scott	GK	00-02, 05-09	23	23	2,065	0	0	0	0	1	4	0	0	0
3	VELTEN, Tim	D	09	2	2	180	0	1	1	1	2	0	0	0	0
16	VERSAILLES, Kenold	M	10	1	1	80	0	0	0	0	0	0	0	0	0
14, 5	VILLAGRA, Gustavo	M	96-97	5	5 26	377	1	0	2	3	27	1	1	0	0
6	WALTON, Mali	D	97-02	30		2,390	1	0	2	4	34	3	0	2	2
					14	47									

NO	NAME	POS	YRS	GP	GS	MIN	G	A	PTS	SHT	FLS	С	Е	G	ATT
3	WEST, Adam	D	10	1	1	60	0	0	0	0	1	0	0	0	0
25	WILSON, John	D	2004	2	2	180	0	0	0	0	4	0	0	0	0
21	WILSON, Kirk	F	01-05	17	17	1,318	0	1	1	23	35	4	0	0	0
12	WOOLFOLK, Corey	F	04	2	1	81	0	0	0	1	1	0	0	0	0
17	WRIGHT, David	D	04	2	1	89	0	0	0	0	3	0	0	0	0
12	YOUNG, Paul	F	96,99	7	3	154	0	0	0	4	5	0	0	0	0
22	ZAGAR, Theo	GK	04	2	2	180	0	0	0	0	0	0	0	0	0
58	ZAVALA, Carlos	D	98-02	25	8	853	1	2	4	13	9	2	0	1	1

												SHOO	TOUI	7	
NO	NAME	GP/GS	YRS	SVS	GA	MIN	GAA	SO	W	L	Т	SVS	G	w	L
1	ANDRACKI, Billy	14/14	96-03	48	13	1,211	0.96	4	5	6	2	3	7	0	2
30	HARRISON, Chase	1/0	07	1	0	45	0.00	0	0	0	1	0	0	0	0
1	KITSON, Neal	2/2	10	6	3	180	1.50	0	1	1	0	0	0	0	0
25	ONSTAD, Pat	15/15	98-99, 01-	47	12	1,395	0.77	6	10	2	3	2	2	1	0
			02												
0	THOMPSON, Rett	1/0	96-99	4	2	79	2.28	0	0	1	0	0	0	0	0
24	VALLOW, Scott	23/23	00-02, 05-	69	25	2,065	0.96	10	13	6	3	0	0	0	0
			09												
22	ZAGAR, Theo	2/2	04	5	2	180	1.00	0	0	2	0	0	0	0	0

RECORD	GP	W	L	Т	SOW	SOL	SCORING	1 st	2 nd	ОТ	TOT
Rhinos	56	29	19	9	1	3	Rhinos	33	44	0	77
Opponents	56	19	29	9	3	1	Opponents	21	37	0	58

SHOTS	
	TOTAL
Rhinos	641
Opponents	549

RHINOS WHEN:	W-L-T		ADDITIONAL STATISTICS	
Scoring First Goal	25-2-1	RHINOS		OPPONENT
Allowing First Goal	4-15-3			
5		258	CORNER KICKS	261
<b>Outshooting Opponent</b>	26-7-5	153	OFFSIDES	115
Shots are Tied	0-0-0	4	PENALTY KICKS	1
<b>Outshot by Opponent</b>	3-11-3	4	PENALTY KICKS SCORED	1
Leading at Halftime	16-2-1	923	FOULS	838
Tied at Halftime	12-9-4	124	CAUTIONS	97
<b>Trailing at Halftime</b>	1-9-1	10	EJECTIONS	13

								SHOOTO	UT/PK REC	ORD	
TEAM	GP	HOME	ROAD	TOTAL	GF	GA	HOME	ROAD	TOTAL	GF	GA
Atlanta Silverbacks	2	0-0-1	0-1-0	0-1-1	2	3	0-0	0-0	0-0	0	0
Charleston Battery	9	4-0-1	1-2-1	5-2-2	9	2	0-0	0-0	0-0	0	0
Hershey Wildcats	7	5-0-0	1-1-0	6-1-0	15	6	0-0	0-0	0-0	0	0
Lehigh Valley Steam	1	1-0-0	0-0-0	1-0-0	2	1	0-0	0-0	0-0	0	0
Long Island Rough	2	0-1-0	0-1-0	0-2-0	1	1	0-1	0-1	0-2	4	7
Riders											
Milwaukee Rampage	2	1-0-0	1-0-0	2-0-0	4	2	0-0	0-0	0-0	0	0
Minnesota Thunder	3	2-0-0	0-1-0	2-1-0	7	4	0-0	0-0	0-0	0	0
Montreal Impact	11	3-2-0	3-1-2	6-3-2	14	12	0-0	1-0	1-0	3	2
Pittsburgh Riverhounds	5	3-0-0	0-2-0	3-2-0	12	5	0-0	0-0	0-0	0	0
Puerto Rico Islanders	6	3-0-0	0-3-0	3-3-0	7	11	0-0	0-0	0-0	0	0
<b>Richmond Kickers</b>	4	0-0-2	0-1-1	0-1-3	3	5	0-1	0-0	0-1	8	9
Seattle Sounders	1	0-0-0	0-1-0	0-1-0	2	1	0	0	0	0	0
Toronto Lynx	2	1-0-0	0-0-1	1-0-1	2	1	0	0	0	0	0
Vancouver Whitecaps	1	0-1-0	0-0-0	0-1-0	0	3	0	0	0	0	0
TOTAL	56	23-4-4	6-14-5	29-18-9	77	58	0-2	1-1	1-3	15	18

* - Indicates penalty kicks and not a shootout

	USL FIRS	T DIVISION / A-LEAGUE PLAYOFF	RESULTS		
DATE	OPPONENT	LOCATION	W/L/T	SCORE	ATTENDANCE
10/9/10	Puerto Rico Islanders	Marina Auto Stadium	W	2-1	4,620
10/2/10	Puerto Rico Islanders	Juan Ramon Loubriel	Г	2-0	n/a
9/27/09	Puerto Rico Islanders	Juan Ramon Loubriel	Г	4-1	4,232
9/24/09	Puerto Rico Islanders	Marina Auto Stadium	w	2-1	6,326
10/5/08	Puerto Rico Islanders	Juan Ramon Loubriel	L	3-0	9,112
10/3/08	Puerto Rico Islanders	PAETEC Park	w	2-0	7,001
9/28/08	Charleston Battery	Blackbaud Stadium	$\mathbf{L}$	1-0	2,653
9/26/08	Charleston Battery	PAETEC Park	w	2-0	6,923
9/16/07	Atlanta Silverbacks	PAETEC Park	Т	1-1	4,294
9/14/07	Atlanta Silverbacks	RE/MAX Greater Atlanta	L	2-1	1,482
		Stadium			
*9/30/06	Vancouver Whitecaps	PAETEC Park	L	3-0	9,547
9/24/06	Charleston Battery	Blackbaud Stadium	Т	0-0	2,121
9/22/06	Charleston Battery	PAETEC Park	W	1-0	9,038
9/25/05	Richmond Kickers	Frontier Field	Т	1-1	6,195
9/23/05	Richmond Kickers Montreal Impact	University of Richmond Stadium Claude Robillard Stadium	L L	1-3 0-1	2.672
9/5/04		Frontier Field	ь	0-1	10,281
9/3/04	Montreal Impact	Blackbaud Stadium	ь	0-1	7,124
9/14/03 9/12/03	Charleston Battery Charleston Battery	Frontier Field	ц Т	0-1	2,571 10,071
9/12/03 9/7/03	Montreal Impact	Claude Robillard Stadium	T	0-0	8,455
9/5/03	Montreal Impact	Frontier Field	w	2-1	8,339
9/21/02	Richmond Kickers	Frontier Field	L (SO)	0-0 (8-9 pk)	10,148
9/19/02	Richmond Kickers	Sports Backers Stadium	ц (SO) Т	1-1	3,327
9/14/02	Montreal Impact	Frontier Field	w	1-1	10,367
9/12/02	Montreal Impact	Claude Robillard Stadium	T	0-0	6,354
*10/13/01	Hershey Wildcats	Frontier Field	w	2-0	13,692
10/6/01	Milwaukee Rampage	Frontier Field	w	1-0	6,817
10/4/01	Milwaukee Rampage	Milwaukee County Sports	w	3-2	721
		Complex		• -	
9/29/01	Pittsburgh Riverhounds	Frontier Field	w	3-0	8,102
9/26/01	Pittsburgh Riverhounds	Bethel Park Stadium	L	1-2	1,073
*9/30/00	Minnesota Thunder	Frontier Field	w	3-1	14,276
9/24/00	Toronto Lynx	Frontier Field	w	1-0	8,058
9/22/00	Toronto Lynx	Varsity Stadium	Т	1-1	2,811
9/16/00	Charleston Battery	Blackbaud Stadium	w	1-0	2,806
9/15/00	Charleston Battery	Frontier Field	w	2-0	7,531
9/9/00	Hershey Wildcats	Frontier Field	w	4-2	10,456
*10/16/99	Minnesota Thunder	National Sports Center	L	1-2	9,987
10/11/99	Hershey Wildcats	Frontier Field	W	3-1	7,753
10/9/99	Hershey Wildcats	Frontier Field	W	1-0	9,024
10/3/99	Hershey Wildcats	Hershey Park Stadium	L	1-2	1,749
9/28/99	Pittsburgh Riverhounds	Frontier Field	W	2-0	6,541
9/25/99	Pittsburgh Riverhounds	Bethel Park Stadium	L 	0-1	4,115
9/18/99	Pittsburgh Riverhounds	Frontier Field	W	6-2	9,127
9/10/99	Lehigh Valley Steam	Frontier Field	W	2-1	8,437
*10/17/98	Minnesota Thunder	Frontier Field	W	3-1	13,772
10/3/98	Hershey Wildcats	Hershey Park Stadium	W	1-0	1,847
9/26/98	Hershey Wildcats	Frontier Field	W	3-1	8,121
9/23/98	Montreal Impact	Frontier Field	W W (SO)	4-1	7,529
9/19/98	Montreal Impact	Claude Robillard Stadium	W (SO) W	2-2	4,360
9/12/98 9/6/97	Charleston Battery Long Island Rough Riders	Frontier Field		3-0	9,673
9/6/91 9/3/97	5 5	Hofstra University Frontier Field	L (SO) L (SO)	1-1 0-0	4,361 5,150
9/3/91 *10/5/96	Long Island Rough Riders Seattle Sounders	Memorial Stadium	L (SO) L	0-0 2-0	5,150
*10/5/96 9/25/96	Montreal Impact	Claude Robillard Stadium	W	2-0 2-1	7,459 3,137
9/25/96 9/21/96	Montreal Impact	Frontier Field	vv L	0-3	14,809
9/19/96	Montreal Impact	Claude Robillard Stadium	W	3-2	3,691
3/13/30	montear impact	Claude Robinard Siddiulli	vv	0-2	0,091

* - A-League/USL-1 Championship

RANK	GAMES PLAYED		RANK	GAMES STARTED		RANK	MINUTES PLAYED	
1	Lenin Steenkamp	31	1	Lenin Steenkamp	29	1	Lenin Steenkamp	2,709
2	Mali Walton	30	2	Scott Schweitzer	28	2	Mali Walton	2,390
3	Scott Schweitzer	28	3	Bill Sedgewick	27	3	Bill Sedgewick	2,435
4	Nate Daligcon	27	4	Mali Walton	26	4	Scott Schweitzer	2,397
	Bill Sedgewick	27	5	Scott Vallow	23	5	Scott Vallow	2,065
6	Carlos Zavala	25	6	Craig Demmin	22	6	Craig Demmin	2,022
7	Doug Miller	24	7	Billy Andracki	19	7	Yari Allnutt	1,588
8	Scott Vallow	23	8	Nate Daligcon	18	8	Nate Daligcon	1,500
9	Craig Demmin	22		Doug Miller	18	9	Doug Miller	1,674
10	Mike Kirmse	21	10	Martin Nash	14	10	Tim Hardy	1,271
	Tommy Tanner	21		Tommy Tanner	14			
	Scott Vallow	21		Darren Tilley	14			
				Stoian Mladenov	14			
RANK	POINTS		RANK	GOALS		RANK	ASSISTS	
1	Darren Tilley	26	1	Darren Tilley	10	1	Darren Tilley	6
2	Doug Miller	17	2	Doug Miller	8		Martin Nash	6
3	Lenin Steenkamp	15	3	Yari Allnutt	7	3	Lenin Steenkamp	5
4	Yari Allnutt	14	4	Lenin Steenkamp	5		Jimmy Glenn	5
5	Stoian Mladenov	11	5	Dan Stebbins	4	5	Nate Daligcon	4
6	Nate Daligcon	10		Stoian Mladenov	4	6	Mike Kirmse	3
7	Jimmy Glenn	9	7	Mauro Biello	3		Yogi McKay	3
8	Dan Stebbins	8		Onandi Lowe	3	8	Stoian Mladenov	3
	Onandi Lowe	8		Nate Daligcon	3	9	Tommy Tanner	2
	Martin Nash	8		Neathan Gibson	3		Onandi Lowe	2
							Scott Schweitzer	2
							Carlos Zavala	2
							Pill Sodgowigh	2
							Bill Sedgewick	4
RANK	SHOTS		RANK	FOULS		RANK	SHOOTOUT GOALS	4
1	Lenin Steenkamp	57	1	Bill Sedgewick	54	1	SHOOTOUT GOALS Mali Walton	2
-		57 39			54 40		SHOOTOUT GOALS	
1	Lenin Steenkamp	-	1	Bill Sedgewick	-	1	SHOOTOUT GOALS Mali Walton	2
1 2	Lenin Steenkamp Darren Tilley	39	1	Bill Sedgewick Lenin Steenkamp	40	1	SHOOTOUT GOALS Mali Walton Nate Daligcon	2 1
1 2 3	Lenin Steenkamp Darren Tilley Doug Miller	39 38	1 2	Bill Sedgewick Lenin Steenkamp Yari Allnutt	40 40	1	SHOOTOUT GOALS Mali Walton Nate Daligcon Mike Kirmse	2 1 1
1 2 3 4	Lenin Steenkamp Darren Tilley Doug Miller Stoian Mladenov	39 38 35	1 2	Bill Sedgewick Lenin Steenkamp Yari Allnutt Mali Walton	40 40 34	1	SHOOTOUT GOALS Mali Walton Nate Daligcon Mike Kirmse Scott Schweitzer	2 1 1 1
1 2 3 4 5	Lenin Steenkamp Darren Tilley Doug Miller Stoian Mladenov Yari Allnutt	39 38 35 31	1 2 4	Bill Sedgewick Lenin Steenkamp Yari Allnutt Mali Walton Darren Tilley	40 40 34 34	1	SHOOTOUT GOALS Mali Walton Nate Daligcon Mike Kirmse Scott Schweitzer Darren Tilley	2 1 1 1 1
1 2 3 4 5 6	Lenin Steenkamp Darren Tilley Doug Miller Stoian Mladenov Yari Allnutt Bill Sedgewick	39 38 35 31 27	1 2 4 6	Bill Sedgewick Lenin Steenkamp Yari Allnutt Mali Walton Darren Tilley Scott Schweitzer	40 40 34 34 29	1	SHOOTOUT GOALS Mali Walton Nate Daligcon Mike Kirmse Scott Schweitzer Darren Tilley Carlos Zavala	2 1 1 1 1 1
1 2 3 4 5 6 7	Lenin Steenkamp Darren Tilley Doug Miller Stoian Mladenov Yari Allnutt Bill Sedgewick Martin Nash	39 38 35 31 27 24	1 2 4 6 7	Bill Sedgewick Lenin Steenkamp Yari Allnutt Mali Walton Darren Tilley Scott Schweitzer Gustavo Villagra	40 40 34 34 29 27	1	SHOOTOUT GOALS Mali Walton Nate Daligcon Mike Kirmse Scott Schweitzer Darren Tilley Carlos Zavala	2 1 1 1 1 1
1 2 3 4 5 6 7 8	Lenin Steenkamp Darren Tilley Doug Miller Stoian Mladenov Yari Allnutt Bill Sedgewick Martin Nash Kirk Wilson	39 38 35 31 27 24 23	1 2 4 6 7 8	Bill Sedgewick Lenin Steenkamp Yari Allnutt Mali Walton Darren Tilley Scott Schweitzer Gustavo Villagra Nate Daligcon	40 40 34 34 29 27 26	1	SHOOTOUT GOALS Mali Walton Nate Daligcon Mike Kirmse Scott Schweitzer Darren Tilley Carlos Zavala	2 1 1 1 1 1
1 2 3 4 5 6 7 8 9	Lenin Steenkamp Darren Tilley Doug Miller Stoian Mladenov Yari Allnutt Bill Sedgewick Martin Nash Kirk Wilson Nate Daligcon Jimmy Glenn	39 38 35 31 27 24 23 22	1 2 4 6 7 8 9	Bill Sedgewick Lenin Steenkamp Yari Allnutt Mali Walton Darren Tilley Scott Schweitzer Gustavo Villagra Nate Daligcon Craig Demmin Stoian Mladenov	40 40 34 34 29 27 26 25	1	SHOOTOUT GOALS Mali Walton Nate Daligcon Mike Kirmse Scott Schweitzer Darren Tilley Carlos Zavala Doug Miller	2 1 1 1 1 1
1 2 3 4 5 6 7 8 9	Lenin Steenkamp Darren Tilley Doug Miller Stoian Mladenov Yari Allnutt Bill Sedgewick Martin Nash Kirk Wilson Nate Daligcon	39 38 35 31 27 24 23 22	1 2 4 6 7 8 9	Bill Sedgewick Lenin Steenkamp Yari Allnutt Mali Walton Darren Tilley Scott Schweitzer Gustavo Villagra Nate Daligcon Craig Demmin	40 40 34 34 29 27 26 25	1	SHOOTOUT GOALS Mali Walton Nate Daligcon Mike Kirmse Scott Schweitzer Darren Tilley Carlos Zavala	2 1 1 1 1 1
1 2 3 4 5 6 7 8 9 10	Lenin Steenkamp Darren Tilley Doug Miller Stoian Mladenov Yari Allnutt Bill Sedgewick Martin Nash Kirk Wilson Nate Daligcon Jimmy Glenn	39 38 35 31 27 24 23 22	1 2 4 6 7 8 9 10	Bill Sedgewick Lenin Steenkamp Yari Allnutt Mali Walton Darren Tilley Scott Schweitzer Gustavo Villagra Nate Daligcon Craig Demmin Stoian Mladenov	40 40 34 34 29 27 26 25	1 2	SHOOTOUT GOALS Mali Walton Nate Daligcon Mike Kirmse Scott Schweitzer Darren Tilley Carlos Zavala Doug Miller	2 1 1 1 1 1
1 2 3 4 5 6 7 8 9 10 <b>RANK</b>	Lenin Steenkamp Darren Tilley Doug Miller Stoian Mladenov Yari Allnutt Bill Sedgewick Martin Nash Kirk Wilson Nate Daligcon Jimmy Glenn <b>GOALKEEPER</b> WINS	39 38 35 31 27 24 23 22 21	1 2 4 6 7 8 9 10 <b>RANK</b>	Bill Sedgewick Lenin Steenkamp Yari Allnutt Mali Walton Darren Tilley Scott Schweitzer Gustavo Villagra Nate Daligcon Craig Demmin Stoian Mladenov GOALKEEPER SAVES	40 40 34 34 29 27 26 25 21	1 2 <b>RANK</b>	SHOOTOUT GOALS Mali Walton Nate Daligcon Mike Kirmse Scott Schweitzer Darren Tilley Carlos Zavala Doug Miller GOALKEEPER SHUTOUTS	2 1 1 1 1 1 1
1 2 3 4 5 6 7 8 9 10 <b>RANK</b>	Lenin Steenkamp Darren Tilley Doug Miller Stoian Mladenov Yari Allnutt Bill Sedgewick Martin Nash Kirk Wilson Nate Daligcon Jimmy Glenn <b>GOALKEEPER</b> WINS Scott Vallow Pat Onstad	39 38 35 31 27 24 23 22 21	1 2 4 6 7 8 9 10 <b>RANK</b> 1 2	Bill Sedgewick Lenin Steenkamp Yari Allnutt Mali Walton Darren Tilley Scott Schweitzer Gustavo Villagra Nate Daligcon Craig Demmin Stoian Mladenov GOALKEEPER SAVES Scott Vallow	40 40 34 34 29 27 26 25 21	1 2 <b>RANK</b> 1	SHOOTOUT GOALS Mali Walton Nate Daligcon Mike Kirmse Scott Schweitzer Darren Tilley Carlos Zavala Doug Miller BOGALKEEPER SHUTOUTS Scott Vallow Pat Onstad	2 1 1 1 1 1 1
1 2 3 4 5 6 7 8 9 10 <b>RANK</b>	Lenin Steenkamp Darren Tilley Doug Miller Stoian Mladenov Yari Allnutt Bill Sedgewick Martin Nash Kirk Wilson Nate Daligcon Jimmy Glenn <b>GOALKEEPER</b> WINS Scott Vallow	39 38 35 31 27 24 23 22 21 13 13 10	1 2 4 6 7 8 9 10 <b>RANK</b> 1	Bill Sedgewick Lenin Steenkamp Yari Allnutt Mali Walton Darren Tilley Scott Schweitzer Gustavo Villagra Nate Daligcon Craig Demmin Stoian Mladenov GOALKEEPER SAVES Scott Vallow Billy Andracki	40 40 34 34 29 27 26 25 21 69 48	1 2 <b>RANK</b> 1 2	SHOOTOUT GOALS Mali Walton Nate Daligcon Mike Kirmse Scott Schweitzer Darren Tilley Carlos Zavala Doug Miller BOGALKEEPER SHUTOUTS Scott Vallow	2 1 1 1 1 1 1 1 1 1 1 1 0 6
1 2 3 4 5 6 7 8 9 10 <b>RANK</b>	Lenin Steenkamp Darren Tilley Doug Miller Stoian Mladenov Yari Allnutt Bill Sedgewick Martin Nash Kirk Wilson Nate Daligcon Jimmy Glenn <b>GOALKEEPER</b> WINS Scott Vallow Pat Onstad Billy Andracki	39 38 35 31 27 24 23 22 21 13 13 10	1 2 4 6 7 8 9 10 <b>RANK</b> 1 2 3	Bill Sedgewick Lenin Steenkamp Yari Allnutt Mali Walton Darren Tilley Scott Schweitzer Gustavo Villagra Nate Daligcon Craig Demmin Stoian Mladenov GOALKEEPER SAVES Scott Vallow Billy Andracki Pat Onstad Neal Kitson	40 40 34 34 29 27 26 25 21 69 48 47	1 2 <b>RANK</b> 1 2	SHOOTOUT GOALS Mali Walton Nate Daligcon Mike Kirmse Scott Schweitzer Darren Tilley Carlos Zavala Doug Miller BOGALKEEPER SHUTOUTS Scott Vallow Pat Onstad	2 1 1 1 1 1 1 1 1 1 1 1 0 6
1 2 3 4 5 6 7 8 9 10 <b>RANK</b> <b>RANK</b>	Lenin Steenkamp Darren Tilley Doug Miller Stoian Mladenov Yari Allnutt Bill Sedgewick Martin Nash Kirk Wilson Nate Daligcon Jimmy Glenn GOALKEEPER WINS Scott Vallow Pat Onstad Billy Andracki GOALS AGAINST AVERAGE *	39 38 35 31 27 24 23 22 21 13 10 5	1 2 4 6 7 8 9 10 <b>RANK</b> 1 2 3 4 <b>RANK</b>	Bill Sedgewick Lenin Steenkamp Yari Allnutt Mali Walton Darren Tilley Scott Schweitzer Gustavo Villagra Nate Daligcon Craig Demmin Stoian Mladenov GOALKEEPER SAVES Scott Vallow Billy Andracki Pat Onstad Neal Kitson GOALKEEPER TIES	40 40 34 34 29 27 26 25 21 69 48 47 6	1 2 <b>RANK</b> 1 2	SHOOTOUT GOALS Mali Walton Nate Daligcon Mike Kirmse Scott Schweitzer Darren Tilley Carlos Zavala Doug Miller BOGALKEEPER SHUTOUTS Scott Vallow Pat Onstad	2 1 1 1 1 1 1 1 1 1 1 1 0 6
1 2 3 4 5 6 7 8 9 10 <b>RANK</b> 1 3 <b>RANK</b> 1 1	Lenin Steenkamp Darren Tilley Doug Miller Stoian Mladenov Yari Allnutt Bill Sedgewick Martin Nash Kirk Wilson Nate Daligcon Jimmy Glenn GOALKEEPER WINS Scott Vallow Pat Onstad Billy Andracki GOALS AGAINST AVERAGE * Pat Onstad	39 38 35 31 27 24 23 22 21 13 10 5	1 2 4 6 7 8 9 10 <b>RANK</b> 1 2 3 4 <b>RANK</b> 1 1	Bill Sedgewick Lenin Steenkamp Yari Allnutt Mali Walton Darren Tilley Scott Schweitzer Gustavo Villagra Nate Daligcon Craig Demmin Stoian Mladenov GOALKEEPER SAVES Scott Vallow Billy Andracki Pat Onstad Neal Kitson GOALKEEPER TIES Pat Onstad	40 40 34 34 29 27 26 25 21 69 48 47 6	1 2 <b>RANK</b> 1 2	SHOOTOUT GOALS Mali Walton Nate Daligcon Mike Kirmse Scott Schweitzer Darren Tilley Carlos Zavala Doug Miller BOGALKEEPER SHUTOUTS Scott Vallow Pat Onstad	2 1 1 1 1 1 1 1 1 1 1 1 0 6
1 2 3 4 5 6 7 8 9 10 <b>RANK</b> <b>RANK</b>	Lenin Steenkamp Darren Tilley Doug Miller Stoian Mladenov Yari Allnutt Bill Sedgewick Martin Nash Kirk Wilson Nate Daligcon Jimmy Glenn GOALKEEPER WINS Scott Vallow Pat Onstad Billy Andracki GOALS AGAINST AVERAGE *	39 38 35 31 27 24 23 22 21 13 10 5	1 2 4 6 7 8 9 10 <b>RANK</b> 1 2 3 4 <b>RANK</b>	Bill Sedgewick Lenin Steenkamp Yari Allnutt Mali Walton Darren Tilley Scott Schweitzer Gustavo Villagra Nate Daligcon Craig Demmin Stoian Mladenov GOALKEEPER SAVES Scott Vallow Billy Andracki Pat Onstad Neal Kitson GOALKEEPER TIES	40 40 34 34 29 27 26 25 21 69 48 47 6	1 2 <b>RANK</b> 1 2	SHOOTOUT GOALS Mali Walton Nate Daligcon Mike Kirmse Scott Schweitzer Darren Tilley Carlos Zavala Doug Miller BOGALKEEPER SHUTOUTS Scott Vallow Pat Onstad	2 1 1 1 1 1 1 1 1 1 1 1 0 6

* - Totals based on 1,000 minutes played

### **GOALS**

Most goals (game): 6, (9/18/99 vs. Pittsburgh)Most goals allowed (game): 3, 2x (9/21/96 vs. Montreal & 9/30/06 vs. Vancouver)Most goals (half): 4,  $(9/18/99 \text{ vs. Pittsburgh, }1^{\text{st}}, 9/9/00 \text{ vs. Hershey, }2^{\text{nd}})$ Most goals allowed (half): 3,  $(9/21/96 \text{ vs. Montreal, }2^{\text{nd}})$ Most goals combined (game): 8, (9/18/99 vs. Pittsburgh)Most goals combined (half): 5, (9/18/99 vs. Pittsburgh & 9/9/00 vs. Hershey)

### ASSISTS

Most assists (game): 5, (9/23/98 vs. Montreal) Most assists against (game): 3, (9/21/96 vs. Montreal) Most assists (half): 4, twice (9/23/98 vs. Montreal, 2nd, 9/9/00 vs. Hershey) Most assists against (half): 3, (9/21/96 vs. Montreal, 2nd) Most assists combined (game): 6, twice (9/18/99 vs. Pittsburgh, 9/9/00 vs. Hershey) Most assists combined (half): 5, (9/9/00 vs. Hershey)

### **SHOOTOUT**

Most SO goals (game): 3, twice (9/3/97 vs. Long Island, 9/19/98 @ Montreal) Most SO goals allowed (game): 4, (9/3/97 vs. Long Island) Most SO attempts (game): 7, (9/3/97 vs. Long Island) Most SO attempts against (game): 7, (9/3/97 vs. Long Island) Most SO goals combined (game): 7, (9/3/97 vs. Long Island) Most SO attempts combined (game): 14, (9/3/97 vs. Long Island) Most consecutive SO attempts scored: 3, (9/3/97 vs. Long Island) Most consecutive SO attempts missed: 3, (9/6/97 @ Long Island) Most consecutive SO attempts missed: 3, (9/3/97 vs. Long Island) Most consecutive SO attempts missed: 3, (9/3/97 vs. Long Island) Most consecutive SO attempts missed: 3, (9/3/97 vs. Long Island) Most consecutive SO attempts missed against: 3, (9/19/98 @ Montreal) Most consecutive games going to a SO: 2, (9/3-9/6/97 vs. Long Island) Most consecutive games without a SO: 4, (9/19 @ Montreal-10/5/96 @ Seattle)

### <u>SHOTS</u>

Most shots (game): 24, (9/29/01 vs. Pittsburgh) Fewest shots (game): 4, (9/25/99 @ Pittsburgh) Most shots against (game): 19, (9/25/96 @ Montreal) Fewest shots against (game): 4, twice (9/3/97 vs. Long Island, 9/10/99 vs. Lehigh Valley) Most shots (half): 11, three times, (9/23/98 vs. Montreal, 2^{nd,} 9/18/99 vs. Pittsburgh, 1st, vs. 9/28/99 vs. Pittsburgh, 1st) Fewest shots (half): 1, (9/25/99 @ Pittsburgh, 2nd) Most shots against (half): 11, twice (9/19/96 @ Montreal, 9/25/96 @ Montreal) Fewest shots against (half): 0, (9/10/99 vs. Lehigh Valley) Most shots combined (game): 37, (9/25/96 @ Montreal) Fewest shots combined (game): 12, twice (9/25/99 @ Pittsburgh, 9/12/03 vs. Charleston) Most shots combined (half): 20, twice (9/25/96 @ Montreal, 2nd, 9/18/99 vs. Pittsburgh) Fewest shots combined (half): 6, (9/25/99 @ Pittsburgh 1st & 2nd)

### FOULS

Most fouls committed (game): 24, 2x last (9/22/06 @ Charleston) Fewest fouls committed (game): 10, (9/12/03 vs. Charleston 9/12/03) Most fouls committed (half): 15, (9/22/06 @ Charleston, 1st) Fewest fouls committed (half): 4, twice (9/12/98 vs. Charleston, 1st, 9/12/03 vs. Charleston, 2nd) Most fouls suffered (game): 26, (9/7/03 @ Montreal) Fewest fouls suffered (game): 9, twice (9/26/98 vs. Hershey, 9/12/03 vs. Charleston) Most fouls suffered (half): 16, (9/25/99 @ Pittsburgh) Fewest fouls suffered (half): 2, (10/3/98 @ Hershey, 2nd) Most fouls combined (game): 46, (9/7/03 at Montreal) Fewest fouls combined (game): 19, (9/12/03 vs. Charleston) Most fouls combined (half): 30, (9/7/03 @ Montreal 1st) Fewest fouls combined (half): 8, (10/3/98 @ Hershey, 2nd)

### **OFFSIDES**

Most offsides (game): 8, (9/22/06 vs. Charleston) Most offsides by opponent (game): 8, (9/3/97 vs. Long Island) Most offsides (half): 5, (9/22/06 vs. Charleston) Most offsides by opponent (half): 6, (9/3/97 vs. Long Island) Most offsides combined (game): 12, (9/3/97 vs. Long Island) Most offsides combined (half): 6, (9/3/97 vs. Long Island)

### **INDIVIDUAL POSTSEASON RECORDS**

### **GOALS**

Most goals: 3 (Darren Tilley, 10/17/98 vs. Minnesota) Most goals against: 2, 2x (Joev Leonetti, 10/6/96 @ Seattle, Matthew Delicâte, 10/23/05 @ Richmond) Fastest goal scored from start of game: 2nd min (Doug Miller, 9/18/99 vs. Pittsburgh) Fastest goal allowed from start of game: 12th min (Matthew Delicâte, 10/23/05 @ Richmond) Fastest goal scored from start of the second half: 48th min (Lenin Steenkamp, 9/23/98 vs. Montreal & Mali Walton, 9/9/00 vs. Hershey) Fastest goal allowed from start of the second half: 46th min (Pawel Nowak, 10/16/99 @ Minn.) Fastest two goals scored in a row: 1 minute, 9/19/96 @ Montreal, 4th min (Lenin Steenkamp), 5th min (Doug Miller) Fastest two goals allowed in a row: 3 minutes, 10/16/99 @ Minnesota, 43rd min (Gerard Lagos), 46th min (Peter Nowak) Fastest three goals scored in a row: 10 minutes, 9/18/99 vs. Pittsburgh, 2nd min (Doug Miller), 9th min (Darren Tilley), 12th min (Doug Miller) Fastest three goals allowed in a row: 35 minutes, 9/21/96 vs. Montreal, 53rd min (Onandi Lowe), 57th min (Eddy Berdusco), 88th min (Mauro Biello) Fastest four goals scored in a row: 16 minutes, 9/18/99 vs. Pittsburgh, 2nd min (Doug Miller), 9th min (Darren Tilley), 12th min (Doug Miller), 18th min (Yari Allnutt) Fastest four goals allowed in a row: N/A

### ASSISTS

Most assists: 2, 5x last (Martin Nash, 9/30/00 vs. Minnesota, 9/30/00) Most assists against: 2, 3x last (McColm Cephas, 10/23/05 @ Richmond)

### **POINTS**

Most points: 6, (Darren Tilley, vs. Minnesota, 10/17/98, vs. Pittsburgh, 9/18/99) Most points against: 4, 2x (Joey Leonetti, 10/6/96 @ Seattle & Matthew Delicate, 10/23/05 @ Richmond)

### <u>SHOTS</u>

Most shots: 7, (Stoian Mladenov, 10/6/01 vs. Milwaukee) Most shots against: 5, 5x last, (Joey Worthen 10/23/05 @ Richmond)

### **FOULS**

Most fouls committed: 9 (Gustavo Villagra, 9/21/96 vs. Montreal) Most fouls committed against: 6, (Stephen Armstrong, 9/22/06 @ Charleston)

### **GOALKEEPING**

Most goals against: 4, (Scott Vallow, 9/27/09 at Puerto Rico) Most goals against – opponent: 6 (Randy Dedini vs. Pittsburgh, 9/18/99) Most saves: 13 (Billy Andracki, 9/19/96 @ Montreal) Fewest saves: 0, (Scott Vallow, 9/22/06 vs. Charleston) Most saves against: 11 (Manuel Carou, 9/3/97 vs. Long Island) Fewest saves – opponent: 0, 2x (Dusty Hudock, vs. Charleston, 9/16/00 & Greg Sutton @ Montreal, 9/7/03)

Italics denote A-League Championship Game.



NO 19 21 23 7 16 3 22 9 0 11 4 14 1 10 8 6 17 5	<b>NAME</b> MILLER, Doug MARINARO, Hector STEENKAMP, Lenin GUTIERREZ, Henry KENNELL, Chris ASHE, Tim STUART, Darrell KELLY, Danny THOMPSON, Rett DEBRAH, Kofi MINOTT, Leon VILLAGRA, Gustava ANDRACKI, Bill McKAY, Yogi TANNER, Tommy RIVAS, Rene DAUDA, Fuseini SMOTRICH, Yuri <b>TOTALS</b>		POS F M F M D D F M G K F D M M D F D F D F D	<b>GP</b> 4 4 4 1 2 1 1 2 2 3 4 4 4 4 4 4 4 4 4	<b>GS</b> 4 3 4 3 1 0 0 1 1 1 2 3 4 4 4 4 4 4 4 4 4	MIN 383 265 383 292 137 7 47 76 90 92 121 203 293 344 382 383 383 <b>383</b>	<b>G</b> 4 1 2 1 1 0 0 0 0 0 0 0 0 0 0 0 0 0 0 0 0	<u>A</u> 0 4 0 2 0 0 0 0 0 0 0 0 0 0 0 0 0 0 0 0 0 0 0 0 0 0 0 0 0 0 0 0 0 0 0 0 0 0 0 0 0 0 0 0 0 0 0 0 0 0 0 0 0 0 0 0 0 0 0 0 0 0 0 0 0 0 0 0 0 0 0 0 0 0 0 0 0 0 0 0 0 0 0 0 0 0 0 0 0 0 0 0 0 0 0 0 0 0 0 0 0 0 0 0 0 0 0 0 0 0 0 0 0 0 0 0 0 0 0 0 0 0 0 0 0 0 0 0 0 0 0 0 0 0 0 0 0 0 0 0 0 0 0 0 0 0 0 0 0 0 0 0 0 0 0 0 0 0 0 0 0 0 0 0 0 0 0 0 0 0 0 0 0 0 0 0 0 0 0 0 0 0 0 0 0 0 0 0 0 0 0 0 0 0 0 0 0 0 0 0 0 0 0 0 0 0 0 0 0 0 0 0 0 0 0 0 0 0 0 0 0 0 0 0 0 0 <	PTS 8 6 4 2 0 0 0 0 0 0 0 0 0 0 0 0 0 0 0 0 0 0		<b>OTS</b> 16         14         12         7         0         1         0         7         0         1         0         1         0         1         0         1         0         1         0         0         1         0         0         0         0         0         0         0         0         0         0         0         0         0         0         0         0         0         0         0         0         0         0         0         0         0         0         0         0         0         0         0         0         0         0	FOULS 1 0 2 6 2 0 0 1 0 2 1 2 1 5 10 9 7 9 61	-	<b>ARDS E</b> 0 0 0 0 0 0 0 0 0 0 0 0 0 0 0 0 0 0 0	<b>SHOC</b> <b>G</b> 0 0 0 0 0 0 0 0 0 0 0 0 0	DTOUT ATT 0 0 0 0 0 0 0 0 0 0 0 0 0 0 0 0 0
<u>NO</u> 0 1	GOALKEEPER THOMPSON, Rett ANDRACKI, Bill TOTALS	<u>G</u> ] 1 3 <b>4</b>	1 3	<u>MINS</u> 90 293 <b>383</b>	<u>GA</u> 0 6 6	<u>svs</u> 14 29 <b>43</b>	<u>GAA</u> 0.00 1.84 <b>1.41</b>		<u>RI</u> O <u>V</u> 1 1 1 2 2 3		<b>RD</b> L 0 1 <b>1</b>	<b>SHOO</b> <u>SAVES</u> 0 0 0 <b>0</b>	<b>COUT</b> <u>GA</u> 0 0 0	<u>w</u> 0 0 0		
	RHINOS	<b>P<u>W</u></b> 4 3 4 1	1	<b><u>ow</u> so</b> 0 ( 0 (	)	SCOI RHINO OPPC			<b>1st 2^r</b> 4 4 1 5	<b><u>T</u></b> 1	9	RI	<u>IOTS</u> IINOS PPONE		<b>TOTAL</b> 62 63	
	<b>RHINOS WHEN</b> Scoring First Go Allowing First Go Outshooting Opponent Shots are Tied Outshot by Oppo Leading at Halftin Tied at Halftime Trailing at Halftin	al bal onent me	<u><b>W-L</b></u> 3-0 0-1 1-0 1-1 3-0 0-0 0-1				<b>RHIN</b> 29 0 0 24 44 5 0		C0 PE	CC DRNE PEI NALI	ORNER ER KICH NALTY	LS ONS	<b>D</b>	<b>PPON</b> 31 0 0 6 38 7 1	<u>ENTS</u>	
<b>DAT</b> *10/30 10/12, 9/7/9 7/31/	//96 D.C. United (M /96 Colorado Rapi 96 Tampa Bay Mu	ds (ML tiny (M natees	ILS) (PDL)	:h	I F F	SCHEDU LOCATI RFK Stad Frontier Frontier Frontier	<b>ION</b> lium Field Field	ESU	LTS	V	V/L L W W W	sco 0-3 3-0 4-3 (0 2-0	) ) )T)	AJ	<b>FTEND</b> 7,234 12,17 12,42 6,149	1 9 8

* USOC Championship Match

													CAR	DS	SHOC	TOUT
NO	<u>NAME</u>	PO	<u>s</u> <u>G</u>	<u>P</u> <u>G</u>	<u>s</u> <u>N</u>	IIN	<u>G A</u>	1	PTS	SHOT	<u>rs f</u>	<b>OULS</b>	<u>C</u>	<u>E</u>	G	ATT
18	GLENN, Jimmy	F	2	2 2	1	45	2 0		4	3		1	0	0	0	0
8	TANNER, Tommy	М	2	2 2	: 1	90	1 0		2	3		5	1	1	0	0
11	VIGNJEVIC, Nikola	М	2	2 2	: 1	37	0 2		2	4		0	0	0	0	0
7	GUTIERREZ, Henry	М	2	2 2	1	90	0 1		1	5		7	1	0	0	0
4	MINOTT, Leon	D	-	10	) (	32	0 0		0	1		0	0	0	0	0
19	MILLER, Doug	F	2	2 0	) !		0 0		0	0		2	0	0	0	0
12	KIRMSE, Mike	Μ	-	1 1		90	0 0		0	1		1	0	0	0	0
5	VILLAGRA, Gustavo	М	-	11			0 0		0	0		4	0	0	0	0
3	HOUSER, Nate	D	-	21	_		0 0		0	1		7	2	0	0	0
23	STEENKAMP, Lenin	М	_	21			0 0		0	5		3	0	0	0	0
10	McKAY, Yogi	Μ	-	2 2			0 0		0	2		9	1	0	0	0
17	DAUDA, Fuseini	D		2 2			0 0		0	1		10	1	0	0	0
1	ANDRACKI, Bill	GI		2 2			0 0		0	0		0	0	0	0	0
27	KOETTERS, Kevin	D		2 2			0 0		0	2		5	1	0	0	0
14	SMOTRICH, Yuri	D		2 2			0 0		0	0		2	0	0	0	0
	TOTALS		2	2 2	1	.90	3 3		9	28		56	Z	1	0	0
									REC	ORD	SHO	rs si	IOOT	опт	REC	ORD
NC	) GOALKEEPER	GP	GS	MINS	GA	<u>svs</u>	GAA	so	W	L	FACI		AVE	GA	W	L
		<u> </u>	<u> </u>			<u></u>	<u> </u>	<u></u>	<u></u>	=			S		<u></u>	=
1	ANDRACKI, Bill	2	2	190	3	10	1.42	0	1	1	0		0	0	0	0
	TOTALS	2	2	190	3	10	1.42	0	1	1	0		0	0	0	0
				60T				• sf	ond	<b>•</b>	-			-		
		<u><b>W</b></u> <u>L</u> 1 1	<u>sow</u>	<u>SOL</u> 0		SCORI		1 st 2	2 nd	<u>от</u> 1	<u>101</u> 3	SHOT RHIN			<b>)TAL</b> 28	
	RHINOS 2 OPPONENTS 2	1 1	0	0		RHINO OPPON		2 1	2	0	3		) NENT		48 32	
	OPPONENTS 2	1 1	0	0		OPPON	NEIN I S	1	4	0	3	S	NINETN I		34	
												5				
	RHINOS WHEN:	<u>W-L</u>						A	DDITI	ONAL	STAT	ISTIC	<u>s</u>			
	Scoring First Goal	1-0				<u>RH</u>	INOS						<u>OP</u> I	PON	<u>ENTS</u>	
	Allowing First Goal	0-1					8		C	ORNEF	KICK	S		5		
	Outshooting opponent	0-0					8			OFFSI				2		
	Shots are Tied	0-0					0		PE	NALTY	Y KICK	s		0		
	Outshot by opponent	1-1					0	I	PENAL	-		ORED		0		
	Leading at Halftime	1-0					56			FOU				42		
	Tied at Halftime	0-1					7			CAUT				4		
	Trailing at Halftime	0-0					1			EJECT	IONS			0		
					SCHI	EDULE &	& RESU	LTS								
DATE	OPPENENT				100	ATION				цт / <b>т</b>		CORE		<b>7</b> 0		ANCE
							4			W/L W	9	0-1		A		
8/1/97	Tampa Bay Mutiny (N Mid Mighigan Bugka					ier Field				vv L		0-1			8,78	
7/8/97	Mid Michigan Bucks	(FDL)			nersi	hey Parl	k Stadiu	un		Ц		0-1			61	כ

8/1/97	Tampa Bay Mutiny (MLS)
7/8/97	Mid Michigan Bucks (PDL)

1	W/L	SCORE	ATTENDAI
ld	W	0-1	8,781
rk Stadium	$\mathbf{L}$	0-1	616

														CAI	RDS	SHOO	TOUT
NO	NAME			POS	<u>GP</u>	<u>GS</u>	MIN	<u>G</u>	<u>A</u>	<u>PTS</u>	<u>SHC</u>	)TS	FOULS	<u>5 C</u>	<u>E</u>	<u>G</u>	<u>ATT</u>
19	MILLER, Doug			F	2	2	122	1	0	2	ę		0	0	0	0	0
26	TILLEY, Darren			F	2	1	133	1	0	2	6		3	0	0	0	0
10	ALLNUTT, Yari			М	2	2	144	1	0	2	4		2	0	0	0	0
4	SCHWEITZER, Scot	tt		D	2	2	169	0	1	1	C		2	0	1	0	0
2	DaSILVA, Mauro			D	2	2	188	0	1	1	4		3	0	0	0	0
13	McKAY, Yogi			М	2	2	193	0	1	1	2		2	0	0	0	0
6	WALTON, Mali			М	1	0	5	0	0	0	C	)	1	0	0	0	0
20	DALIGCON, Nate			М	2	0	49	0	0	0	3		1	0	0	0	0
18	GLENN, Jimmy			F	2	1	131	0	0	0	3		2	0	0	0	0
3	DEMMIN, Craig			D	2	2	193	0	0	0	C		5	1	0	0	0
27	HARDY, Tim			D	2	2	193	0	0	0	C		2	1	0	0	0
25	ONSTAD, Pat			GK	2	2	193	0	0	0	C	)	0	0	0	0	0
23	STEENKAMP, Lenir	n		М	2	2	193	0	0	0	5		3	0	0	0	0
8	TANNER, Tommy			М	2	2	193	0	0	0	4		1	0	0	0	0
	TOTALS				2	2	193	3	3	9	4	D	27	2	1	0	0
											<u>REC</u>	ORD	SHOT S	SHOO	TOUT	REC	ORD
NO	GOALKEEPER		GP	GS	MIN	5 G.	<u>a sv</u>	S	GAA	so	W	L	FACE	SAVES	GA	w	L
												_	D				-
25	ONSTAD, Pat		2	2	193	3	3 14	ł	1.40	0	1	1	0	0	0	0	0
	TOTALS		2	2	193	3	5 <b>1</b> 4	1	1.40	0	1	1	0	0	0	0	0
т	RECORD G	<u>e</u> w	т	sow	SOL		SCORII			1 st 2	nd OT	тот		HOTS		тота	
	RHINOS 2		<u>L</u> 1	<u>30 w</u>	<u>301</u> 0	-	RHINOS				3 0	4		HINOS		40	ш
	OPPONENTS 2		1	0	0	-	OPPON		2			3		PPONEI	איזיר	28	
, c	DIFFORMENTS Z	1	1	0	0	,	OFF OIN.		5	1		0	0	FFONLI	10	20	
	<b>RHINOS WHEN:</b>		w-	L						AD	DITIC	NAL S	STATIST	<b>ICS</b>			
	Scoring First Goal		1-0	)			1	RHII	NOS					o	PPON	ENTS	
	Allowing First Goa	1	0-3	L			-	18	8		CO	RNER	KICKS		5		
	Outshooting oppor		1-0	)				10	0			OFFSII	DES		11		
	Shots are Tied		0-0	)				0	)		PEI	IALTY	KICKS		1		
	Outshot by oppone	ent	0-3	L				0	)	Р	ENALT	Y KICH	<b>KS SCORE</b>	D	1		
	Leading at Halftim		1-0	)				2	7			FOUI			43		
	Tied at Halftime		0-0	)				2	2		C	AUTIO	ONS		3		
	Trailing at Halftime	Э	0-1	L				1			E	JECTI	ONS		0		
	5																

DATE	OPPONENT	LOCATIONS	W/L	SCORE	ATTENDANCE
7/7/98	Columbus Crew (MLS)	Frontier Field	L	1-2 (OT)	9,287
7/1/98	Western Mass. Pioneers (D3)	Lusitano Stadium	W	3-1	2,156

														CAI	RDS	SHO	отоџ т	
	NO	NAME		<u>PC</u>	<u>) GP</u>	G	<u>s</u> <u>n</u>	IIN	<u>G</u>	A	<u>PTS</u>	<u>SH</u>	<u>FLS</u>	<u>C</u>	<u>E</u>	<u>G</u>		
	20	BIELLO, M	Iauro	F		5		189	2	1	5	12	1	0	0	0	0	
	26	TILLEY, D	arren	F	5	5	4	458	2	1	5	4	16	4	0	0	0	
	12	KIRMSE, N	/like	D	5	2	2	286	1	2	4	3	4	1	0	0	0	
	10	ALLNUTT,	Yari	Μ	4	4	. 3	380	2	0	4	8	4	1	0	0	0	
	19	MILLER, D	oug	F	4	2	2	232	1	1	4	11	6	1	0	0	0	
	27	HARDY, T	im	D	4	3	. 3	329	1	1	3	5	7	1	0	0	0	
	4	SCHWEIT	ZER, Scot	t D	4	4	. 3	365	1	0	2	4	4	2	1	0	0	
	11	SEDGEWI		Μ	5	5	4	189	0	1	1	7	9	1	0	0	0	
	8	TANNER, '	Tommy	Μ	4	4	. 3	372	0	1	1	5	11	3	0	0	0	
	24	DIETRICH		Μ	3	1		97	0	0	0	1	3	0	0	0	0	
	7	DALIGCO	N , Nate	Μ	5	5	4	431	0	0	0	6	11	1	0	0	0	
	2	RESTREPO		r D	5	4	- 4	<del>1</del> 09	0	0	0	0	6	1	0	0	0	
	3	DEMMIN,		D	3	3	2	251	0	0	0	0	3	0	0	0	0	
	6	WALTON,	Mali	D	4	3	2	282	0	0	0	1	4	0	0	0	0	
	58	ZAVALA, (	Carlos	Μ	1	0		7	0	0	0	0	0	0	0	0	0	
		TOTALS			5	5	4	189	10	8	28	71	94	16	1	0	0	
														SI	ноот	TUOT		
											RECO		SHOTS					ORD
<u>NO</u>		KEEPER	<u>GP</u>	<u>GS</u>	MIN	<u>GA</u>	<u>sv</u>		<u>AA</u>	<u>so</u>	W	L	FACED		VES	<u>GA</u>	<u>w</u>	<u>L</u>
25		AD, Pat	4	4	315	2	10	0.57		2	3	0	0	(	0	0	0	0
1		ACKI, Billy		1	174	2	8	1.03		0	2	0	0		0	0	0	0
	TOTA	LS	5	5	489	4	18	0.74	Ł	2	5	0	0	(	0	0	0	0
DU	INIOS		CD V	и <b>т</b>	507	17 9		sco	DINC	<u>-</u>	1 st	ond	OT T	ОТ	спО	тс	ΤO	TT T

<u>RHINOS</u> <u>RECORD</u>	<u>GP</u>	<u>w</u>	Ŀ	<u>sow</u>	<u>SOL</u>	<b>SCORING</b>	<u>1st</u>	<u>2nd</u>	<u>от</u>	<u>тот</u>	<u>SHOTS</u>	<u>TOTAL</u>
HOME	5	5	0	0	0	RHINOS	0	8	2	10	RHINOS	71
ROAD	0	0	0	0	0	OPPONENTS	0	4	0	4	<b>OPPONENTS</b>	52

<b>RHINOS WHEN:</b>	<u>W-L</u>	ADDITIONAL STATISTICS	
Scoring First Goal	3-0	<u>RHINOS</u>	<b>OPPONENTS</b>
Allowing First Goal	2-0	35 CORNER KICKS	21
Outshooting Opponent	4-0	15 OFFSIDES	8
Shots Are Tied	0-0	0 PENALTY KICKS	0
Outshot by opponent	1-0	0 PENALTY KICKS SCORED	0
Leading at Halftime	0-0	94 FOULS	84
Tied at Halftime	5-0	16 CAUTIONS	8
Trailing at Halftime	0-0	1 EJECTIONS	2

### SCHEDULE & RESULTS

DATE	OPPONENT	LOCATION	W/L	SCORE	ATTENDANCE
*9/14/99	Colorado Rapids (MLS)	Crew Stadium	W	2-0	4,455
9/1/99	Columbus Crew (MLS)	Virginia Beach SportsPlex	W	3-2	2,109
8/11/99	Dallas Burn (MLS)	Frontier Field	W	2-1 (OT)	10,730
7/14/99	Chicago Fire (MLS)	Frontier Field	W	1-0	10,107
6/30/99	New York Freedom (PDL)	Frontier Field	w	2-1 (OT)	7,131

* USOC Championship Match

															CARD	S
NO	NAME	PO	GP	<u>GS</u>	MIN	G	<u>A</u>	<u>PTS</u>	<u>GWG</u>	OTG	<u>PKA</u>	PKS	<u>SHT</u>	<u>FLS</u>	<u>C</u>	<u>E</u>
15	NASH, Martin	М	2	2	180	1	1	3	0	0	0	0	4	1	0	0
9	LOWE, Onandi	F	2	0	70	1	0	2	1	0	0	0	4	3	0	0
7	DALIGCON, Nate	М	1	0	20	0	0	0	0	0	0	0	0	0	0	0
11	SEDGEWICK, Bill	М	1	0	30	0	0	0	0	0	0	0	0	2	1	0
27	HARDY, Tim	D	1	1	52	0	0	0	0	0	0	0	0	2	0	0
58	ZAVALA, Carlos	М	2	1	128	0	0	0	0	0	0	0	1	0	0	0
10	ALLNUTT, Yari	М	2	2	137	0	0	0	0	0	0	0	2	4	1	0
20	SEBRANGO, Eddy	F	2	2	143	0	0	0	0	0	0	0	2	0	0	0
13	BALL, John	Μ	2	2	160	0	0	0	0	0	0	0	3	5	1	0
3	DEMMIN, Craig	D	2	2	180	0	0	0	0	0	0	0	0	1	0	0
12	KIRMSE, Mike	D	2	2	180	0	0	0	0	0	0	0	3	3	0	0
4	SCHWEITZER,	D	2	2	180	0	0	0	0	0	0	0	1	0	0	0
	Scott															
23	STEENKAMP,	Μ	2	2	180	0	0	0	0	0	0	0	4	9	1	0
	Lenin															
8	TANNER, Tommy	М	2	2	180	0	0	0	0	0	0	0	1	4	0	0
	TOTALS		2	2	180	2	1	5	1	0	0	0	23	36	4	0
													CORD			
	<u>NO</u>		LKEEP	ER	<u>GP</u>	GS	MIN			GAA		<u>w</u> 1	L			
	1		RACKI,		1	1	90	1	6	1.00	0	1	0			
		Billy														
	24		LOW, S	cott	1	1	90	3	5	3.00		0	1			
		TOT	ALS		2	2	180	4	11	2.00	0	1	0			
		<b>CD</b>				60T			∎ • st	ond	0	ПОП	GILO IIG		TOTA	T
		<u>GP</u>	<u>w</u> :	<u>L </u>	<u>SOW</u>	<u>SOL</u>	<u>scc</u>	DRING	<u>1st</u>	<u>2nd</u>	<u>от</u>	<u>TOT</u>	<u>SHOTS</u>		1014	
-	ECORD	0	0	•	0	0	חדת	NTOC	,	,	0	0			00	
	DME	0		0	0	0		NOS	1	1	0	2	RHINOS		23	
RC	DAD	2	1	1	0	0	-	PONEN	2	2	0	4	OPPON	EIN.I.2	25	
							Т									
	RHINOS WHE	N:	w	L						AD:	DITIO	NAL ST	FATISTIC	CS		

<u>RHINOS WHEN:</u>	<u>W-L</u>		ADDITIONAL STATISTICS	
Scoring First Goal	1-0	<u>RHINOS</u>		<u>OPPONENT</u>
Allowing First Goal	0-1	6	CORNER KICKS	16
Outshooting	1-0	8	OFFSIDES	5
Opponent				
Shots Are Tied	0-0	0	PENALTY KICKS	0
Outshot by opponent	1-1	0	PENALTY KICKS SCORED	0
Leading at Halftime	0-0	36	FOULS	37
Tied at Halftime	1-0	4	CAUTIONS	3
Trailing at Halftime	0-1	0	EJECTIONS	0

DATE	OPPONENT	LOCATION	W/L	SCORE	ATTENDANCE
7/26/00	D.C. United (MLS)	RFK Stadium	$\mathbf{L}$	0-3	3,186
6/14/00	Pittsburgh Riverhounds (A-League)	Bethel Park Stadium	w	2-1	1,626

																		CAI	RDS
NO	NAME			POS	GP	<u>GS</u>	MIN	<u>G</u>	<u>A</u>	PTS	WG	<u>от</u> с	<u> </u>	<u> </u>	PKS	<u>SHT</u>	<u>FLS</u>	<u>C</u>	<u>E</u>
22	GERV	AIS,	Gabriel	D	1	0	0	0	0	0	0	0	(	)	0	1	0	0	0
13	KIROV			Μ	1	0	8	0	0	0	0	0	(	)	0	0	0	0	0
58	ZAVAI	LA, (	Carlos	D	1	0	12	0	0	0	0	0	(	)	0	1	0	0	0
8			Tommy	Μ	1	1	69	0	0	0	0	0	(		0	1	3	0	0
6	WALT			D	1	1	78	0	0	0	0	0	(		0	0	1	0	0
21	WILSC			F	1	1	82	0	0	0	0	0	(	)	0	0	0	0	0
7			N, Nate	М	1	1	90	0	0	0	0	0	(		0	1	5	0	0
4	DAUD.			D	1	1	90	0	0	0	0	0	(		0	0	2	0	0
15	NASH,			М	1	1	90	0	0	0	0	0	(		0	3	1	0	0
3	SCHW	EIT	ZER,	D	1	1	90	0	0	0	0	0	(	)	0	0	0	0	0
	Scott																		
9			CK, Bill	D	1	1	90	0	0	0	0	0	(		0	1	5	1	0
23	STEEN	IKA]	MP,	М	1	1	90	0	0	0	0	0	(	)	0	1	3	1	0
	Lenin																		
18			C, John	F	1	1	90	0	0	0	0	0	(		0	3	1	0	0
	TOTA	LS			1	1	90	0	0	0	0	0	(	)	0	12	24	2	0
	N	<u>o</u>	<u>GOALKEE</u>	PER	<u>GP</u>	<u>GS</u>	MIN	<u>G</u>	A	<u>svs</u>	<u>GAA</u>	<u>so</u>	<u>w</u>	Ŀ		<u>PK</u> TT	<u>PK</u> SCR		
	2	4	VALLOW,	Scott	1	1	90	]	L	6	1.00	0	0	1		0	0		
			TOTALS		1	1	90	]	L	6	1.00	0	0	1		0	0		
	~~				-	~~~~		-			~	<b>.</b> c <b>t</b>	ond	~-					
<u>RHIN</u> RECO			<u>GP</u>	<u>w</u>	<u>L</u>	<u>sow</u>	<u>so</u>	Ш	<u>s</u>	CORIN	G	<u>1st</u>	<u>2nd</u>	<u>от</u>	<u>T01</u>	<u>SHC</u>	<u>DTS</u>	<u>TO</u>	TAL
HOME			1	0	1	0	0		RI	HINOS		0	0	0	0	RHI	NOS		9
ROAD			0	0	0	0	0		0	PPONE	NTS	0	1	0	1	OPI	PONENT		9
тота	LS		1	0	1	0	0												

# ADDITIONAL STATISTICS

	ADDITIONAL STATISTICS	
<u>RHINOS</u>		<b>OPPONENTS</b>
3	CORNER KICKS	6
1	OFFSIDES	2
0	PENALTY KICKS	0
0	PENALTY KICKS SCORED	0
24	FOULS	19
2	CAUTIONS	1
0	EJECTIONS	0

DATE	OPPONENTS	LOCATION	W/L	SCORE	ATTENDANCE
7/20/01	Hershey Wildcats (A-League)	Frontier Field	$\mathbf{L}$	0-1	8,631

NO 21 7 15 23 10 22 6 15 9 20 5 16	NAME WILSON, Kirk SUAREZ, Temo NASH, Martin STEENKAMP, Lenin MLADENOV, Stoian STEBBINS, Dar WALTON, Mal TANNER, Tom SIMMONDS, G TANNER, Jimm LAVRINENKO, Yuri BANKOV, Kalii	n i my Freg iy	POS F M M M F D F F M D	<b>GP</b> 2 2 2 2 1 2 2 1 2 2 1 2 1 2 1 2	<u>CS</u> 2 2 2 2 2 2 0 2 2 0 1 0 1	MIN 198 154 183 198 26 157 198 15 54 70 105 108	<u>c</u> 2 1 1 1 1 0 0 0 0 0 0 0 0 0 0 0 0	<u>A</u> 0 1 0 1 1 1 1 0 0 0 0 0 0	PTS 4 3 2 2 1 1 1 0 0 0 0	<b>wc</b> 0 0 1 0 0 0 0 0 0 0 0	OTG 0 0 1 0 0 0 0 0 0 0 0 0 0	<u>рка</u> 0 0 0 0 0 0 0 0 0 0 0 0	<u>ркs</u> 0 0 0 0 0 0 0 0 0 0 0 0	<pre>smt 9 8 2 8 0 2 0 1 5 2 1 1</pre>	FLS 9 2 3 1 2 3 0 0 2 3 0 0 2 3	CAI C 1 1 1 0 0 0 0 0 0 0 0 0 0 0 0 0	RDS <u>E</u> 0 0 0 0 0 0 0 0 0 0 0 0 0
11	SEDGEWICK,		M	2	1	115	0	0	0	0	0	0	0	0	1	0	Ő
3	DEMMIN, Crai		D	2	2	198	0	0	0	0	0	0	0	0	1	2	0
4	SCHWEITZER, Scott		D	2	2	198	0	0	0	0	0	0	0	0	1	0	0
	TOTALS			2	2	198	5	4	14	1	1	0	0	39	33	4	0
	25 ON	<b>ALKEEP</b> ) STAD, Pa <b>TALS</b>		<u>GP</u> 2 2 2	<u>GS</u> 2 2 2	<u>M1</u> 19 <b>19</b>	8	<u>GA</u> 5 5	<u>svs</u> 10 <b>10</b>	<u>GAA</u> 2.27 <b>2.27</b>	<u>so</u> 0 0	<u>w</u> 1 1	<u>ь</u> р 1 1	<u>катт</u> 0 <b>0</b>	<u>ркsсr</u> 0 <b>0</b>		
	NOS	<u>GP</u>	<u>w</u>	<u>L</u>	<u>so</u>	W	SOL	sco	DRING	1 st	<u>2nd</u>	<u>от</u>	<u>тот</u>	SHO?	<u>rs</u>	TO	<u>r</u>
	CORD	~	,				0	<b>D</b> 1111		~	,	,	_		00	~	•
HON ROA		2 0	1 0	1 0	(		0 0		NOS PONENT	3 "S 1	1 3	1	5 5	RHIN	OS DNENTS	39 2-	
-	TALS	0 2	1	1	(		0	OPF	ONENI	ы I	3	I	σ	OPPC	DIVEN19	2	4
		-	_	-		-	-										
	HINOS WHEN:		<u>W-L</u>					_			DITIO	NAL S	TATIST	TICS			~
	oring First Goa		1-1					<u>R</u>	HINOS			י מרוזגת			OPPON	ENT	<u>5</u>
Allowing First Goal 0-0									12		CO	RNER F			8		

Scoring First Goal	1-1	<u>RHINOS</u>		<u>OPPONENTS</u>
Allowing First Goal	0-0	12	CORNER KICKS	8
Outshooting	1-0	7	OFFSIDES	4
Opponent				
Shots Are Tied	0-0		PENALTY KICKS	
Outshot by Opponent	0-1		PENALTY KICKS SCORED	
Leading at Halftime	1-1	33	FOULS	30
Tied at Halftime	0-0	4	CAUTIONS	4
Trailing at Halftime	0-0	0	EJECTIONS	0

DATE	OPPONENT	LOCATION	W/L	SCORE	ATTENDANCE
7/17/02	Kansas City Wizards (MLS)	Webster Schroeder	L	2-3 (OT)	4,665
6/26/02	Des Moines Menace (PDL)	Frontier Field	w	3-2 (OT)	8,485

<u>NO</u> 10	<u>name</u> Mladen	ov,	<u>РО</u> М	<u>GР</u> 2	<u>GS</u> 2	MIN 180	<u>G</u> 2	<u>A</u> 0	<b>PTS</b> 2	<u>wg</u> 1	<u>отс</u> 0	<u>в рк</u> 0	<u>A 1</u>	<u>9KS</u> 0	<u>5HT</u> 6	<b>FLS</b> 1	<b>CA</b> <u>C</u> 0	<b>RDS</b> <u>E</u> 0
8	Stoian COMMO Fred	DORE,	F	2	0	47	1	0	2	0	0	0		0	1	1	0	0
9	PACO, V	iktor	F	1	1	61	1	0	2	0	0	0		0	1	3	0	0
12	HAYES, I	David	М	2	2	180	1	0	2	0	0	0		0	3	1	0	0
7	SUAREZ,	Temoc	М	2	1	119	0	2	2	0	0	0		0	1	4	0	0
22	MITCHEI	L, Jamel	F	1	0	1	0	1	1	0	0	0		0	0	0	0	0
19	MILLER,	Doug	F	2	2	180	0	1	1	0	0	0		0	2	1	0	0
11	SEDGEW	ICK, Bill	D	2	2	180	0	1	1	0	0	0		0	2	1	0	0
16				1	0	6	0	0	0	0	0	0		0	0	0	0	0
	TSAKIRIS	, Shaun	Μ															
2	DiNUNZI		D	1	0	45	0	0	0	0	0	0		0	0	3	0	0
24	FULLER, I	lan	F	1	1	45	0	0	0	0	0	0		0	0	2	0	0
15	VALENC Gabe	IA,	F	1	1	72	0	0	0	0	0	0		0	0	0	0	0
6	MENDES	Carlos	D	2	2	75	0	0	0	0	0	0		0	1	2	0	0
23	STEENKA		M	2	2	162	Ő	Õ	0 0	õ	Õ	Ő		Õ	0	3	Õ	Õ
	Lenin	·		_			•		-	-		-		•	-	_	•	-
3	DEMMIN		D	2	2	180	0	0	0	0	0	0		0	0	1	0	0
4	SCHWEI	rzer,	D	2	2	180	0	0	0	0	0	0		0	0	0	0	0
	Scott				-		_	_		_	-							
				2	2	180	5	5	15	1	0	0		0	17	21	0	0
	TOTALS																	
	<u>NO</u>	<u>GOALKI</u>			<u>GP</u>	<u>55 MI</u>	N	<u>GA</u>	<u>svs</u>	<u>GAA</u>	<u>so</u>	<u>w</u>	L	PKA	TT	<u>PKSCR</u>		
	1	ANDRA		ly	_	2 18		3	8	1.50	0	1	1	0		0		
		TOTAL	S		2	2 18	0	3	8	1.50	0	1	1	0		0		
<u>RHIN</u> RECO		<u>GP</u>	<u>w</u>	Ŀ	<u>so</u> v	<u>N S</u>	OL	<u>s</u>	CORIN	<u>1G</u>	<u>1st</u>	<u>2nd</u>	<u>от</u>	<u>тот</u>	<u>SHC</u>	<u>DTS</u>	<u>T</u>	<u>'0T</u>
HOME		1	1	0	0		0	R	HINOS		2	3	0	5	ънı	NOS		17
ROAD		1	0	1	0		0		PPONE	TNTS	2	1	0	3		PONENT	2	8
TOTA	LS	2	1	1	0		0	C		71410	4		0	0	Ori			0
1014		4	-	-	Ŭ													

<u>RHINOS WHEN:</u>	<u>W-L</u>	ADDITIONAL STATI	<u>STICS</u>
Scoring First Goal	1-1	<u>RHINOS</u>	<b>OPPONENTS</b>
Allowing First Goal	1-0	3 CORNER KICKS	4
Outshooting	1-0	4 OFFSIDES	0
Opponent			
Shots Are Tied	0-0	PENALTY KICKS	
Outshot by Opponent	0-1	PENALTY KICKS SCC	RED
Leading at Half-time	0-0	21 FOULS	13
Tied at Half-time	1-0	0 CAUTIONS	2
Trailing at Half-time	0-0	0 EJECTIONS	0

DATE	OPPONENT	LOCATION	W/L	SCORE	ATTENDANCE
8/6/03	New England Revolution (MLS)	Lusitano Stadium	$\mathbf{L}$	1-2	2,200
7/16/03	New Hampshire Phantoms (PSL)	Frontier Field	W	4-1	7,461

<u>NO</u> 3 21 19 6	WILSO MILLEF MENDI	R, Doug ES, Carlos	<u>РО</u> D M F D	3 3 3 3	<u>CS</u> 3 3 0 3	MIN 300 300 94 268	<u><b>G</b></u> 1 1 0	<u>A</u> 0 1 1	<b>PTS</b> 2 2 1 1	<b>FG</b> 1 0 0	<u>wc</u> 1 0 0	0 0 0 0 0	<u>PK</u> 0 0 0	0 0 0 0	1 5 2 0	<u>FLS</u> 1 8 1 5	2 1 0 1 1	<b>RDS</b> <u>E</u> 0 0 0 0
9		TT, Yari	Μ	1	0	37	0	0	0	0	0	0	0	-	-	1	0	0
7 13	AGUILI DELGA Noah	ERA, Pato DO,	M F	3 1	0 0	69 75	0 0	0 0	0 0	0 0	0 0	0 0	0 0	-	-	0 2	0 0	0 0
16	PILARS		М	1	0	75	0	0	0	0	0	0	0			1	0	0
24	FULLEF		F	1	1	90	0	0	0	0	0	0	0			1	0	0
25		N, John	D	1	1	90	0	0	0	0	0	0	0			1	0	0
26		O, Carlos		2	1	110	0	0	0	0	0	0	0	-	-	1	0	0
10	TROUT		Μ	2	2	135	0	0	0	0	0	0	0	-	-	0	0	0
23	STEEN Lenin	·	Μ	2	2	180	0	0	0	0	0	0	0	·	-	4	0	0
12	WOOL Corey	- ,	F	3	2	182	0	0	0	0	0	0	0	0	3	2	0	0
8	TSAKIR	IS, Shaun	М	3	3	186	0	0	0	0	0	0	1	0	7	4	1	0
11	SEDEG Bill		D	2	2	192	0	0	0	0	0	0	0	0	_	5	2	0
15		ERI, Chris	F	3	3	300	0	0	0	0	0	0	0			3	1	0
17		IT, David	D	3	3	300	0	0	0	0	0	0	0		_	2	1	0
	TOTAI	LS		3	3	300	2	2	6	1	1	0	1	0	50	43	7	0
	NO	<u>GOALKE</u>	EPER	<u>c</u>	<u> </u>	<u> MII</u>	N g	GA	<u>svs</u>	GAA	<u>so</u>	W	L	<u>T</u>	<u>PKATT</u>	PKSC	<u>R</u>	
	22	ZAGAR, '	Theo		3	3 300	)	2	12	0.67	1	2	1	0	0	0		
		TOTALS	5		3	3 300	)	2	12	0.67	1	2	1	0	0	0		
<u>RHII</u> REC	NOS ORD	<u>9</u>	<u>GP</u>	<u>w</u>	L	<u>sow</u>	<u>sc</u>	<u>)</u> L	<u>sco</u>	RING	<u>1st</u>	<u>2nd</u>	<u>от</u>	<u>TOT</u>	SHOTS	5	<u>TC</u>	<u>)T</u>
HOM	IE		2	1	1	0	(	)	RHIN	JOS	0	2	0	2	RHINC	DS	Ę	50
ROA			1	1	0	0		)		ONENTS		0	0	2		NENTS		19
TOT	ALS		3	2	1	0		0										
]	RHINOS	WHEN:		<u>W-L</u>							ADDI	TION	AL STA	TISTIC	<u>25</u>			

KHINOS WHEN:	<u>W-L</u>		ADDITIONAL STATISTICS	
Scoring First Goal	1-0	<u>RHINOS</u>		<b>OPPONENTS</b>
Allowing First Goal	1-1	18	CORNER KICKS	18
Outshooting	2-1	10	OFFSIDES	12
Opponent				
Shots Are Tied	0-1	1	PENALTY KICKS	0
Outshot by Opponent	5-5	0	PENALTY KICKS SCORED	0
Leading at Halftime	0-0	43	FOULS	45
Tied at Halftime	1-0	7	CAUTIONS	1
Trailing at Halftime	1-1	0	EJECTIONS	0

DATE	OPPONENT	LOCATION	W/L	SCORE	ATTENDANCE
8/4/04	Charleston Battery (A-League)	Frontier Field	$\mathbf{L}$	0-1	7,016
7/20/04	New England Revolution (MLS)	Lusitano Stadium	W	1-1 (3-1 PKs)	1,512
6/30/04	Chicago Fire Reserves (PDL)	Frontier Field	W	1-0	7,654

																	CAR	DS
NO	NAME		PO	GP	GS	MIN	G	A	PTS	WG	OTO	<u> </u>	A	PKS	SHT	FLS	<u>c</u>	Ē
2	RIVAS, Rei	ne	М	3	2	255	2	0	4	0	0	2	2	2	7	8	0	0
17	CARABAJA	<del>\</del> L,	F	2	2	180	1	1	3	1	0	C	)	0	3	7	0	0
	Mauro																	
19	MILLER, D		F	1	0	75	1	0	2	0	0	C		0	2	1	0	0
20	PALGUTA		D	3	2	235	1	0	2	0	0	C		0	3	2	0	0
21	WILSON, I		M	3	3	300	1	0	2	1	0	C		0	2	3	1	0
9	HOWES, C		F	2	2	185	0	1	1	0	0	C		0	5	5	0	0
27	BONSEU,		D M	2	2	210 45	0 0	1	1	0	0	C		0	3	4	2	0
35	MARTINEZ		D	1 1	1	-	-	0 0	0	0	0 0	C		0	0	0	0	0
11 23	SEDGEWI STEENKAI		M	1	1 1	45 45	0 0	0	0 0	0 0	0	C		0 0	2 3	0 0	0 0	0 0
20	Lenin	VIF,	141	1	1	40	0	0	0	0	0	U U	,	0	3	0	0	0
8	TSAKIRIS,	Shaun	м	1	0	45	0	0	0	0	0	C	)	0	0	1	0	0
12	PERRY, Jas		D	1	1	64	õ	Ő	ŏ	Õ	Ő	C		Õ	ŏ	2	2	1
7	AGUILERA		M	1	1	79	Õ	Õ	õ	Õ	0 0	C		Õ	1	0	0	0
16	DaSILVA,	-,	М	2	1	139	0	0	0	0	0	C		0	5	3	1	0
	Edvialdo														-	-		
10	MLADENC	ov,	М	3	2	157	0	0	0	0	0	C	)	0	0	3	0	0
	Stoian																	
6	BOLANOS	,	F	2	1	165	0	0	0	0	0	C	)	0	4	6	0	0
	Jonathan																	
24	VALLOW,	Scott	G	2	2	180	0	0	0	0	0	C	)	0	0	0	0	0
	~~~~~~~~~~		K			~~-	•			•				•		_	•	
4	SCHWEIT	ZER,	D	3	3	225	0	0	0	0	0	C)	0	0	5	0	0
10	Scott		3.6	•	0	000	•	•	0	•	0			•	0	-	,	•
13	BALL, Johr		M D	3	2	236	0	0	0 0	0 0	0 0	C		0 0	3 0	7 4	1 0	0 0
15	SANFILIPP Frankie	ΰ,	D	3	3	300	0	0	0	0	0	C)	0	0	4	0	0
	TOTALS			3	3	300	6	3	14	2	0	2		2	43	54	4	1
	NO	GOAL	KEEPE	<u>R G</u>	<u>P GS</u>	MIN	Gi	A	<u>svs</u>	GAA	<u>so</u>	w	L	PK	ATT	PKSCR		
	24	VALLO	DW,		33	300	3		10	1.00	0	2	1		0	0		
		Scott																
		TOTA	LS	3	33	300	3		10	1.00	0	2	1		0	0		
<u>RHINOS</u>		<u>GP</u>	W	L	<u>sow</u>	<u>SOL</u>	<u>sco</u>	RIN	<u>IG</u>	1 st	<u>2nd</u>	<u>от</u>	<u>PKs</u>	T	<u>'OT</u>	SHOTS		TOT
RECORD																		
HOME		3	2	0	0	1	RHI			2	4	0	0		6	RHINOS		43
ROAD		0	0	0	0	0	OPP	ONE	ENTS	2	1	0	1		4	OPPONE	NTS	37
TOTAL		3	2	0	0	0												
RH	HINOS WHI	EN:	w-	L-T							ADDIT	IONA	L STA	ATIS T	FICS			
	oring First (0]	RHINO							OPPO I	NENT	'S
	lowing First		1	-1				_	17		(CORNI	ER KIC	CKS		2		
	utshooting		1	-1					8				SIDES			1	2	
Op	oponent																	
	ots Are Tiec			-0					2		F	PENAL	TY KIC	CKS		C		
	utshot by Op			0-0					2		PENA	LTY K		SCOR	RED	C		
	ading at Ha			-0					53				DULS	-		5		
	ed at Halftin)-0					7				TION			1		
Tra	ailing at Hal	itime	1	-1					1			EJEC	TION	S		C)	
						S	CHEL	DULE	: & R ES	SULTS								
DAT	е орро	ONENT				LO	CATI	ON			W/1	6	sco	DRE		ATTEN	DANC	CE
8/24/0	_						ntier I		4		L		-1 (4-		3)		121	
0/44/0	JS Chica	igo rire	(101112)			110	uner 1	1 ICIC	4					· · · · ·		11,		
8/3/0		ago Fire Stars (M					ntier I				w	-	3-		-)	10,		
	5 Metro		ILS)		(USL1)	From		Field	1			-		-1	-)		547	

																	CAH	RDS
	<u>NO</u>	NAME		<u>PO</u>	<u>GP</u>	GS	MIN	<u>G</u>	<u>A</u>	PTS	WG	<u>OTG</u>	<u>PKA</u>	<u>PI</u>	<u>KS</u> <u>SH</u>	IT <u>FLS</u>	<u>C</u>	<u>E</u>
	23	GBEKE, (F	2	1	97	1	1	3	0	0	0	() 5	6 0	0	0
	13	BALL, Jol		Μ	2	2	204	1	1	3	0	0	1]	-		1	0
	18	LINES, A		Μ	2	1	126	1	0	2	0	0	1]		_	0	0
	8	EDOZIEN Connally	•	F	2	1	127	1	0	2	0	0	0	() 1	. 3	0	0
	7	DELICAT	ΓE,	F	2	2	196	1	0	2	0	0	1	() 7	5	0	0
	2	Matthew LEWIS, R		D	1	1	90	0	1	1	0	0	0	C) 1	. 1	0	0
	10	MENYO	NGAR,	М	2	2	177	0	1	1	0	0	0	() 5	5 2	0	0
	4	Johnny BERTZ, K	Cenney	D	2	2	210	0	1	1	0	0	1]	. 1	2	1	0
	27	BONSEU	, Tenywa	D	1	0	33	0	0	0	0	0	1	() C	0 (0	0
	26	CRAFT, I	Nate	D	1	1	45	0	0	0	0	0	0	0) C	0 (0	0
	30	AMBERS Mike	LEY,	F	1	0	51	0	0	0	0	0	1]	. 1	. 1	0	0
	9	HOWES,		М	2	2	159	0	0	0	0	0	0	C			0	0
	22	STEELE,		Μ	2	1	165	0	0	0	0	0	0	(0	0
	20	PALGUT		D	2	2	210	0	0	0	0	0	0	(0	0
	15	SANFILIF Frankie	PPO,	М	2	2	210	0	0	0	0	0	1]	. 1	. 3	1	0
	24	VALLOW	/, Scott	GK	2	2	210	0	0	0	0	0	0	() C	0 (0	0
		TOTALS	5		2	2	300	5	5	15	0	0	0	C) 3	9 54	3	1
		NO	GOALK			<u> </u>	_		<u>GA</u>	<u>svs</u>	GAA	<u>so</u>	w	L	PKATT			
		24	VALLO TOTAI			22 222			2 2	11 11	1.00 1.00	0 0	1 1	1 1	0 0	0 0		
			IOIAI	GL		<u> </u>	. 21	U	4	11	1.00	U	1	1	U	U		
	<u>RHINOS</u> RECORI		<u>GP</u>	w	L	<u>sow</u>	<u>SOL</u>	<u>sco</u>	RING	3	<u>1st</u>	<u>2nd (</u>	<u> DT P</u>	<u>Ks</u>	<u>tot</u>	SHOTS		<u>tot</u>
	HOME	-	2	1	0	0	1	RHIN	IOS		3	2	0	7	12	RHINOS		40
	ROAD		0	0	0	0	0	OPP	ONEN	ITS	1	0	0	7	8	OPPONE	NTS	28
	TOTALS	5	2	1	0	0	1											
		HINOS W			<u>V-L</u>							DDITIC	DNAL S	STATI	<u>STICS</u>			~
		coring Firs			-0				R	HINOS	<u>i</u>	~ ~				<u>OPPOI</u>		<u>s</u>
		llowing Fi			0-0					18			ORNER		5	10		
		Outshooting	g	1	-0					6			OFFSII	JES		9		
)pponent hots Are T	Sed	c)-0					7		וידת	NALTY	VICV		7	,	
		Outshot by)-0)-1					4		PENALI				5		
		eading at 1			L-0					4 30	1	- EIVAUI	FOUI		JKED	2		
		ied at Half)-0					30						2		
		railing at I)-0)-0					0			EJECTI			2		
		9					c					-						
							5	CHED	ULE C	& RESI	JLTS							
	DAT		PONENT				LO	CATIO	ON			W/		SCC		ATTI	ENDA	NCE
	8/2/		w England					TEC I				\mathbf{L})-0 (4-	5 PKs)		9,503	
	7/12	/06 Ne	w Hampsl	hire (US	SL-2)		PAE	TEC I	Park			W	7	5-	1		5,412	
- 1																		

NO 7 11 18 13 6 10	DIALLO, H LINES, Aa BALL, John SHIRLEY-I Stephen MENYON	ran n BLACK,	PC F F M M M	, 1 1 1	GP 2 2 3 2 2 2 3	CS 2 2 3 2 2 2 3	MIN 210 210 300 210 109 300	2 2 1 0 2 0	A 0 1 2 1	PTS 4 4 3 2 1 1	<u>wc</u> 1 0 1 0 0	0 0 0 0 0 0	<u>РКА</u> 0 0 0 0	<u>РКS</u> 0 0 0 0	5 <u>SHT</u> 7 13 9 9 1 7	FLS 5 6 3 9 2	CAR 0 1 1 1 0	EDS <u>E</u> 0 0 0 0 0 0 0 0 0 0 0 0 0
16	Johnny SCHEUFE	LE PI	M	ſ	2	0	46	0	0	0	0	0	0	0	1	2	2	0
29	KRAMER,		M		1	1	59		0	Ō	Ō	0 0	Õ	0	0	1	0	0
8	NOVAK, K		D		1	0	75		0	õ	ŏ	Ő	Ő	0	Ő	2	Ő	õ
28	BOLTON,		M		3	1	100		0	0	0	0 0	Ő	Ő	1	3	õ	ŏ
3	ALOISI, C		D		3	2	132		0	0	0	Ő	0	0	1	0	0 0	õ
12	PERRY, Ja		D		2	1	143	-	0	0	0	0	0	0	2	3	0	0
35	MARTINE		M		3	1	157		0	0	0	0	0	0	5	2	0	0
22	BURNS, Ke		IV.		2	1	165		0	0	0	0	0	0	1	1	0	0
30	HARRISO		G		2	2	210		0	0	0	0	0	0	0	0	0	0
4	BERTZ, Ke		D		3	3	235		0	0	0	0	0	0	3	8	0	0
27	BONSEU,		D		3	2	241	-	0	0	0	0	0	0	4	3	0	0
17	PALGUTA				3	3	263		0	0	0	0	0	0	2	0	0	0
11	TOTALS	., 50011	Ľ	,	3	3	300		5	15	2	Ő	0	Ő	72	55	6	Ő
	ютны				5	5	300	5	5	15	4	v	v	v	10	33	U	v
	<u>NO</u> 30 1	GOALKEE HARRISOI SANTOS, I TOTALS	N, Ch		<u>GР</u> 2 1 3	2 1 3	<u>MIN</u> 210 90 300	<u>GA</u> 1 4 5		5VS 12 3 15	<u>GAA</u> 0.43 4.00 1.50	1 0 1	<u>w</u> 2 0 2	L 1 0 1 1	<u>ркатт</u> 0 1 1	0 1 1		
RHIN		<u>GP</u>	<u>w</u>	L	<u>sow</u>	<u>SOL</u>	sco	DRING	<u>.</u>	<u>1st</u>	<u>2nd</u>	<u>от</u>	<u>PKs</u>	<u>T01</u>	<u>r</u> sho	OTS	<u>TC</u>	<u>)T</u>
REC			•		•	•					•		•	_				
HOM		3	2	1	0	0	RHI		—	1	3	1	0	5		NOS		72
ROAI TOT I		0 3	0 2	0 1	0 0	0 0	OPP	ONEN	15	2	3	0	0	5	OPI	PONENTS		37
	<u>RHINOS V</u> Scoring Fi Allowing I	irst Goal		<u>W-L</u> 1-0 1-1				RI	HIN 22	<u>105</u>	<u>ADD</u>	ITION	al sta Ier kic			DPPONEN 10	<u>ITS</u>	
	Outshootin Opponent	ng		1-1					18				FSIDES			8		
	Shots Are			0-0					0			PENA	LTY KIC	CKS		1		
	Outshot by	y Opponen	t	1-0					0		PEN	IALTY F	KICKS S	COREI	D	1		
	Leading a	t Halftime		1-0					55	5		F	OULS			53		
	Tied at Ha	lftime		0-0					6			CA	UTION	5		8		
	Trailing at	t Halftime		1-1					0			EJE	CTION	S		0		
							SCHE	DULE &	& R	ESULT	S							

DATE	OPPONENT	LOCATION	W/L	SCORE	ATTENDANCE
7/10/07	New England Revolution (MLS)	PAETEC Park	\mathbf{L}	4-2	8,551
6/26/07	Western Mass (USL-2)	PAETEC Park	W	2-1 (OT)	3,125
6/12/07	Long Island (PDL)	PAETEC Park	W	1-0	3,721

<u>NO</u> 6	<u>NAME</u> FITZPATRICK, Tigei	PO M	<u>GР</u> З	<u>GS</u> 3	MIN 300	<u>G</u> 1	<u>A</u> <u>PT</u> 0 2		<u>'G</u>)	OTG 0	<u>рка</u> 1	<u>PKS</u> 1	<u>SHT</u> 2	<u>FLS</u> 5	CAI <u>C</u> 2	RDS <u>E</u> 0
8	SALLES, Mauricio	F	2	2	158	1	0 2)	0	0	0	5	6	2	0
10	MENYONGAR, John	M	3	3	269	1	0 2		1	0	0	0	9	3	1	0
	KREAMALMEYER,	М	3	3	300	1	0 2)	0	0	0	5	1	0	0
4	Luke															
11	DIALLO, Hamad	F	2	0	54	1	0 2		1	1	0	0	6	1	0	0
9	DELICATE, Matthev	v F	3	1	166	0	2 2	()	0	0	0	2	3	0	0
15	ZE ROBERTO	Μ	3	3	205	0	1 1	()	0	0	0	0	6	1	0
7	GUPPY, Steve	М	2	0	66	0	1 1	()	0	0	0	3	2	0	1
16	EARLS, Danny	Μ	3	3	292	0	0 0	()	0	0	0	5	5	1	0
23	LOERA, Alfonso	D	2	2	210	0	0 0	()	0	0	0	1	3	0	0
17	PALGUTA, Scott	D	3	3	300	0	0 0	()	0	0	0	0	0	0	0
23	CRAFT, Nate	D	3	3	251	0	0 0)	0	0	0	0	2	0	0
13	BALL, John	D	3	3	248	0	0 0)	0	0	0	1	2	0	0
24	VALLOW, Scott	GK	2	2	210	0	0 0)	0	0	0	0	0	1	0
35	MARTINEZ, Rey And	rel M	2	0	26	0	0 0)	0	0	0	0	0	0	0
27	BONSEU, Tenywa	D	1	1	86	0	0 0)	0	0	0	0	3	1	0
20	SEVERS, Chad	F	1	0	19	0	0 0)	0	0	0	0	0	0	0
5	REYES, J.P.	D	1	0	7	0	0 0)	0	0	0	0	0	0	0
3	SEMBALUK Leigh	M	0	0	0	Õ	0 0		5	0	0	Õ	0	Õ	Õ	Ō
21	MILWARD, Evan	F	Ő	0	Õ	Õ	0 0)	0	Ō	0	0	Õ	Õ	Õ
1	MELIA, Tim	GK	Ő	0	0	Õ	0 0)	0	Ō	0	0	Õ	Õ	Õ
32	HARRISON, Chase	GK	Õ	0	0	0	0 0		5	0	0	0	0	0	0	0
02	TOTALS	0	3 3	3 3	300	5	4 14		2	ĩ	ĩ	ĩ	39	46	9	ĩ
		KEEPER DW, Scott LS	<u>GР</u> 3 3	<u>GS</u> З З	<u>MIN</u> 300 300	<u>да</u> 3 3	<u>svs</u> 9 9	<u>GAA</u> 0.90 0.90]	L 2	1 1 1	<u>pkat'</u> 0 0		<u>SCR</u> 0 0		
	<u>RHINOS</u> RECORD	<u>GP</u>	<u>w</u>	<u>L</u>	<u>SCOI</u>	RING	<u>1st</u>	<u>2nd</u>	<u>от</u>	<u>PKs</u>	<u>TOT</u>	SHO	OTS	<u>TO</u>	<u>)T</u>	
	HOME	2	2	0	RHING		1	3	1	0	5	R	HINOS		39	
	ROAD	1	0	1	OPPO	NENT	0	3	0	0	3	OP	PONEN	Т	30	
	TOTAL	3	2	1			0	6	1	0	8					
	<u>RHINOS WHEN:</u>	W-L							ADDI	TIONA	L STAT	TISTICS	5			
	Scoring First Goal	2-0					<u>RHINO</u>	S					OI	PONE	<u>NTS</u>	
	Allowing First Goal	0-1					11			CORN	ER KICH	ſS		16		
	Outshooting	1-0					8				SIDES			8		
	Opponent															
	Shots Are Tied	0-0					1			PENAL	TY KICI	ΧS		0		
	Outshot by Opponer	nt 1-1					1		PEN	ALTY K				0		
	Leading at Half-time						46				DULS			37		
	Tied at Half-time	1-1					9				TIONS			2		
	Trailing at Half-time	0-0					1				TIONS			0		
	-									-						
						RE	SULTS									
	ate Opponen vs RWB Adria-		core	Result	-	cord	GK				Goals				ndanc	е
	/10 USASA		2-1	W-OT	1	-0	Vallow	F	itzpat	rick (PK	I), Diall	o (OTG)		1,152		
6	/24 vs Pittsburgh-U	JSL2	3-0	W	2	2-0	Vallow	M	lenyo	ngar, S	alles, K	reamaln	neyer	3,526	6	
7	//1 @ DC United-l	MLS	0-2	Г	2	2-1	Vallow	N	one					2,752	2	

																			CAF	DS
<u>NO</u> 29	NAME ATIENC			<u>РО</u> F	<u>GP</u> 4	<u>GS</u> 3	MIN 351	<u>G</u> З	<u>A</u> 0	<u>PTS</u> 6	FG 1	<u>wg</u> 0	0TG	I	2 KA 1	<u>PKS</u> 0	<u>SHT</u> 13	<u>FLS</u> 4	<u>C</u> 0	<u>E</u> 0
12	GREGO			M	5	4	461	1	1	3	0	2	0		2	1	5	9	3	0
21 11	AMBER HEINS,		-	F M	5 4	5 2	479 305	0 1	3 0	3 2	0 0	0 0	0 0		0 0	0 0	3 8	2 3	1 1	0 0
4	BERTZ,			D	5	5	540	1	0	2	0	1	1		0	0	3	5	1	0
30	HARDE			D	3	3	300	1	õ	2	1	Ō	Ō		0	Ő	1	4	Ō	õ
	MENYC	-		F	4	3	375	0	1	1	0	0	0		0	0	9	5	3	0
10	Johnny																			
17	NURSE,	Chri	s	М	3	3	451	0	0	0	0	0	0		0	0	5	11	3	0
13	BALL, Jo			D	5	5	540	0	0	0	0	0	0		0	0	7	6	0	0
8	SALLES			F	3	2	264	0	0	0	0	0	0		0	0	16	7	1	0
22	KENTO			D	4	3	318	0	0	0	0	0	0		0	0	0	7	0	0
24 5	VALLO			GK D	2 3	2 3	240 226	0 0	0 0	0 0	0 0	0 0	0 0		0 0	0 0	0 0	1 3	1 0	0 0
5 7	SANCH LOREI,			M	3 1	1	120	0	0	0	0	0	0		0	0	2	2	0	0
27	SHORT,			D	3	3	255	0	0	0	0	ő	0		0	0	2	2	1	0
16	EARLS,			M	3	3	205	Ő	Õ	õ	Õ	õ	Ő		0	õ	1	1	0	Õ
6	FITZPA			M	2	Õ	112	Ő	Õ	Õ	Õ	Õ	Õ		Õ	Õ	3	0	Õ	Ő
2	SARKO			D	3	0	80	0	0	0	0	0	0		0	0	1	3	0	0
15	ROBER	TO, Z	е	М	2	1	53	0	0	0	0	0	0		0	0	1	1	0	0
1	MELIA,			GK	3	3	300	0	0	0	0	0	0		0	0	0	0	0	0
	TOTAL	ıS			5	5	540	Z	5	19	2	2	1		3	1	83	79	15	0
	<u>NO</u>		OALKEEP		<u>GP</u>	<u>GS</u>	MIN		A	<u>SVS</u>	<u>GAA</u>	<u>so</u>		L	Т	1	<u>PKATT</u>	PKSCR		
	24		ALLOW, Sc	cott	2	2	240		2	8	0.75	0	1	0	1		1	1		
	1		IELIA, Tim OTALS		3 5	3 5	300 540		4 6	13 21	1.10 1.08	0 0	1 2	1 1	1 2		0 1	0 1		
		-	OTALS		J	5	540		0	61	1.00	U	4	•	6		•	•		
				a b		-	-				hron d								-	
	HOME		ECORD	<u>GP</u> 4	<u>w</u> 2	<u>L</u> 0	<u>T</u> 2	SCO RHIN		_	<u>st 2nd</u> 1 5	<u>OT</u> 1	PKs		<u>TOT</u> 7		SHOTS RHINOS	<u>TOTA</u> 83		
	ROAD			4	0	1	0	OPPO			3 4	0	1		7		PONENTS			
	TOTA	L		5	2	1	2	0110	, , , , , , , , , , , , , , , , , , ,		5 1	Ū			1	01				
	RHINC			-	<u> </u>							AD	DITION	AL	STATI	<u>STICS</u>				
	Scoring				-0-1						INOS		000				<u>OP</u>	PONENI	<u>'S</u>	
	Allowin				-1-1 -0-2						34 16			FSII	KICKS			27 15		
	Shots A	-	Opponent ed		-0-2 0-0						3				KICKS			15		
			Opponent		0-1						1	PE	NALTY					1		
			Ialf-time		0-0						79			OU				95		
	Tied at				-0-1						16				ONS			11		
	Trailing	g at H	alf-time	0	-1-1						0		EJE	CTI	ONS			1		
									I	RESUL	TS									
Ga	nme I	Date	(Oppone	nt		Sco	re	1	Result	Recor	d	GK	G	oals			Atten	lance	
	1	6/9	vs. Pittsk	ourgh (U	JSL-2)	1	-1 (4-2	pk's))	Т	0-0-1	Va	llow	A	tieno			2,723		
	26	6/16	vs. Clev	eland (U	JSL-1)		2-1	ot		w	1-0-1	Va	llow	H	eins, B	ertz		2,788		
	36	6/30	vs. Colu	mbus (N	/ILS)	1	-1 (5-3	pk's))	т	1-0-2	Me	lia	H	eins			6,098		
	4	7/7	vs. Wilm	ington ((USL-2)		2-	1		w	2-0-2	Me	lia	A	tieno, (Gregor		3,598		
	57	/21	at DC Ur	nited (M	LS)		2-	1		Г	2-1-2	Me	lia	A	tieno			2,456		

																CAI	RDS
NO	NAME	PO	GP	GS	MIN	G	A	PTS	FG	WG	OTG	PKA	PKS	SHT	FLS	<u>c</u>	E
13	ROSENLUND, Tyler	м	3	3	262	2	0	4	1	1	0	0	0	5	3	0	0
4	PITCHKOLAN, Aaron	Μ	3	3	250	1	2	4	0	0	0	0	0	1	5	1	0
25	NUNEZ, Tino	Μ	2	1	82	1	0	2	1	1	0	0	0	7	0	0	0
8	FRANKS, Jamie	Μ	2	2	179	1	0	2	0	0	0	1	1	2	0	0	0
9	SPICER, Darren	Μ	1	0	28	1	0	2	0	0	0	0	0	1	0	0	0
11	HEINS, Ryan	D	3	3	242	0	1	1	0	0	0	0	0	1	5	0	0
7	HAMILTON, Anthony	F	3	3	270	0	1	1	0	0	0	0	0	6	4	0	0
12	ROBERTS, Troy	D	3	3	270	0	0	0	0	0	0	0	0	0	1	0	0
15	SANFILIPPO, Frankie	D	3	3	270	0	0	0	0	0	0	0	0	0	0	0	0
28	GREENFIELD,	D	2	2	180	0	0	0	0	0	0	0	0	1	1	0	0
	Jonathan			•			~		•	•							
5	MOTAGALVAN,	Μ	2	2	174	0	0	0	0	0	0	0	0	1	2	0	1
	Alfonso	P	•	•	100	0	~	•	•	•	0	•	0	0	0	•	~
2	BELLAMY, Tyler	D	2	2	180	0	0	0	0	0	0	0	0	0	0	0	0
20	GORE, T.J.	D	1	1	90	0	0	0	0	0	0	0	0	0	0	0	0
27	BENNETT, Ian	F	1	1 0	75	0	0 0	0	0	0	0	0 0	0	1	1	0	0
16 10	VERSAILLES, Kenold	M M	2 1	0	64 8	0 0	0	0 0	0 0	0 0	0 0	0	0 0	0 0	2 1	0 0	0 0
	AGUILAR, Carlos	F	1	1	8 1	0	0	0	0	0	0	0	0	0	0	0	0
18 3	KISSI, Issac	r D	1	0	1	0	0	0	0	0	0	0	0	0	1	0	0
1	WEST, Adam KITSON, Neil	GK	1	1	90	0	0	0	0	0	0	0	0	0	0	0	0
24	VALLOW, Scott	GK	1	1	90 90	0	0	0	0	0	0	0	0	0	0	0	0
24	TOTALS	GK	3	3	270	6	4	16	2	2	0	1	1	26	27	1	1
			5	J	210	Ū	-	10	-	-	Ū	-	•	20		•	•
	<u>NO</u> <u>GOALKEEPER</u>		<u>GP</u>	<u>GS</u>	MIN	GA	<u>s</u> ,	7 <u>S</u>	GAA	<u>so</u>	w	L	<u>T</u>	<u>PKATT</u>	PKS	<u>CR</u>	
	24 VALLOW, Scott		2	2	180	2	3	3	1.00	1	1	1	0	0	0		
	1 KITSON, Neil		1	1	90	0	-	-	0.00	1	1	0	0	0	0		
	TOTALS		3	3	270	2	4	1	0.67	2	2	1	0	0	0		
	RHINOS RECORD	GF	<u>w</u>	L	<u>T</u>	SCORI	ING	lst	2 nd 2	ОТ	PKs	TOT	SHC	TS	TOTA	٤L	
	HOME	2	2	0	0	RHINO	S	4	2	0	1	6	R	HINOS	26		
	ROAD	1	0	1	0	OPPON	JENT	1	1	0	0	2	OPF	ONENTS	31		
	TOTAL	3	2	1	0												
	RHINOS WHEN:	,	<u> W-L-T</u>							ADD	<u>ITION</u> A	<u>l stati</u>	<u>STICS</u>				
	Scoring First Goal	-	2-0-0					RHIN	<u>os</u>					<u>OP</u> F	ONENT	<u>'S</u>	
	Allowing First Goal		0-1-0					12			CORNE	ER KICKS			19		
	Outshooting Opponent		2-0-0					1			PENAL	FY KICKS	5		0		
	Shots Are Tied		0-0-0					1		PEN	JALTY KI	CKS SCC	ORED		0		
	Outshot by Opponent		0-1-0					27			FC	ULS			19		
	Leading at Half-time		2-0-0					1				TIONS			0		
	Tied at Half-time		0-0-0					1			EJEC	TIONS			0		
	Trailing at Half-time		0-1-0														
							RES	ULTS	S								
							0		-								

Date	Opponent	Score	Result	Record	GK	Goals	Attendance
6/15	Dayton Dutch Lions (PDL)	2-0	W	1-0-0	Vallow	Nunez, Franks	3,127
6/22	Pittsburgh Riverhounds (USL2)	3-0	w	2-0-0	Kitson	Rosenlund (2), Pitschkolan	1,788
6/29	at Columbus Crew (MLS)	2-1	L	2-1-0	Vallow	Spicer	1,790

														D	K's
NO.	NAME	POS	YRS	GP	GS	MIN	G	A	PTS	SHOTS	FLS	С	Е	G	A A
10	AGUILAR, Carola	M	10	1	0	8	0	0	0	0	1	0	0	0	0
7	AGUILERA, "Pato"	М	04-05	4	0	148	0	0	0	2	0	0	0	0	0
10/9	ALLNUTT, Yari	Μ	98-00,	9	8	998	3	0		16	11	2	0	0	0
			04												
15	ALLEN, Howard	F	96	1	0	26	0	0	0	1	1	0	0	0	0
3	ALOISI, Chris	D	07	3	2	132	0	0	0	1	0	0	0	0	0
30	AMBERSLEY, Mike	F	06, 09	6	5	530	0	3	3	3	3	1	0	1	1
1	ANDRACKI, Billy	GK	96-03	9	9	927	0	0	0	0	1	1	0	0	0
3	ASHE, Tim	D	96	1	0	7	0	0	0	1	0	0	0	0	0
29	ATIENO, Tai	F	09	4	3	351	3	0	6	13	4	0	0	0	1
13	BALL, John	Μ	00, 05-	16	15	1,498	1	3	5	27	30	5	0	0	0
10		-	07-09	•	-	100	•	•	•		•	•	•	•	•
16	BANKOV, Kalin	D	01-02	2	1	108	0	0	0	1	0	0	0	0	0
2	BELLAMY, Tyler	D	10	2	2	180	0	0	0	0	0	0	0	0	0
27	BENNETT, Ian	F	10	1	1	75	0	0	0	1	1	0	0	0	0
4,44	BERTZ, Kenney	D	06-09	10	10	965	1	1	3	7 12	15	2 0	0	1 0	1
20 6	BIELLO, Mauro	M F	99 05	5 2	5 1	489 165	2 0	1 0	5 0	12 4	1 6	0	0 0	0	0 0
28	BOLANOS, Jonathan BOLTON, Josh	r D	05	3	1	105	0	0	0	4 1	3	0	0	0	0
28	BONSEU, Tenywa	D	05-07	3 7	5	484	0	1	1	1 7	10	3	0	0	1
22	BURNS, Kevin	M	03-01	2	1	464 165	0	0	0	1	10	0	0	0	0
15	CARRIERI, Chris	F	01	3	3	300	0	0	0	10	3	1	0	0	0
17	CARABAJAL, Mauro	F	04	2	2	180	1	1	3	3	3 7	0	0	0	0
8	COMMODORE, Fred	F	03	2	0	47	1	0	2	1	1	0	Ő	0	Ő
26,2	CRAFT, Nate	D	06, 08	4	4	296	0	0	0	0	2	0	õ	0	õ
16	DaSILVA, Edvialdo	M	00,00	2	1	139	0	Ő	0	5	3	1	õ	Ő	õ
20/7	DALIGCON, Nate	M	97-01	10	7	680	0	0	0	11	18	1	õ	Ő	õ
17	DAUDA, Fuseini	D	96-97,	7	7	638	õ	Ő	Ő	1	19	2	õ	0	Õ
	,	_	01	-	-		· ·	Ū.	· ·	-		-	•	•	•
11	DEBRAH, Kofi	F	96	2	1	92	0	0	0	7	2	0	0	0	0
13	DELGADO, Noah	М	04	1	0	75	0	0	0	2	2	0	0	0	0
7	DELICÂTE, Matthew	F	06-08	7	5	572	3	2	8	16	13	0	0	0	1
3	DEMMIN, Craig	D	98-00,	14	14	1,302	1	0	2	1	12	3	0	0	0
	-		02-04												
11	DIALLO, Hamed	F	07-08	4	2	364	3	0	6	19	7	1	0	0	0
24	DIETRICH, Kirk	F	98-99	3	1	97	0	0	0	1	3	0	0	0	0
2	DiNUNZIO, Ryan	D	03	1	0	45	0	0	0	0	3	0	0	0	0
16	EARLS, Danny	Μ	08-09	6	6	497	0	0	0	6	6	1	0	0	0
8	EDOZIEN, Connally	F	06	2	1	127	1	0	2	1	3	0	0	0	0
6	FITZPATRICK, Tiger	М	08-09	5	3	412	1	0	2	5	6	2	0	0	0
8	FRANKS, jamie	М	10	2	2	179	1	0	2	2	0	0	0	1	1
24	FULLER, Ian	F	03-04	2	2	135	0	0	0	1	3	0	0	0	0
23	GBEKE, Charles	F	06	2	1	97	1	1	3	5	0	0	0	0	0
22	GERVAIS, Gabriel	D	00-01	1	0	5	0	0	0	1	3	0	0	0	0
18	GLENN, Jimmy	F	97-00	4	3	276	2	0	4	6	3	0	0	0	0
20	GORE, T.J.	M	10	1	1	90	0	0	0	0	0	0	0	0	0
28	GREENFIELD, Jonathan	D	10	2	2	180	0	0	0	1	1	0	0	0	0
12	GREGOR, Adrew	M	08-09	5	4	461	1	1	3	5	9	3	0	1	2
7	GUPPY, Steve	M	08	2	0	66 480	0	1	1	3	2	0	1	0	0
7	GUTIERREZ, Henry	M	96-97	5	5	482	1	3	5	12	13	1	0	0	0
7	HAMILTON, Anthony	F	10	3	3	270	0	1	1	6	4	0	0	0	0
30	HARDEN, TY	D	09	3	3	300	1	0	2	1	4	0	0	0	0
27 30	HARDY, Tim	D	98-00 07	7	6	574	1 0	1 0	3	11 0	11 0	2 0	0	0 0	0 0
30 12	HARRISON, Chase HAYES, David	GK M	07 03	2 2	2 2	210 180	1	0	0 2	0 3	1	0	0 0	0	0
12	HEINS, Ryan	M	03	2 7	⊿ 5	180 547	1	1	2 3	3 9	8	1	0	0	0
3	HOUSER, Nate	D	97	2	5 1	125	0	0	0	9 1	8 7	2	0	0	0
0			01	4	1	140	0	0	U	1	1	4	U	U	0

														РК	-
NO.	NAME	POS	YRS	GP	GS	MIN	G	A	PTS	SHOTS	FLS	C	E	G	A
9	HOWES, Greg	F	05-06	4	4	344	0	1	1	6	8	1	0	0	0
9	KELLY, Danny	M	96	1	1	76	0	0	0	0	1	1	0	0	0
16	KENNEL, Chris	D	96-97	4	1	137	1	0	2	0	2	0	0	0	0
22	KENTON, Darren	D	09	4	3	318	0	0	0	0	1	1	0	0	0
12 13	KIRMSE, Mike	D	97-01	8	5 0	556	1	2 0	4 0	5 0	10	1	0	0	0 0
13	KIROV, Nasho	M F	01 10	1 1	0	8 1	0 0	0	0	0	0 0	0 0	0 0	0 0	0
18	KISSI, Isaac KITSON, Neal	GK	10	1	1	90	0	0	0	0	0	0	0	0	0
27	KOETTERS, Kevin	D	97	2	2	190	0	0	0	2	5	1	0	0	0
29	KRAMER, Danny	M	07	1	1	59	0	0	0	0	1	0	0	0	0
4	KREAMALMEYER, Luke	D	01	3	3	300	1	Ő	2	5	1	0	Ő	0	0
5	LAVRYNENKO, Yuri	M	02-03	1	1	105	Ō	Õ	0	1	3	Ő	õ	Ő	0
2	LEWIS, Ricky	D	06	1	1	90	Õ	1	ĩ	1	1	Õ	Õ	Õ	Õ
18	LINES, Aaran	M	06-07	5	4	406	2	1	5	13	5	1	Õ	1	1
23	LOERA, Alfonso	D	08	2	2	210	0	0	0	1	3	0	0	0	0
7	LOREI, Andrew	М	09	1	1	120	0	0	0	2	2	1	0	0	0
9	LOWE, Onandi	F	00	2	1	127	1	0	2	4	3	0	0	0	0
21	MARINARO, Hector	М	96	4	3	265	1	4	6	14	0	0	0	0	0
35	MARTINEZ, Rey	М	05, 07	6	2	228	0	0	0	6	2	0	0	0	0
10	McKAY, Yogi	М	96-98	8	8	837	4	1	9	5	16	1	0	0	0
1	MELIA, Tim	GK	08-09	3	3	300	0	0	0	0	0	0	0	0	0
6	MENDES, Carlos	D	03-04	5	5	343	0	1	1	1	7	1	0	0	0
10	MENYONGAR, Johnny	Μ	06-09	12	11	1,115	1	3	5	30	13	4	0	0	0
19	MILLER, Doug	F	96-99,	14	8	1,139	7	3	17	50	16	8	0	0	0
			03-05												
4	MINOTT, Leon	D	96-97	3	1	153	0	0	0	1	0	0	0	0	0
22	MITCHELL, Jamel	F	01,03	1	0	1	0	1	1	0	0	0	0	0	0
10	MLADENOV, Stoian	Μ	01-03,	6	4	362	2	1	5	6	5	0	0	0	0
5	MOTAGALVAN,	м	05 10	2	2	174	0	0	0	1	2	0	1	0	0
5	Alfonso	141	10	4	4	114	0	0	0	1	4	0	1	0	0
15	NASH, Martin	м	00-02	5	5	453	2	1	5	9	5	1	0	0	0
8	NOVAK, Kevin	D	00-02	1	0	75	0	Ō	0	0	2	0	Ő	0	0
25	NUNEZ, Tino	F	10	2	1	82	1	õ	2	7	0	0	õ	0	0
17	NURSE, Chris	M	09	3	3	451	Ō	Õ	Ō	5	11	3	Õ	Ő	0
9	PACO, Viktor	F	03	1	1	61	1	Õ	2	1	3	0	Õ	Õ	0
20/17	PALGUTA, Scott	D	05-08	11	10	1008	1	Õ	2	5	6	Õ	Õ	Õ	Õ
12	PERRY, Jason	D	05,07	3	2	207	Ō	0	0	2	5	2	1	0	0
16	PILARSKI, Ian	М	04	1	0	75	0	0	0	2	1	0	0	0	0
4	PITCHKOLAN, Aaron	М	10	3	3	250	1	2	4	1	5	1	0	0	0
2	RESTREPO, Andrew	D	99-01	5	4	409	0	0	0	0	6	1	0	0	0
5	REYES, J.P.	D	08	1	0	7	0	0	0	0	0	0	0	0	0
6,2	RIVAS, Rene	D	96-97, 05	7	7	637	2	0	4	10	17	0	0	0	0
15	ROBERTO, Ze	м	08-09	2	1	53	0	0	0	1	1	0	0	0	0
13	ROSENLUND, Tyler	M	10	3	3	262	2	Ő	4	5	3	Ő	õ	0	0
8	SALLES, Mauricio	F	08-09	5	4	322	1	Õ	2	5	13	2	Õ	Ő	0
5	SANCHO, Brent	D	09	3	3	226	0	Õ	0	0	3	0	Õ	Õ	Õ
15	SANFILIPPO, Frankie	D	05-06,	8	8	780	Õ	Õ	õ	1	3	1	Õ	ĩ	1
		_	10	5	5		5	5	5	-	5	-	5	-	-
1	SANTOS, Nuno	GK	07	1	1	90	0	0	0	0	0	0	0	0	0
2	SARKODIE, Kwame	м	09	3	0	80	0	0	0	1	3	0	0	0	0
16	SCHEUFELE, P.J.	м	07	2	0	46	0	0	0	1	2	2	0	0	0
4	SCHWEITZER, Scott	D	98-03,	17	17	1407	1	1	3	5	8	6	2	0	0
			05												
20	SEBRANGO, Eduardo	F	00	2	2	180	0	0	0	2	0	0	0	0	0
9/11	SEDGEWICK, Bill	D	99-05	14	13	1,141	0	2	2	13	23	5	0	0	0

NO	51 # B.#T	POS	YRS	GP	GS	MIN	G	A	PTS	SHO	me	FLS	С	Е	P G	K's A
NO . 26	NAME SEMEDO, Carlos	D	04	2	1	110	0	А 0	0	эно 0	19	1 1	0	E	0	А 0
20	SEVERS, Chad	F	08	1	Ō	19	Ő	Ő	Ő	0		0	0	Ő	Ő	Ő
6	SHIRLEY-BLACK,	M	07	2	2	109	0 0	1	ĩ	1		2	Õ	Õ	Õ	Õ
Ū	Stephen		•-	-	_		C C	-	-	-		-	C C	Ū	•	•
27	SHORT, Nano	М	09	3	3	255	0	0	0	1		1	0	0	0	0
9	SIMMONDS, Greg	F	02	1	1	54	0	0	0	5		0	0	0	0	0
5/14	SMOTRICH, Yurij	D	96-97	6	6	573	0	0	0	0		11	0	0	0	0
9	SPICER, Darren	F	10	1	0	28	1	0	2	1		0	0	0	0	0
25	STEBBINS, Dan	F	00,02	2	2	157	0	1	1	8		17	3	0	0	0
22	STEELE, Jonny	Μ	06	2	1	165	0	0	0	6		4	0	0	0	0
23	STEENKAMP, Lenin	Μ	96-05	18	16	1,576	3	0	6	45		32	2	0	0	0
22	STUART, Darrell	F	96-97	2	0	47	0	0	0	0		0	0	0	0	0
7	SUAREZ, Temoc	Μ	02-03	4	3	273	1	3	5	9		6	1	0	0	0
20	TANNER, Jimmy	F	01-02	2	0	70	0	0	0	2		2	0	0	0	0
8	TANNER, Tommy	Μ	96-02	16	15	1,363	1	1	3	13		34	4	1	0	0
26	TILLEY, Darren	F	98-00	7	6	591	3	1	7	10	1	19	4	0	0	0
10	TROUT, Ryan	M	04	2	2	135	0	0	0	4		0	0	0	0	0
16	TSAKIRIS, Shaun	M	03-05	5	3	237	0	0	0	7		4	2	0	0	0
15	VALENCIA, Gabe	F	03	1	1	72	0	0	0	0		0	0	0	0	0
24	VALLOW, Scott	GK	00-02,	14	14	1,320	0	0	0	0		0	1	0	0	0
			05-10	•	•		•	•	•	•		•	•	•	•	•
16	VERSAILLES,Kenold	M	10	2	0	64	0	0	0	0		2	0	0	0	0
11	VIGNJEVIC, Nikola	M	97	2	2	137	0	2	2	4		0	0	0	0	0
14/5	VILLAGRA, Gustavo	M	96-97	3	3	293	0	0	0	1		6	1	0	0	0
6	WALTON, Mali	D	97-02	8	6	563	0	1	1	1		9	1	0	0	0
3	WEST, Adam	D F	10	1 8	0 8	1	0	0 0	0	0		1 20	0 2	0 0	0 0	0 0
21	WILSON, Kirk	г	01-02, 05	8	8	790	4	0	8	16		20	4	0	0	0
25	WILSON, John	D	03	1	1	90	0	0	0	0		1	0	0	0	0
18	WOLYNIEC, John	F	01	1	1	90	0	0	0	3		1	0	0	0	0
12	WOOLFOLK, Corey	F	01	3	2	182	0	0	0	3		2	0	0	0	0
17	WRIGHT, David	D	04	3	3	300	õ	Ő	Ő	2		2	1	Ő	Ő	Ő
58	ZAVALA, Carlos	D	98-02	4	1	147	0 0	Ő	Õ	2		0	Ō	Õ	Õ	Õ
15	ZE ROBERTO	M	08	3	3	205	Õ	1	1	0		6	1	0	Õ	Õ
				-	-											
													SHO	ото	UT/P	K's
NO.	NAME	GP/GS	YRS	SVS	GA	MIN	GAA	SC	с ,	w	L	Т	svs	G	w	L
1	ANDRACKI, Billy	10/8	96-03	61	14	927	1.35	1		6	2	0	0	0	0	0
30	HARRISON, Chase	2/2	07	12	1	210	0.43	1		2	0	0	0	0	0	0
1	KITSON, Neal	1/1	10	1	0	90	0.00			1	0	0	0	0	0	0
1	MELIA, Tim	3/3	08-09	13	4	300	1.10			1	1	1	0	0	0	0
25	ONSTAD, Pat	8/8	98-99,	34	10	706	1.27	2		6	2	0	0	0	0	0
			01-02													
1	SANTOS, Nuno	1/1	07	3	4	90	4.00			0	1	0	0	0	0	0
0	THOMPSON, Rett	1/1	96-99	14	0	90	0.00			1	0	0	0	0	0	0
24	VALLOW, Scott	14/14	00-02,	52	16	1,320	1.09	2		7	6	2	2	6	0	2
		o (o	05-10		•								•			•
22	ZAGAR, Theo	3/3	04	12	2	300	0.60	1		1	1	1	2	1	1	0
										-						
	RECORD		W	LJ	C	SCORIN	IG	1 st	2 nd	ОТ	тот					
	Rhinos		25	12 5	5	Rhinos		22	39	8	69					

Opponents

18 31 2

51

12

25 5

Opponents

TEAM	SHOTS			
Rhinos	597			
Opponent	421			
RHINOS WHEN:	W-L-T		ADDITIONAL STATISTICS	
		RHINOS		OPP
Scoring First Goal	15-2-1			
Allowing First Goal	6-10-4			
5		231	CORNER KICKS	225
Outshooting Opponent	9-1-4	141	OFFSIDES	98
Shots are Tied	2-2	8	PENALTY KICKS	3
Outshot by Opponent	9-9-1	5	PENALTY KICKS SCORED	3
Leading at Halftime	7-8-1	649	FOULS	615
Tied at Halftime	10-1	88	CAUTIONS	65
Trailing at Halftime	3-7	6	EJECTIONS	2


<u>YEAR</u>	<u>DATE</u>	<u>RND</u>	<u>OPPONENT</u>	<u>SCORE</u>	<u>W/L/T</u>	<u>REC</u>	<u>GOALIE</u>	<u>SCORERS</u>	<u>ATT</u>
1996	7/31		Fort Meyers-PDL	2-0	w	1-0	Andracki	Marinaro, Steenkamp	6,149
	9/7	QF	Tampa Bay Mutiny-MLS	4-3ot	W	2-0	Andracki	Gutierrez, Kennel, Miller(2)	12,428
	10/12	SF	Colorado Rapids-MLS	3-0	w	3-0	Thompson	Miller (2), Steenkamp	12,179
	10/30	FIN	DC United-MLS	0-3	L	3-1	Andracki	None	7,234
1997	7/8		Mid Michigan Bucks-PDL	3-2ot	w	4-1	Andracki	Tanner, Glenn(2)	616
	8/1		Tampa Bay Mutiny-MLS	0-1	L	4-2	Andracki	None	8,781
1998	7/1		Western Mass Pioneers-D3	3-1	w	5-2	Onstad	Miller, Allnutt	2,156
	7/7		Columbus Crew-MLS	1-2ot	L	5-3	Onstad	Tilley	9,287
1999	6/30		New York Freedoms-PDSL	2-1ot	w	6-3	Andracki	Biello, Tilley	7,131
	7/14 8/11	QF	Chicago Fire-MLS Dallas Burn-MLS	1-0 2-1ot	w w	7-3 8-3	Onstad Onstad	Allnutt Kirmse, Biello	10,107 10,730
	9/1	₹- SF	Columbus Crew-MLS	3-2	w	9-3	Onstad	Schweitzer, Tilley, Hardy	2,109
	9/14	FIN	Colorado Rapids-MLS	2-0	w	10-3	Onstad	Allnutt, Miller	4,455
2000	6/14		Pittsburgh Riverhounds-"A"	2-1	w	11-3	Andracki	Lowe, Nash	1,626
	7/26		DC United-MLS	0-3	L	11-4	Vallow	None	3,186
2001	7/2		Hershey Wildcats-"A"	0-1	L	11-5	Vallow	None	8,631
2002	6/26		Des Moines Menace-PDL	3-2ot	w	12-5	Onstad	Nash, Wilson, Steenkamp	8,485
	7/17		Kansas City Wizards-MLS	2-3ot	L	12-6	Onstad	Suarez, Wilson	4,665
2003	7/16		New Hampshire-PSL	4-1	w	13-6	Andracki	Commodore,Paco ,Mladenov,Hayes	7,461
	8/6		New England Revolution- MLS	1-2	L	13-7	Andracki	Mladenov	2,200
2004	6/30		Chicago Fire Reserves- PDL	1-0	w	14-7	Zagar	Demmin	7,654
	7/20		New England Revolution- MLS	2-1 pks	Т	14-7-1	Zagar	Wilson	1,512
	8/4	QF	Charleston Battery-"A"	0-1	L	14-8-1	Zagar	None	7,016
2005	7/13	Rnd 3	Virginia Beach Mariners- USL	2-1	w	15-8-1	Vallow	Rivas, Wilson	7,838
	8/3	Rnd 4	MetroStars-MLS	3-1	w	16-8-1	Vallow	Palguta, Carabajal, Rivas	10,547
	8/25	QF	Chicago Fire-MLS	1-2 pks	т	16-8-2	Vallow	Miller	11,121

				~~~~	/- /		~ ~		
<u>YEAR</u>	<u>DTE</u>	<u>RND</u>	<u>OPPONENT</u>	<u>SCORE</u>	<u>W/L/T</u>	<u>REC</u>	<u>GOALIE</u>	SCORERS	<u>ATT</u>
2006	7/12	Rnd 3	New Hampshire Phantoms- USL2	5-1	w	17-8-2	Vallow	Ball, Delicate, G beke, Edozien, Lines	5,412
	8/2	Rnd 4	New England Revolution- MLS	0-1pks	т	17-8-3	Vallow	None	9,503
2007	6/12	Rnd 1	Long Island Rough Riders- PDL	1-0	w	18-8-3	Harrison	Delicate	3,721
	6/26	Rnd 2	Western Mass Pioneers- ULS2	2-1	w	19-8-3	Harrison	Delicate, Lines	3,125
	7/10	Rnd 3	New England Revolution- MLS	2-4	L	19-9-3	Santos	Diallo (2)	8,551
2008	6/10	Rnd 1	RWB Adria-USASA	2-1ot	w	20-9-3	Vallow	Fitzpatrick, Diallo	1,152
	6/24	Rnd 2	Pittsburgh Riverhounds- USL2	3-0	w	21-9-3	Vallow	Menyongar, Salles, Kreamalmeyer	3,526
	7/1	Rnd 3	DC United-MLS	0-2	L	21-10-3	Vallow	None	
2009	6/9	Rndl	Pittsburgh Riverhounds – USL2	1-1 (4-2 pk's)	Т	21-10-4	Vallow	Atieno	2,723
	6/16	Rnd 2	Cleveland City Stars (USL-1)	2-1 ot	w	22-10-4	Vallow	Heins, Berta	2,788
	6/30	Rnd 3	Columbus Crew (MLS)	1-1 (5-3 pk's)	т	22-10-5	Melia	Heins	6.098
	7/7	QF	Wilmington Hammerheads	2-1	w	23-10-5	Melia	Atieno, Gregor	3,598
	7/21	SF	DC United	1-2	L	23-11-5	Melia	Atieno	2,456
2010	6/15	Rnd 3	Dayton Dutch Lions (PDL)	2-0	w	24-11-5	Vallow	Nunez, Franks	3,127
	6/22	Rnd 4	Pittsburgh RiverHounds	3-0	w	25-11-5	Kitson	Rosenlund (2) Pitchkolan	1,788
	6/29	QF	Columbus Crew (MLS)	2-1	$\mathbf{L}$	25-12-5	Vallow	Spicer	1,790

RANK	GAMES		RANK	GAMES		RANK	MINUTES PLAYED	
KANK	PLAYED		NAME	STARTED		KANK	WIINUTES PLATED	
1	Lenin Steenkamp	18	1	Scott Schweitzer	17	1	Lenin Steenkamp	1,576
2	Scott Schweitzer	17	2	Lenin Steenkamp	16	2	John Ball	1,498
3	Tommy Tanner	16	3t	Tommy Tanner	15	3	Scott Schweitzer	1,407
4	John Ball	16		John Ball	15	4	Tommy Tanner	1,363
5t	Doug Miller	14	5t	Craig Demmin	14	5	Scott Vallow	1,320
	Bill Sedgewick	14		Scott Vallow	14	6	Craig Demmin	1,302
	Craig Demmin	14	7	Bill Sedgewick	13	Z	Doug Miller	1,139
	Scott Vallow	14	8t	John Menyongar	11	8	John Menyongar	1,115
9	John Menyongar	12	9	Kenney Bertz	11	9	Bill Sedgewick	1,092
10	Scott Palguta	11	10	Scott Palguta	10	10	Scott Palguta	1,008
_	DOINTS			CONS			лестепе	
1	POINTS	17	1	GOALS	7	1	ASSISTS	4
1 2	Doug Miller	17 9	1 2t	Doug Miller	7 4	1 2t	Hector Marinaro	4 3
⊿ 3t	Yogi McKay Matthew Delicâte	9 8	<u>∠</u> t	Yogi McKay Kirk Wilson		<b>4</b> t	Henry Gutierrez	3
31	Kirk Wilson	о 8	4t	Darren Tilley	4 3		Doug Miller Johnny Menyongar	3
5	Darren Tilley	8 7	41	Yari Allnutt	3		Mike Ambersley	3
6t	Hector Marinaro	6		Lenin Steenkamp	3		Temoc Suarez	3
01	Yari Allnutt	6		Matthew Delicâte	3	7t	Matthew Delicate	2
	Lenin Steenkamp	6		Kirk Wilson	3	11	Temoc Suarez	2
	Kirk Wilson	6		Tai Atieno	3		Nikola Vignjevic	2
	Tai Atieno	6		Hamed Diallo	3		Mike Kirmse	2
	Hamed Diallo	6		Hamed Diano	0		Bill Sedgewick	2
	Hamed Diano	0					Aaron Pitchkolan	2
	SHOTS			FOULS			GOALKEEPER	<u> </u>
							WINS	
1	Doug Miller	50	1	Tommy Tanner	37	1	Scott Vallow	7
2	Lenin Steenkamp	45	2	Lenin Steenkamp	32	2t	Pat Onstad	6
3	John Menyongar	30	3	John Ball	30		Billy Andracki	6
4	John Ball	27	4	Bill Sedgewick	23	4	Chase Harrison	2
5	Hamed Diallo	19	5	Kirk Wilson	20	5t	Theo Zagar	1
6t	Yari Allnutt	16	6t	Fuseini Dauda	19		Tim Melia	1
	Kirk Wilson	16		Darren Tilley	19		Rett Thompson	1
	Matthew Delicate	16	8	Nate Daligcon	18		Neal Kitson	1
9	Hector Marinaro	14	9t	Dan Stebbins	17			
10	Many tied at	13		Rene Rivas	17			
	GOALKEEPER			GOALKEEPER			GOALS AGAINST	
	SAVES			SHUTOUTS			AVERAGE*	
1	Billy Andracki	61	1	Pat Onstad	2	lt	Rett Thompson	0.00
2	Scott Vallow	52	2	Scott Vallow	1		Neal Kitson	0.00
3	Pat Onstad	34		Billy Andracki	1	3t	Chase Harrison	0.43
4	Rett Thompson	14		Chase Harrison	1		Theo Zagar	0.43
5	Tim Melia	13		Theo Zagar	1	5	Scott Vallow	1.09
6	Chase Harrison	12		Rett Thompson	1	6	Pat Onstad	1.27
7	Neal Kitson	1		Neal Kitson	1	7	Billy Andracki	1.35
			* - Tota	ls based on 90 min	utes j	played		

SINGLE GAME	
Most goals scored:	5, 7/12/06 vs. New Hampshire Phantoms (USL-2)
	4, 9/7/96 vs. Tampa Bay Mutiny (MLS)
	4, 7/16/03 vs. New Hampshire Phantoms (PSL)
	3, 6/22/10 vs. Pittsburgh Riverhounds (USL2)
	3, 6/26/02 vs. Des Moines Menace (PDL)
	3, 9/1/99 vs. Columbus Crew (MLS)
	3, 7/1/98 @Western Mass. Pioneers (D3)
	3, 10/12/96 vs. Colorado Rapids (MLS)
Most goals allowed:	4, 7/10/07 vs New England Revolution (MLS)
Fewest goals allowed:	0, 6/22/10 vs. Pittsburgh Riverhounds (USL2)
2	0, 6/15/10 vs. Dayton Dutch Lions (PDL)
	0, 6/12/07 vs. Long Island Rough Riders (PDL)
	0, 8/2/06 vs. New England Revolution (MLS)
	0, 6/30/04 vs. Chicago Fire Reserves (PDL)
	0, 9/14/99 vs. Colorado Rapids (MLS)
	0, 7/14/99 vs. Chicago Fire (MLS)
Largest margin of victory:	4, 7/12/06 vs. New Hampshire Phantoms (USL-2) (5-1)
Largest margin of defeat:	3, 10/30/96 @ D.C. United (MLS) (3-0)
	3, 7/26/00 @ D.C. United (MLS) (3-0)
Most shots:	40, 6/26/07 vs. Western Mass Pioneers (USL-2)
	29, 7/1/98 @ Western Mass Pioneers (D3)
Most shots allowed:	19, 10/30/96 vs. D.C. United (MLS)
	19, 8/2/06 vs. New England Revolution (MLS)
Most corner kicks:	19, 6/30/99 vs. New York Freedoms (PDSL)
	11, 6/27/07 vs. Western Mass Pioneers (USL-2)
	9, 7/1/98 @ Western Mass Pioneers (D3)
	9, 10/12/96 vs. Colorado Rapids (MLS)
Most corner kicks by opponent:	14, 8/2/06 vs. New England (MLS)
	10, 8/24/05 vs. Chicago Fire (MLS)
	6, 10/30/96 @ D.C. United (MLS)
	6, 7/14/99 vs. Chicago Fire (MLS)
	6, 8/11/99 vs. Dallas Burn (MLS)
Most fouls:	27, 6/27/07 vs. Western Mass (USL-2)
	26, 7/14/99 vs. Chicago Fire (MLS)
Most fouls by opponent:	23, 8/24/05 vs. Chicago Fire (MLS)
<u>INDIVIDUAL</u> Most Points:	4 Dave Miller 0/7/06 res Termes Bar Mutiner (MIS)
Most Points:	4, Doug Miller 9/7/96 vs. Tampa Bay Mutiny (MLS)
	4, Doug Miller 10/12/96 vs. Colorado Rapids (MLS) 4, Jimmy Glenn 7/8/97 vs. Mid-Michigan Bucks (PDSL)
	4, Tyler Rosenlund 6/22/10 vs. Pittsburgh Riverhounds (USL 2)
Most goals:	2, Doug Miller 9/7/96 vs. Tampa Bay Mutiny (MLS)
Most goals.	2, Doug Miller 10/12/96 vs. Colorado Rapids (MLS)
	2, Jong Miller 10/12/98 vs. Colorado Rapids (Mills) 2, Jimmy Glenn 7/8/97 vs. Mid-Michigan Bucks (PDSL)
	2, Tyler Rosenlund 6/22/10 vs. Pittsburgh Riverhounds (USL2)
Most assists:	2, Hector Marinaro 10/12/96 vs. Colorado Rapids (MLS)
	2, Nikola Vignjevic 7/8/97 vs. Mid-Michigan (PDSL)
	2, Temoc Suarez 7/16/03 vs. New Hampshire (PSL)
Most shots:	9, Hamed Diallo 6/27/07 vs. W. Mass Pioneers (USL-2)
111031 3HV13.	8, Aaran Lines 6/27/07 vs. Western Mass Pioneers (USL-2)
	8, Doug Miller 7/1/98 vs. Western Mass Pioneers (D3)
Most goalkeeper saves:	14, Rett Thompson 10/12/96 vs. Colorado Rapids (MLS)
most Angreeher saves.	

# ROCHESTER RHINOS MISCELLANEOUS



# ROCHESTER RAGING RHINOS Award Winners

#### <u>TEAM AWARDS</u>

<u>Most Valuable Player</u> 1996 – Rene Rivas 1997 - Doug Miller 1998 – Craig Demmin 1999 – Craig Demmin 2000 – Craig Demmin 2001 – Lenin Steenkamp 2002 - Pat Onstad 2003 - Doug Miller 2004 - Craig Demmin 2005 – Kirk Wilson 2006 - Scott Vallow 2007 – Hamed Diallo 2008 – Johnny Menyongar 2009 – Johnny Menyongar 2010 – Aaron Pitchkolan

#### <u>Rookie of the Year</u>

2005 – Scott Palguta 2006 – Kenney Bertz 2007 – Kevin Burns 2008 – Danny Earls 2009 – Nano Short 2010 – Tyler Bellamy

#### Offensive Player of the Year 2010 – Issac Kissi

#### LEAGUE AWARDS

- 1996 Top Goal Scorer Doug Miller
- 1997 Most Valuable Player Doug Miller
- 1997 Top Goal Scorer Doug Miller
- 1997 Top Point Getter Doug Miller
- 1998 Coach of the Year Pat Ercoli
- 1998 Goalkeeper of the Year Pat Onstad
- 1998 Defender of the Year Scott Schweitzer
- 1999 Defender of the Year Scott Schweitzer
- 2000 Goalkeeper of the Year Scott Vallow
- 2001 Executive of the Year Chris Economides 2005 – Franchise of the Year
- 2005 Franchise of the Year
- 2010 Coach of the Year Bob Lilley

#### ALL LEAGUE TEAM

#### <u>First Team</u>

- 1996 Doug Miller, Rene Rivas
- 1997 Doug Miller
- 1998 Yari Allnutt, Craig Demmin, Pat Onstad, Scott Schweitzer, Darren Tilley
- 1999 Mauro Biello, Craig Demmin, Scott Schweitzer
- 2000 Yari Allnutt, Craig Demmin,
- Scott Schweitzer, Scott Vallow
- 2001 Stoian Mladenov, Scott Schweitzer
- 2002 Lenin Steenkamp
- 2003 Doug Miller
- 2005 Kirk Wilson
- 2010 Aaron Pitchkolan, Troy Roberts

#### **Community Service**

	1999 – Jimmy Glenn
2	2000 – Bill Sedgewick
2	2001 – Billy Andracki
	Bill Sedgewick
	Carlos Zavala
2	2002 – Pat Onstad
	Mali Walton
2	2003 – Ryan DiNunzio
	Scott Schweitzer
2	2004 – Bill Sedegwick
2	2005 – Bill Sedgewick
2	2006 – Jason Perry
2	2007 – Jason Perry
2	2008 – Tiger Fitzpatrick
2	2009 – Tiger Fitzpatrick
2	2010 – Alfonso Motagalvan

#### **Coaches Performance Award**

2008 – Scott Palguta 2009 – John Ball 2010 – Anthony Hamilton

#### Leadership & Dedication

1996 - Lenin Steenkamp 1997 - Tommy Tanner 1998 - Tommy Tanner 1999 - Tommy Tanner 2000 - Tommy Tanner 2001 - Lenin Steenkamp 2002 - Carlos Zavala 2003 - Craig Demmin 2004 - Craig Demmin 2005 - Scott Schweitzer 2006 - Scott Vallow 2007 - John Ball 2008 - Scott Vallow 2009 - Brent Sancho

### **Comeback Player Award**

2006 – Chris Aloisi 2006 – Scott Vallow

**Defensive Player of the Year** 

2010 – Troy Roberts 2010 – Frankie Sanfilippo

#### **USL HALL OF FAME**

- 2002 Pat Ercoli 2005 – Steve Donner, Frank DuRoss, Chris Economides 2008 – Pat Onstad 2009 – Scott Schweitzer
- 2010 Doug Miller

#### Second Team

- 1999 Pat Onstad
- 2000 Lenin Steenkamp, Martin Nash
- 2001 Lenin Steenkamp
- 2002 Craig Demmin
- 2003 Scott Schweitzer
- 2006 Scott Vallow
- 2008 Scott Palguta, Johnny Menyongar

# **ROCHESTER RAGING RHINOS AWARD WINNERS**

### **TENTH ANNIVERSARY ELITE ELEVEN TEAM (2005)**

- GK Pat Onstad (1998-99, 2001-02)
- D Craig Demmin (1998-2000, 2002-05)
- D Scott Schweitzer (1998 2003, 2005)
- D Bill Sedgewick (1999 2005)
- D Mali Walton (1997 2002)
- D-Rene Rivas (1996-97, 2005)
- M Yari Allnutt (1998 2000, 2004)
- M Stoian Mladenov (2001-03, 2005)
- M Kirk Wilson (2001-05)
- M Lenin Steenkamp (1996 2005)
- M Tommy Tanner (1996 2002)
- F Doug Miller (1996-99, 2003-05)
- F Darren Tilley (1998-2000)

#### 2009 First Division Team of the Week

#### **2009 First Division Player of the Week** Week 6: Scott Vallow

Week 22: Errol McFarlane Week 23: Johnny Menyongar

Week 2: Johnny Menyongar, Scott Vallow Week 4: Kenney Bertz, Tai Atieno Week 5: Brent Sancho, Tiger Fitzpatrick Week 6: Scott Vallow, Johnny Menyongar Week 9: Brent Sancho Week 11: John Ball, Kwame Sarkodie Week 12; Mike Amberlsey Week 13: Johnny Menyongar, John Ball, Warren Ukah Week 14: Kenney Bertz Week 15: John Ball, Johnny Menyongar Week 16: Tiger Fitzpatrick Week 18: Kenney Bertz Week 20: Nano Short Week 22: Errol McFarlane Week 23: Johnny Menyongar

Week 24: Kenney Bertz

#### 2008 First Division Team of the Week

Week 2: Johnny Menyongar, Scott Vallow Week 4: Kenney Bertz, Tai Atieno Week 5: Brent Sancho, Tiger Fitzpatrick Week 6: Johnny Menyongar Week 9: Brent Sancho Week 11: John Ball, Kwame Sarkodie Week 12; Mike Amberlsey Week 13: Johnny Menyongar, John Ball, Warren Ukah Week 14: Kenney Bertz Week 15: John Ball, Johnny Menyongar Week 16: Tiger Fitzpatrick Week 18: Kenney Bertz Week 20: Nano Short Week 24: Kenney Bertz

### 2008 First Division Team of the Week

Week 4 - Scott Vallow Week 5 – Scott Palguta Week 6 - Luke Kreamalmeyer, Mauricio Salles Week 7 - Johnny Menyongar Week 8 – Tiger Fitzpatrick Week 9 - Ze Roberto Week 10 – Tiger Fitzpatrick Week 12 - Johnny Menyongar, Ross Smith Week 13 - Danny Earls Week 14 - Danny Earls, Luke Kreamalmeyer, Scott Vallow Week 15 - Luke Kreamalmeyer Week 16 - Andrew Gregor Week 17 – Alfonso Loera Week 18 - Luke Kreamalmeyer Week 19 – Tiger Fitzpatrick Week 20 - Matthew Delicâte Week 22 – Ross Smith

#### **2008 First Division Player of the Week**

Week 6: Scott Vallow Week 22: Errol McFarlane Week 23: Johnny menyongar

#### **2008 First Division Player of the Week**

- Week 7 Matthew Delicate Week 9 - Mauricio Salles
- Week 12 Mauricio Salles Week 14 - Johnny Menyongar
- Week 15 Danny Earls

# **ROCHESTER RAGING RHINOS AWARD WINNERS**

### 2007 First Division Team of the Week

Week 1 - Kenney Bertz, Scott Vallow

- Week 3 Scott Palguta
- Week 4 Scott Palguta
- Week 6 Matthew Delicâte, Johnny Menyongar
- Week 7 Chase Harrison
- Week 8 Aaran Lines, Matthew Delicâte
- Week 9 Matthew Delicâte, Tenywa Bonseu,
- Aaran Lines
- Week 15 Hamed Diallo
- Week 17 Scott Vallow, John Ball
- Week 18 Johnny Menyongar
- Week 21 Rey Martinez

#### 2006 First Division Team of the Week

- Week 3 John Ball, Scott Vallow, Tenywa Bonseu
- Week 4 Frankie Sanfilippo
- Week 5 Matthew Delicate, Greg Howes,
- Kenney Bertz
- Week 6 Scott Vallow, Scott Palguta
- Week 7 Johnny Menyongar
- Week 8 Scott Palguta
- Week 10 Scott Palguta
- Week 12 Jonny Steele
- Week 13 Connally Edozien, Aaran Lines
- Week 15 Kenney Bertz
- Week 16 Scott Vallow, Greg Howes
- Week 17 Nate Craft
- Week 18 Scott Palguta
- Week 20 Scott Vallow, John Ball, Kenney Bertz
- Week 21 Scott Vallow, Rey Martinez

#### 2005 First Division Team of the Week

- Week 2 Lenin Steenkamp
- Week 3 Rey Martinez, Scott Palguta
- Week 4 Pato Aquilera
- Week 5 Shaun Tsakiris
- Week 6 Bill Sedgewick
- Week 7 Kirk Wilson, Frankie Sanfilippo, John Ball
- Week 8 Frankie Sanfilippo
- Week 9 Frankie Sanfilippo, Pato Aguilera,
- Jason Perry
- Week 10 Scott Schweitzer Week 11 - Jonathan Bolanos
- Week 12 Scott Vallow, Kirk Wilson
- Week 13 Rey Martinez
- Week 14 Scott Schweitzer, Kirk Wilson
- Week 15 Frankie Sanfilippo
- Week 16 Rey Martinez
- Week 17 Edivaldo DaSilva, Kirk Wilson
- Week 18 Greg Howes
- Week 20 Tenywa Bonsu, Kirk Wilson
- Week 21 Stoian Mladenov, Edivaldo DaSilva

### 2004 A-League Team of the Week

- Week 3 Chris Carrieri, John Wilson Week 4 - Ryan Trout, David Wright Week 5 – John Wilson Week 6 - Corey Woolfolk Week 9 - Kirk Wilson, Craig Demmin
- Week 11 Kirk Wilson, John Wilson
- Week 13 Pato Aguilera

#### **2005 First Division Player of the Week**

Week 7 – Kirk Wilson Week 17 - Edivaldo DaSilva Week 18 - Greg Howes

### 2007 First Division Player of the Week

### 2006 First Division Player of the Week Week 3 – John Ball

Week 5 - Matthew Delicâte

Week 6 - Matthew Delicâte Week 9 - Matthew Delicâte

# ROCHESTER RAGING RHINOS Award Winners

### 2003 A-League Team of the Week

Week 4 – Doug Miller Week 6 – Lenin Steenkamp Week 7 – Lenin Steenkamp Week 8 – Craig Demmin Week 9 – Ian Fuller, Kirk Wilson Week 12 – Fred Commodore, Kirk Wilson Week 13 – Doug Miller Week 14 – Bill Sedgewick Week 15 – Kirk Wilson Week 18 – Ian Fuller Week 19 – David Hayes

#### 2002 A-League Team of the Week

Week 3 – Mali Walton, Bill Sedgewick Week 6 – Pat Onstad, Kirk Wilson Week 8 – Pat Onstad, Greg Simmonds Week 9 – Lenin Steenkamp Week 11 – Stoian Mladenov Week 12 – Pat Onstad, Lenin Steenkamp Week 13 – Temoc Suarez Week 16 – Kalin Bankov, Pat Onstad, Lenin Steenkamp Week 18 – Lenin Steenkamp,

Week 18 – Lenin Steenkamp, Hamisi Amani-Dove Week 19 – Greg Simmonds

#### 2001 A-League Team of the Week

Week 6 – Tommy Tanner Week 7 – Martin Nash, Jamel Mitchell Week 8 – Nate Daligcon, Scott Vallow Week 10 – Scott Schweitzer Week 11 – John Wolyniec Week 13 – Nate Daligcon Week 15 – Lenin Steenkamp Week 16 – Stoian Mladenov Week 17 – Stoian Mladenov Week 18 – Stoian Mladenov Week 19 – Stoian Mladenov Week 21 – Carlos Zavala Week 23 – Scott Schweitzer

### 2000 A-League Team of the Week

Week 6 – Martin Nash Week 10 – John Ball Week 11 – John Ball, Onandi Lowe Week 12 – Yari Allnutt Week 15 – Jimmy Glenn Week 17 – Scott Vallow Week 22 – Yari Allnutt

### <u>1999 A-League Team of the Week</u>

Week 7 – Yari Allnutt Week 11 – Mauro Biello Week 14 – Nate Daligcon Week 16 – Pat Onstad Week 17 – Yari Allnutt Week 18 – Mauro Biello Week 19 – Mike Kirmse Week 20 – Scott Schweitzer Week 23 – Scott Schweitzer, Carlos Zavala Week 24 – Doug Miller, Darren Tilley

### 2003 A-League Player of the Week

Week 9 – Ian Fuller

2002 A-League Player of the Week

Week 9 – Lenin Steenkamp

### 2001 A-League Player of the Week

Week 13 – Nate Daligcon Week 17 – Stoian Mladenov

### 2000 A-League Player of the Week

Week 15 – Jimmy Glenn

### 1999 A-League Player of the Week

Week 7 – Yari Allnutt Week 19 – Mike Kirmse

# ROCHESTER RAGING RHINOS Award Winners

### 1998 A-League Team of the Week

Week 7 – Scott Schweitzer, Darren Tilley Week 8 – Doug Miller, Pat Onstad, Craig Demmin Week 11 – Craig Demmin Week 13 – Craig Demmin Week 15 – Darren Tilley Week 17 – Jimmy Glenn Week 18 – Tim Hardy Week 20 – Yari Allnutt Week 21 – Darren Tilley, Pat Onstad Week 25 – Darren Tilley

### 1997 A-League Team of the Week Week 8 – Doug Miller

Week 8 – Doug Miller Week 9 – Jimmy Glenn, Doug Miller Week 11 – Doug Miller Week 25 – Doug Miller

### 1996 A-League Team of the Week

Week 10 – Doug Miller Week 16 – Henry Gutierrez Week 19 – Hector Marinaro

#### 1998 A-League Player of the Week Week 15 – Darren Tilley Week 17 – Jimmy Glenn

1997 A-League Player of the Week

Week 11 - Doug Miller

### 1996 A-League Player of the Week

Week 10 – Doug Miller Week 16 – Henry Gutierrez Week 19 – Hector Marinaro

# ROCHESTER RAGING RHINOS ALL-TIME NUMBERS

### 0 Rett Thompson

- 1 Billy Andracki, Soren Johnson, Dusty Hudock, Nuno Santos, Tim Melia, Neal Kitson
- 2 Mauro DaSilva, Andrew Restrepo, Ryan DiNunzio, Rene Rivas, Ricky Lewis, Nate Craft, Kwame Sarkodie, Tyler Bellamy
- 3 Tim Ashe, Nate Houser, Scott Schweitzer, Craig Demmin, Chris Aloisi, Leigh Sembaluk, Tim Velten, Adam West
- 4 Leon Minott, Fuseini Dauda, Scott Schweitzer, Patrick Barry, Kenney Bertz, Luke Kreamalmeyer, Aaron Pitchkolan
- 5 Yurij Smotrich, Gustavo Villagra, Mali Walton, Pat Mulcahy, Carlos Parra, Carl Fletcher, Yuri Lavrynenko, Kevin Taylor, J.P. Reyes, Brent Sancho, Alfonso Motagalvan
- 6 Rene Rivas, Mali Walton, Carlos Mendes, Jonathan Bolanos, Stephen Shirley-Black, Tiger Fitzpatrick, Rich Costanzo
- 7 Henri Gutierrez, Zoran Karic, Justin Stoddard, Nate Daligcon, Temoc Suarez, Alex Blake, Roland "Pato" Aguilera, Matthew Delicâte, Steve Guppy, Andrew Lorei, Anthony Hamilton
- 8 Tommy Tanner, Fred Commodore, Shaun Tsakiris, Connolly Edozian , Kevin Novak, Mauricio Salles, Steve Kindel, Jamie Franks
- 9 Danny Kelly, Darci Monteiro, Mike Britton, John Smith, Rob Smith, Paul Young, Onandi Lowe, Jamel Mitchell, Bill Sedgewick, Greg Simmonds, Viktor Paco, Yari Allnutt, Anthony Rougier, Greg Howes, Jamie Holmes, Matthew Delicâte, Darren Spicer
- 10 Yogi McKay, Yari Allnutt, Stoian Mladenov, Ryan Trout, Johnny Menyongar, Carlos Aguilar
- 11 Kofi Debrah, Nikola Vignjevic, Jamel Mitchell, Bill Sedgewick, Hamed Diallo, Daniel Antunez, Ryan Heins
- 12 Gustavo Romanello, Paul Young, Mike Kirmse, David Hayes, Corey Woolfolk, Jason Perry, Atiba Charles, Andrew Gregor, Troy Roberts
- 13 Bojan Vuckovic, Yogi McKay, John Ball, Nasho Kirov, Jamal Ballantyne, Noah Delgado, Tyler Rosenlund
- 14 Tom Wurdak, Marco Rizi, Gustavo Villagra, Yurij Smotrich, Ernest Inneh, Mickey Trotman
- 15 Howard Allen, Pat Ercoli, Ezikeil Alamo, Martin Nash, Gabriel Valencia, Chris Carrieri, Frankie Sanfilippo, Ryan Wileman, Ze Roberto
- 16 Chris Kennel, Steve Butcher, Kalin Bankov, Shaun Tsakiris, Ian Pilarski, Edivaldo DaSilva, P.J. Scheufele, Nigel Marples, Danny Earls, Kenold Versailles
- 17 Fuseini Dauda, Dan Annan, Hamisi Amani-Dove, David Wright, Mauro Carabajal, Chad Severs, Scott Palguta, Chris Nurse, Nano Short
- 18 Carl Hopfinger, Jimmy Glenn, John Wolyniec, Aleksey Korol, Nate Kaczanowski, Jefferson Dargout, Billy Andracki, Patrick Barry, Aaran Lines, Ross Smith, Isaac Kissi
- 19 Dimitar Stojanov, Doug Miller
- 20 Ken Tometsko, Nate Daligcon, Mauro Biello, Eduardo Sebrango, Jimmy Tanner, Mauricio Rocha, Aduato Neto, Scott Palguta, Chad Severs, Warren Ukah , T.J. Gore
- 21 Hector Marinaro, Joe Mercik, Kirk Wilson, Mike Ambersley, Evan Milward, Max Ferdinand
- 22 Darrell Stuart, Mike Domm, Gabriel Gervais, Dan Stebbins, Jamel Mitchell, Theo Zagar, Johnny Steele, Kevin Burns, Ryan Heins, Andrew Lorei, Darren Kenton
- 23 Lenin Steenkamp, Charles Gbeke, Alfonso Loera, Errol McFarlane, Andrew Hoxie
- 24 Kirk Dietrich, Ian Fuller, Scott Vallow
- 25 Scott Miller, Pat Onstad, Dan Stebbins, Soren Johnson, John Wilson, Pat Hannigan, Hector Zapata, Ryan Heins, Amaury Nunes, Tino Nunez
- 26 Novica Marojevic, Darren Tilley, Mario Cristofori, Carlos Semedo, Nate Craft
- 27 Kevin Koetters, Tim Hardy, Tenywa Bonseu, Nano Short, Ian Bennett
- 28 Dan Hetrick, Josh Bolton, Jonathan Greenfield
- 29 Josh Freeman, Mike Tranchilla, Danny Kramer, Tai Atieno
- 30 Neathan Gibson, Mychal Turpin, Mike Ambersley, Chase Harrison, Ty Harden
- 31 Neil Dombrowski
- 32 Chase Harrison
- 33 Mike Tranchilla
- 35 Rey Martinez, Alen Marcina
- 40 Jamel Mitchell
- 44 Kenney Bertz
- 58 Carlos Zavala

### Notes: (Entering 2011)

- 4 Different numbers worn by Jamel Mitchell (9,11,22,40)
- 204 Players that have dressed for the Raging Rhinos
- 14, 19 Only retired numbers in franchise history (Mickey Trotman, Doug Miller)
- 17 The number of players that have worn number nine as a Rhino.
- 25 Number of players who have worn more than one number for Rochester

# ROCHESTER RAGING RHINOS FRANCHISE ATTENDANCE HIGHS

<u>Rank</u>	<u>Date</u>	Outcome/Opponent	<u>Attendance</u>
	9/25/04	U.S. Women's National Team vs. Iceland 1	14,870
1	9/21/96	*Lost to Montreal, 3-0	14,809
2	7/12/96	&Defeated Montreal, 3-2	14,717
3	6/23/04	#Lost to D.C. United, 3-1	14,426
4	9/30/00	%Defeated Minnesota, 3-1	14,276
5	10/17/98	%Defeated Minnesota, 3-1	13,772
6	6/3/06	^Drew with Virginia Beach, 2-2	13,768
7	7/15/98	#Lost to MetroStars (MLS), 3-2 SO	13,732
8	8/4/00	**Defeated Montreal, 2-1	13,597
9	8/29/97	Defeated Long Island, 4-0	13,510
10	7/30/99	Defeated Atlanta, 2-0	13,439
11	7/25/98	Defeated Montreal, 6-0	13,427
12	8/1/98	Defeated Long Island, 4-0	13,313
13	5/6/00	Lost to Toronto, 2-1	13,284
14	8/1/99	Lost to Boston, 2-0	13,183
15	8/3/96	Defeated Seattle, 2-1	13,142
	9/18/98	Nike U.S. Women's Cup '98	13,125
16	9/3/99	Lost to Long Island, 1-0	13,051
17	5/16/98	Defeated Connecticut, 2-0	13,043
18	5/1/99	Lost to Minnesota, 1-0	12,870
19	7/28/00	Defeated Toronto, 1-0	12,862
20	7/12/97	Lost to Richmond, 1-0	12,857

*A-League Playoffs **1,000,000th Fan %A-League Championship Match #MLS Friendly &First Match at Frontier Field

^First Match at PAETEC Park

# ROCHESTER RAGING RHINOS LEAGUE/MEDIA INFORMATION

1997	Round	Number	Position	College
Rob Elliott	Т	20	М	Cornell University
Brian Kelly	1	1	F	Duke University
Alan Branigan	2	25	D	Rutgers University
1998	Round	Number	Position	College
Josh Freeman	T-1	21	GK	Syracuse University
Andy Kwon	2	46	M/F	Duke University
Mike Petke	3	63	D	S. Connecticut State
1999	Round	Number	Position	College
Dema Kovalenko	Т	22	М	Indiana University
Orest Gretchka	1	9	F	Hartwick College
Yuri Sagatov	2	30	GK	University of Virginia
2000	Round	Number	Position	College
Gabriel Gervais	Т	-	F	Syracuse University
2001	Round	Number	Position	College
Mario Cristofori	Т	14	M/F	Syracuse University
2002	Round	Number	Position	College
Shalrie Joseph	T-1	16	D	St. Johns University
Alejandro Moreno	2	28	F	UNC-Greensboro
Jamal Ballantyne	2	34	F	St. Lawrence University
John Andrade	3	58	М	Syracuse University
2003	Round	Number	Position	College
Alex Blake	1	16	F	Williams College
Damani Ralph	2	35	F	UCONN
2004	Round	Number	Position	College
Perek Belleh	1	10	F	U of Rhode Island
Matthew Delicâte	2	26	F	Virginia Commonwealth
2005	Round	Number	Position	College
Gaston Cignetti	1	9	M	Fresno Pacific University
Scott Palguta	2	18	D	Cornell University
2006	Round	Number	Position	College
Danny Kramer	1	5	М	Duke University
Jason Sousa	1	11	М	SUNY Plattsburgh
Ezra Prendergast	2	23	D	Syracuse University
2007	Round	Number	Position	College
Ryan Wileman	1	12	М	Saint Louis University
P.J. Scheufele	2	25	М	Dartmouth College

**T-Territorial Pick** 

# ROCHESTER RAGING RHINOS LEAGUE/MEDIA INFORMATION



# **2011 MEDIA INFORMATION**

### Eric Trendel

Director of Media Relations Sahlen's Stadium (585) 454-5425

Information Requests:	Requests for information should be directed to the Rhinos Communications Department: Rochester Raging Rhinos Soccer Club, 460 Oak Street, Rochester, NY 14608. The phone number is (585) 454- 5425. Fax transmissions can be sent to (585) 454-7000.
Media Credentials:	Season passes are available only to those media members who cover the team on a regular basis. Those who need media credentials for an individual game should contact the Rhinos Communications Office at (585) 454-5425 by 5:00 p.m. the day before a game. Requests for individual game seating should be provided on your media outlet's letterhead (via fax). Press box seats are filled on a space-available basis. Media credentials will be available two hours before game time.
	All media credentials are property of the Rochester Raging Rhinos. The credentials are issued to an organization for the sole purpose of providing stadium access to an accredited individual who has a legitimate working function in connection with a Rhinos' game. The Rhinos reserve the right to confiscate media credentials at any time. <i>Any member of the media who use their passes to bring family will have their credentials revoked. Credentials are for working purposes only</i> .
Media Entrance:	The Media Entrance at Sahlen's Stadium is the Suite Entrance (Gate D). Only media members, suite-holders, game-day staff, and players will be allowed in that entrance. All tickets must be left at the ticket office.
Media Parking:	There are a limited number of parking spots available in the Sahlen's Stadium parking lot and season passes are available only to those media members who cover the team on a regular basis. Those who need parking passes on a game-to-game basis should contact the Rhinos Communications Office by 5:00 p.m. the day before a game.
TV Live Shots:	All requests for pregame television live shots should be coordinated through the Rhinos Communications Office. All requests for live shots should be made by 12:00 noon the day of the game in order to make the necessary player arrangements for the interview.
Press Box:	To reach the Sahlen's Stadium press box, enter through the Suite Entrance and take the elevator to the second floor (suite level). Only media members, off-field officials, and game-day staff will have access to the press box. Abuse of Rhinos credentials to gain press box access for individuals other than the working media will not be tolerated and will lead to the forfeiture of credentials. A hot meal will be served before each game in the press box to members of the media covering the game.
	An unofficial score sheet will be available in the press box at halftime and the official game score sheet will be available immediately following the game in both the press box and the dressing room area. Game and league notes are prepared for each game and can be obtained in the press box.
	There are a limited number of phone lines and electrical outlets in the press box. Please contact the Rhinos Communications Office to make special arrangements for phone lines if necessary.

# **2011 MEDIA INFORMATION**

Television Cameras:	A television camera platform is located on the suite level at midfield on the same sideline as the benches, behind the field signs. <i>Absolutely no cameras are allowed on the bench-side of the field during the game.</i>
Dressing Rooms:	Only credentialed media members will be allowed into the dressing rooms. <b>The room will be open up to two hours prior to kickoff and ten minutes after the game ends.</b> Your cooperation is appreciated in maintaining a working atmosphere in the dressing rooms. No still photography will be allowed.
Training Sessions:	The Rhinos will practice regularly at Sahlen's Stadium. Practice sessions typically run 90 minutes. Practice times can and frequently do vary. Members of the media who intend to cover practice sessions on a regular basis should call the Rhinos Communications Office to get the latest information. <i>Media members are encouraged to interview players and coaches at the end of a practice session.</i>
Radio	The Rochester Rhinos games – including all 24 regular season USL matches, playoff matches, exhibition "friendlies" and U.S. Open Cup matches – will be broadcast live on USL Live with play-by-play broadcaster Joe Giuliano and color commentator Mike Kirmse
Television	Time Warner Sports Channel 26
World Wide Web	Follow the Rhinos on the web at www.rhinossoccer.com. The site will be updated daily with all of the latest news and statistics straight from the Rhinos locker room, front office and the field at Sahlen's Stadium. All of the Rhinos action will be carried live via streaming audio at www.rhinossoccer.tv.